## Louisiana Believes

st.P

# Student Information System (SIS) User Guide

## 2016-17 Version 2.0

Last Revision October 2016

John White State Superintendent of Education



LOUISIANA DEPARTMENT OF EDUCATION

1.877.453.2721

www.louisianabelieves.com

### State Board of Elementary and Secondary Education

**Mr. James D. Garvey, Jr.** President 1<sup>st</sup> BESE District

**Dr. Holly Boffy** Vice-President 7th BESE District

**Ms. Kira Orange Jones** Secretary-Treasurer 2<sup>nd</sup> BESE District

**Ms. Sandy Holloway** 3<sup>rd</sup> BESE District

**Mr. Tony Davis** 4<sup>th</sup> BESE District

**Dr. Gary Jones** 5<sup>th</sup> BESE District

**Ms. Kathy Edmonston** 6<sup>th</sup> BESE District

**Ms. Jada Lewis** 8<sup>th</sup> BESE District

Mr. Thomas Roque Member-at-Large

**Dr. Lurie Thomason** Member-at-Large

Ms. Doris Voitier Member-at-Large

Shan Davis Executive Director

For further information, contact: Sherry Randall Louisiana Department of Education P.O. Box 94064 Baton Rouge, LA 70804-9064 E-mail: <u>sherry.randall@la.gov</u> The mission of the Louisiana Department of Education (LDOE) is to ensure equal access to education and to promote equal excellence throughout the state. The LDOE is committed to providing Equal Employment Opportunities and is committed to ensuring that all of its programs and facilities are accessible to all members of the public. The LDOE does not discriminate on the basis of age, color, disability, national origin, race, religion, sex, or genetic information. Inquiries concerning the LDOE's compliance with Title IX and other civil rights laws may be directed to the Attorney, LDOE, Office of the General Counsel, P.O. Box 94064, Baton Rouge, LA 70804-9064; 877.453.2721 or customerservice@la.gov. Information about the federal civil rights laws that apply to the LDOE and other educational institutions is available on the website for the Office of Civil Rights, USDOE, at http://www.ed.gov/about/offices/list/ocr/.

Web-only document.

#### **Table of Contents**

eSCHOLAR LOUISIANA SECURE ID SYSTEM	
LDOE APPLICATION SYSTEMS LINKS	12
STUDENT INFORMATION SYSTEM (SIS) OVERVIEW	13
SIS LINKS TO OTHER SYSTEMS	14
STUDENT DATA REPORTING	15
Demographic Data	15
Enrollment Data	15
Class Schedule Data	15
Address Data	15
Section 504 Data	16
Program Data	16
Student Perpetrator and Instance Discipline Data	16
Actions and Interventions Discipline Data	16
STUDENT RECORD SET	17
EVENT (DISCIPLINE) DATA REPORTING	17
Event Data	17
Victim Data	18
Non-Student Perpetrator and Instance Data	18
EVENT (DISCIPLINE) RECORD SET	18
DATA COLLECTION PERIODS	19
LDOE SYSTEMS ACCESS AND SECURITY	20
SECURITY COORDINATOR	20
USER ACCESS AND AUTHORIZATION	20
Levels of User Access	20
User IDs and Password Standards	21
Resetting a Password Using the Password Reset System (PRS)	21
MINIMUM COMPUTER SYSTEM REQUIREMENTS	21
SCREEN DISPLAY PROBLEMS	21
Internet Explorer (IE) Options	22
Internet Explorer (IE) Compatibility View	22
LDOE Login Screen	23

LDOE INSIGHT Portal Login	23
LDOE LEADS Login	
STUDENT INFORMATION SYSTEM (SIS) FEATURES	27
STUDENT: VIEW - Viewing Student Data	28
STUDENT: UPDATE:	30
Adding A Student	30
Updating An Existing Student	
Retiring A Student's SECURE ID (Student ID)	
Reassigning A Student's SECURE ID (STUDENT ID)	39
STUDENT: UPLOAD – Uploading Student Data	40
CANCEL UPLOAD: Canceling A Student Upload File	44
REPORT: Requesting Reports of Student Data	45
FILE: Creating Extract Files	46
EVENT: VIEW – Viewing Event Data	47
EVENT: UPDATE	49
Adding Event Data	49
Updating Event Data	51
EVENT: UPLOAD – Uploading Event Data	52
EVENT: DELETE – Deleting Event Data	53
APPENDIX A - FREQUENTLY ASKED QUESTIONS	54
APPENDIX B – RECORD LAYOUTS & DATA ELEMENTS	60
STUDENT RECORD LAYOUTS (010, 040, 110, 120, 050, 130, 091, 092)	60
RECORD LAYOUT: Demographic Record (010)	60
RECORD LAYOUT: Enrollment Record (040)	61
RECORD LAYOUT: Class Schedule Record (110)	63
RECORD LAYOUT: Address Record (120)	63
RECORD LAYOUT: Program Record (050)	64
RECORD LAYOUT: Section 504 Record (130)	64
RECORD LAYOUT: Student Perpetrator and Instance Record (091)	66
RECORD LAYOUT: Actions and Interventions Record (092)	67
EVENT (DISCIPLINE) RECORD LAYOUTS (007, 093, 094)	69
RECORD LAYOUT: Event Record (007)	69
RECORD LAYOUT: Victim Record (093)	69

RECORD LAYOUT: Non-Student Perpetrator and Instance Record (094)	70
DATA ELEMENT: Absences	72
DATA ELEMENT: Action/Intervention Code	
DATA ELEMENT: Administrator Type Code	74
DATA ELEMENT: Administrator's First Name	75
DATA ELEMENT: Administrator's Last Name	75
DATA ELEMENT: Age at Incident Date	76
DATA ELEMENT: Alternate Site Code	76
DATA ELEMENT: Anonymous ID (Victim)	77
DATA ELEMENT: Arrest Resulted Flag	78
DATA ELEMENT: Awaiting Foster Care Placement Flag	78
DATA ELEMENT: Bullying Code	79
DATA ELEMENT: Calendar Code	79
DATA ELEMENT: Class Code	80
DATA ELEMENT: Corporal Punishment Directly Authorized by Uninvolved Third Party Flag	80
DATA ELEMENT: Counseling Flag (Victim)	81
DATA ELEMENT: Country of Birth Code	81
DATA ELEMENT: Day of Birth	82
DATA ELEMENT: Dropout Reason Code	83
DATA ELEMENT: Disability-Related Flag	84
DATA ELEMENT: Discipline Administered Date	84
DATA ELEMENT: Discipline Return Date	85
DATA ELEMENT: Discipline Start Date	86
DATA ELEMENT: Electronic Aggression Flag	87
DATA ELEMENT: Emotional Aggression Flag	87
DATA ELEMENT: English Proficiency Code	88
DATA ELEMENT: Entry Date	89
DATA ELEMENT: Entry Reason Code	90
DATA ELEMENT: Ethnicity/Race Flags	91
DATA ELEMENT: Ethnicity/Race Flags (Victim)	92
DATA ELEMENT: Event Date	92
DATA ELEMENT: Exit Date	93
DATA ELEMENT: Exit Reason Code	94

DATA ELEMENT: Event ID	96
DATA ELEMENT: Firearms and Explosives Weapons Code	
DATA ELEMENT: First Entry Date (into the United States)	98
DATA ELEMENT: Free or Reduced Price Lunch/Breakfast Eligibility	99
DATA ELEMENT: Gender (Victim)	100
DATA ELEMENT: Grade Level at Incident Date	100
DATA ELEMENT: Grade Placement	101
DATA ELEMENT: Homeless Indicator	102
DATA ELEMENT: Homeless Reason Code	103
DATA ELEMENT: Home Base Site Code	104
DATA ELEMENT: IAP Review Date	105
DATA ELEMENT: Injury Code	106
DATA ELEMENT: Language Code	107
DATA ELEMENT: Last 504 Evaluation Date	108
DATA ELEMENT: LEP Funding Source Code (Limited English Proficient)	109
DATA ELEMENT: Local Educational Agency (LEA) / Sponsor Code	110
DATA ELEMENT: Local Identification Number	111
DATA ELEMENT: Location Code	112
DATA ELEMENT: Manifestation Hearing Date	113
DATA ELEMENT: Medical Treatment Flag (Perpetrator)	113
DATA ELEMENT: Medical Treatment Flag (Victim)	114
DATA ELEMENT: Military Reside Flag	114
DATA ELEMENT: Minutes Removed	115
DATA ELEMENT: Non-District Funding Site Flag	
DATA ELEMENT: Option Code	117
DATA ELEMENT: Other Support Flag	118
DATA ELEMENT: Other Weapons Code	118
DATA ELEMENT: Parent Contacted Flag (Perpetrator)	119
DATA ELEMENT: Parent Contacted Flag (Victim)	119
DATA ELEMENT: Partial First Name	120
DATA ELEMENT: Partial Last Name	120
DATA ELEMENT: Perpetrator ID	121
DATA ELEMENT: Perpetrator Type Code	122

DATA ELEMENT: Physical Aggression Flag
DATA ELEMENT: Pre-Kindergarten Funding Source Code 124
DATA ELEMENT: Physical Evidence Code
DATA ELEMENT: Primary Reason Code (Event)
DATA ELEMENT: Primary Reason Code (Perpetrator)126
DATA ELEMENT: Prior Education Experience to Kindergarten Code
DATA ELEMENT: Program Code
DATA ELEMENT: Program Start Date
DATA ELEMENT: Record Type Code
DATA ELEMENT: Reported to Law Enforcement Flag
DATA ELEMENT: Residing Parish Code
DATA ELEMENT: School/ Site Code
DATA ELEMENT: Section 504 Accommodations Flags for Classroom and Statewide Assessments 133
DATA ELEMENT: Section 504 Disability Category Code
DATA ELEMENT: Section 504 Services Exit Date
DATA ELEMENT: Section 504 Services Exit Reason Code
DATA ELEMENT: Secure ID (State ID or Student ID)
DATA ELEMENT: Secure ID Reassignment
DATA ELEMENT: Serious Injury Resulted Flag
DATA ELEMENT: Services Provided Flag
DATA ELEMENT: Session Year
DATA ELEMENT: Sex Code
DATA ELEMENT: Site Code (Event)
DATA ELEMENT: Site Code (Perpetrator)
DATA ELEMENT: Site Code (Victim)
DATA ELEMENT: State
DATA ELEMENT: System Indicator
DATA ELEMENT: Time Code
DATA ELEMENT: Truancy Flag
DATA ELEMENT: Unaccompanied Youth Flag
DATA ELEMENT: Verbal Aggression Flag
DATA ELEMENT: Victim Type Code
DATA ELEMENT: Witness Count

DATA ELEMENT: Zip Code (Physical)	147
APPENDIX C – SIS Extract Files and Reports	
SIS Extract Files	150
SISF01 Student File	150
SISF04 Enrollment Derivation Extract	151
SISF05 LRS Class Data Extract File	151
SISF06 LRS Student Data Extract File	152
SISF07 Extract Files (Rosters)	153
SISF10 Event Records (2012 and later)	154
DCF01 Direct Certification Match File (distributed via eScholar FTP site)	155
Food and Nutrition Extract Files and Reports	156
SISR07 Free/Reduced Lunch Enrollment Count	156
SISR13 Free/Reduced Lunch Count Report	156
SISR43 Not Flagged as Free File (distributed via Data Management FTP site)	157
SISR43 HOMELESS Not Flagged as Free Student Roster	157
SISR44 HOMELESS Not Flagged as Free LEA Summary Count	157
MFP and Enrollment Reports	158
SISR01 Membership Count Report	158
SISR03 Membership Roster Report	158
SISR04 Enrollment Count Report	159
SISR06 Enrollment Roster Report	159
SISR09 Multiple Enrollment Report	160
SISR11 At Risk Count Report	
SISR19 Option Code Roster Report	162
SISR26 Enrollment Data Verification Site Level Report	163
SISR27 Enrollment Data Verification and LEA Level Report	163
SISR36 LEP Roster Report	
SISR46 Grade Level Does Not Match SPED Indicator Roster	
SISR47 Grade Level Does Not Match SPED Indicator & LEA Summary	
SISR56 Grade Level Does Not Match SPED Indicator Roster and	165
SISR57 Grade Level Does Not Match SPED Indicator LEA Summary	165
Discipline and Truancy Reports	166
SISR31 Discipline Data Verification Site Level Report	166

SISR32 Discipline Data Verification LEA Level Reports	
SISR39 Truancy Count Roster	
SISR40 Truancy Summary Count	167
Class Schedule Reports	168
SISR20 LEADS Class Detail Report	
SISR21 LEADS Class Summary Report	
SISR41 Students Without Class Schedule Roster	169
SISR52 Data Integrity by Site	
SISR53 Data Integrity by Class	170
Graduate Reports	170
SISR25 Preliminary Graduate Roster Report	170
Dropout Reports	171
SISR22 Aggregate Dropout Cleanup Roster	171
SISR24 Potential Dropout Roster Report	
Special Reports	172
SISR51 PreK Funding LA4 Roster	172
SISR65 Student Address Roster Report	172
SISR66 MFP School District Summary Count Report	173
SISR70 504 Student Roster	173
SISR71 504 Student Summary Count Report	
SISR72 504 Compliance Report	
SISR73 504 Evaluation Management Roster	175
SISR74 504 Status in Previous Enrollment Roster	175
APPENDIX D – ERROR CODES & MESSAGES	
APPENDIX E – PRIMARY INFRACTION/REASON CODE DEFINITIONS	215
APPENDIX F - DROPOUT DATA	218
Federal Reporting of Dropout Data	218
Examples Of When Students Are Considered Dropouts	219
Dropout Types	220
Dropout Reports	220
Correcting Dropout Data During Annual Data Collection Periods	221
Correcting Dropout Data During Dropout Correction Period	222
Some examples/reasons students are reported as dropouts	222

Exit Reason Codes Which Exclude Students from Dropout Reporting	. 223
Exit Reason Codes Which Temporarily Exclude Students from Dropout Reporting	. 224
APPENDIX G - DATA GLOSSARY	. 225
INDEX	. 226

#### eSCHOLAR LOUISIANA SECURE ID SYSTEM

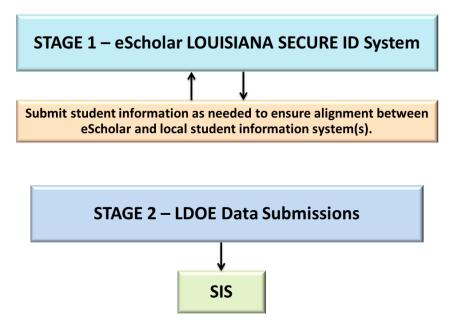
R.S. 17:3914 required the LDOE to create a unique statewide student identifier system by May 1, 2015. Each LEA was required to assign unique student IDs to all student enrolled in public elementary or secondary schools. After August 1, 2015, data sharing between LDOE and LEAs utilize unique student identifiers, knows as a **Secure ID**, in place of social security numbers. LEAs assumed a new area of responsibility of assigning and maintaining Secure IDs.

Beginning with the 2015-16 school year personally identifiable information (PII) can no longer be captured by LDOE systems. Instead, other information is captured and used to identify student demographic information:

- Each student is assigned a Secure ID by the eScholar Louisiana Secure ID system
- The first letter of the student's First name
- The first 3 characters of the student's Last name
- Day of birth
- Zip code and Parish of Residence for districts required to submit an Address record.

There are 2 stages to the data submission process for all LDOE systems which contain student data. The following diagram displays the data submission process for the Student Information System (SIS):

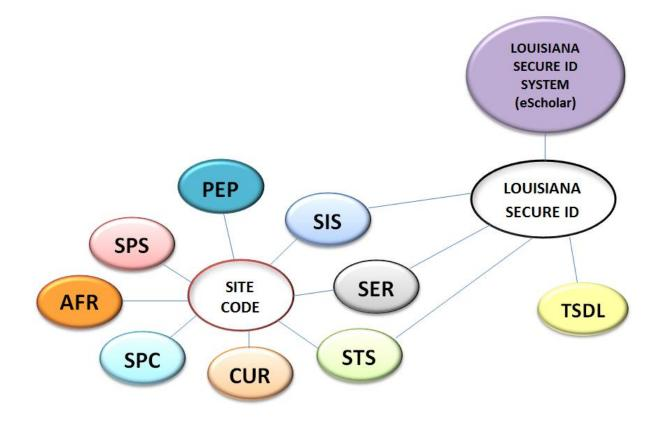
- **Stage 1** Submit student information to the eScholar Louisiana Secure ID System for a Secure ID assignment or update
- **Stage 2** Submit data to the Student Information System (SIS). All non-PII data will be validated against the eScholar Louisiana Secure ID system. Mismatches will result in errors.



#### LDOE APPLICATION SYSTEMS LINKS

All LDOE application systems are linked to the Sponsor Site System (SPS) via the **Site Code.** District and school level data must be defined in SPS before submitting data to LDOE application systems.

All LDOE application systems containing student information are linked to the **eScholar Louisiana Secure ID System**. Student personally identifiable information (PII) must first be submitted to eScholar before student level (non-PII) data can be submitted to other LDOE application systems.



#### STUDENT INFORMATION SYSTEM (SIS) OVERVIEW

The purpose of the Student Information System (SIS) is to house data regarding a student's demographic characteristics, enrollment history, attendance history, disciplinary history, and projected class schedules. During each <u>data collection period</u>, school districts are required to submit records for students enrolled in school.

A new Student Information System (SIS) database is created each year. This database is updated throughout the year during scheduled <u>data collection periods</u>. Each LEA determines the method by which it locally creates and maintains the records containing its student data. In creating extracts of the local data for submission to LDOE, the data must be formatted using specific record layouts and formats.

Each time student data is submitted to SIS, it is validated against certain criteria for accuracy. **Only error-free records will be uploaded to the database.** If there are errors, they can be displayed on the screen or included on error reports that can be generated for display on the screen and/or downloaded for saving to your computer for printing and review. Errors should be examined promptly to ensure the submission was complete and the data was processed successfully. After making corrections, the data must be resubmitted for further processing. This process should be repeated until the submitted data are error free and accurate.

Prior to the closing of the scheduled <u>data collection period</u>, districts should view reports online or request reports for downloading and/or printing to verify their data is accurate and complete. Various local reports as well as numerous other statewide reports can be generated by districts at the end of each <u>data collection period</u>.

A completed *Statement of Affirmation Form* should be submitted at the end of certain data collection periods (Oct. 1 MFP, Feb. 1 MFP, and EOY) for districts to affirm their data has been verified and is correct. This form must be signed by the LEA Superintendent and the District's Data Managers (SIS, PEP, SER, etc.) and returned to the LDOE.

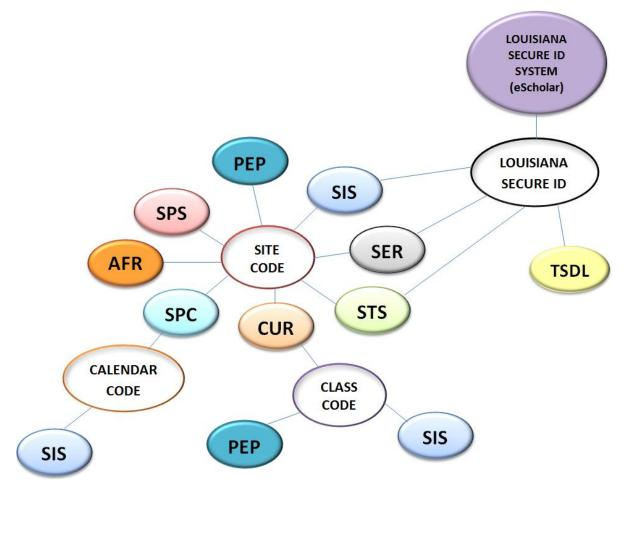
#### SIS LINKS TO OTHER SYSTEMS

The **Student Information System (SIS)** database is linked to the School Calendar System (SPC) via a **Calendar Code.** In SIS, for each student, a **Calendar Code** is used to track attendance and calculate instructional minutes. During all data collection periods, error-free submission of School Calendar (SPC) data <u>must occur before</u> the Student Information System (SIS) student data can be processed.

The **Student Information System (SIS)** database is linked to the Curriculum System (CUR) and Profile of Education Personnel System (PEP) via the *Class Code*.

During **all data collection periods**, error-free submission of School Calendar (SPC) must occur before the Student Information System (SIS) data can be processed.

During **the October 1 Class** data collection period, the SIS database is updated with student class schedule records containing a *Class Code*. Error-free submission of School Calendar (SPC), Curriculum (CUR), and Profile of Educational Personnel (PEP) data must occur before the Student Information System (SIS) data can be processed.



#### STUDENT DATA REPORTING

The reporting of student data includes identifying specific information about all students who are enrolled or expected to be enrolled during a school year.

Student data must be submitted to the Student Information System (SIS) during scheduled <u>data</u> <u>collection periods</u>. Using the Internet, student data can be submitted through batch file uploads or through online screens. Refer to the sections in this guide pertaining to viewing, adding, updating, and uploading student data.

The following types of student data are reported to the Student Information System (SIS).

#### Demographic Data

Demographic data provides certain non-personally identifiable demographic information about the student including student Secure ID, Partial first and last name, day of birth, sex, and race/ethnicity. When uploading demographic data to SIS, records should be formatted using the <u>Demographic Record</u> (type 010) layout. Demographic data can be submitted online via the <u>Profile</u> screen.

#### **Enrollment Data**

Enrollment data provides information about a specific enrollment and/or exit in a particular school district. A record is required each time a student is enrolled and exited and serves to detail a student's enrollment history for the entire school year. When uploading enrollment data to SIS, records should be formatted using the Enrollment Record (type 040) layout. Enrollment data can be submitted online via the Enrollment screen.

#### **Class Schedule Data**

Class Schedule data is required to be submitted during the Oct. 1 CLASS data collection (Processing period 2), for each class a student is enrolled in on October  $1^{st}$ . When uploading class schedule data to SIS, records should be formatted using the <u>Class Schedule Record (type 110)</u> layout. Class Schedule data can be submitted online via the <u>Class Schedule</u> screen.

#### Address Data

Partial Address data is required for each student enrolled in specified districts. When uploading address data to SIS, records should be formatted using the <u>Address Record (type 120)</u> layout. Address data can be submitted online via the <u>Address</u> screen.

Refer to the Address Record (type 120) layout for a list of the districts required to submit Address data.

#### Section 504 Data

Section 504 data is required for each 504 student. When uploading section 504 data to SIS, records should be formatted using the <u>Section 504 Record (type 130)</u> layout. 504 data can be submitted online via the <u>504Student</u> screen.

#### Program Data

Program data is required for each student enrolled in specified <u>programs</u>. When uploading program data to SIS, records should be formatted using the <u>Program Record (type 050)</u> layout. Program data can be submitted online via the <u>**Program**</u> screen.

#### **Student Perpetrator and Instance Discipline Data**

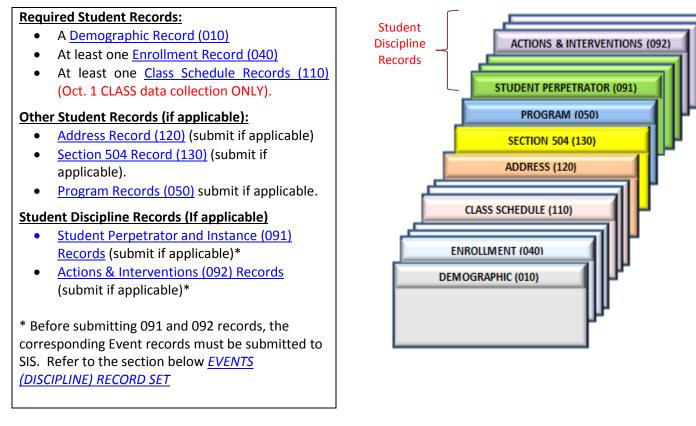
Student Perpetrator and Instance data is student discipline data that contains numerous flags that add additional "shading" to a specific perpetrator's role in a given discipline Event. Perpetrators can be offsite visitors, employees, students from other schools, etc. Because there are individual perpetrators with their own <u>Primary Reason Codes</u>, a link can be made to one or more disciplinary actions to each perpetrator individually based on their precise role in an Event. Students may be assigned more than one specific punishment, such as combining an out-of-school suspension with an alternate site expulsion or combining TOR (Time Out Room) with afterschool detention. When uploading this type of data to SIS, records should be formatted using the <u>Student Perpetrator and Instance Record (type 091)</u> layout. Student discipline data can be submitted online via the <u>Discipline</u> screen.

#### **Actions and Interventions Discipline Data**

Actions and Interventions data is student discipline data that allows for the reporting of disciplinary and non-disciplinary interventions related to specific discipline events. Students that are not disciplined, but merely referred for disciplinary action and subsequently sent back to class, should also be reported; the discipline action code should be reported as "no action." If your district employs corporal punishment as one of your disciplinary tools, there are fields on this record to complete in regards to the discipline. When uploading this type of data to SIS, records should be formatted using the <u>Actions and Interventions Record (type 092)</u> layout. Student discipline data can be submitted online via the <u>Discipline</u> screen.

#### STUDENT RECORD SET

In most cases, LEAs have a local system from which records can be extracted in the correct format for uploading student to the Student Information System (SIS). Student data, including discipline data must be submitted as a complete record set when uploading student data.



#### **EVENT (DISCIPLINE) DATA REPORTING**

The reporting of information related to an individual student's **discipline** "events" during a school year can be uploaded to the Student Information System (SIS) or updated online. Event reporting requires defining the discipline "event" and details about the student involved in the event. Some data is required while other data is as applicable. *Refer to the section* EVENT (DISCIPLINE) RECORD SET.

#### Event Data

An **event** is one or more offenses committed by the same offender, or group of offenders acting in concert at the same "time" and "location" which are represented by <u>Primary Reason Codes</u>. Events that are reported should be both significant to school students or personnel, and of a measurable nature. All events are reported by individual sponsors or LEAs. While Events may actually take place outside of school hours and sites, and while the individuals involved in an event may span site codes, Event data should only contain information relevant to the site reported. However, because we are also interested in overall school climate, and keeping victims' identities anonymous, it's possible that

some events are not directly relatable to a specific student. Within an Event, you can have separate perpetrators and lesser related instances of behavior that need to be addressed. When uploading event data, records should be formatted using the <u>Event Record (type 007)</u> layout. Event data can be submitted online via the <u>Event</u> screen.

#### Victim Data

The data for each victim is an anonymous record that allows the capture information on repeat victims and overall victim stats that can be used to identify victimization patterns without risk of revealing the individual involved. While the information is anonymous at the state submission level, the LEA will need to keep track of this information for addressing the specific victim's needs with medical services, follow-up counseling, etc. Victims can be students and school personnel such as teachers, custodian, or visitors. Victim data is required for certain Primary Reason Codes while it is optional for all others. In general, you would expect to have victim data with the more serious Primary Reason Codes. See Appendix E Primary Infraction/Reason Code Definitions for a list of the Primary Reason Codes requiring victim data. When uploading victim data, records should be formatted using the Victim Record (type 093) layout. Victim data can be submitted online via the <u>Victim</u> screen.

#### Non-Student Perpetrator and Instance Data

Non-Student Perpetrator and Instance data contains numerous flags that add additional information to a specific perpetrator's role in a given Event. Perpetrators can be offsite visitors, employees, students not enrolled in your LEA, etc. Because there are individual perpetrators with their own <u>Primary Reason</u> <u>Codes</u>, a link can be made to one or more disciplinary actions to each perpetrator individually based on their precise role in an Event. Students may be assigned more than one specific punishment, such as combining an out-of-school suspension with an alternate site expulsion or combining TOR (Time Out Room) with afterschool detention. When uploading this type of data, records should be formatted using the <u>Non-Student Perpetrator and Instance Record (type 094)</u> layout. Non-Student Perpetrator and Instance Data can be submitted online via the <u>Non-Student Perpetrator and Instance</u> screen.

#### EVENT (DISCIPLINE) RECORD SET

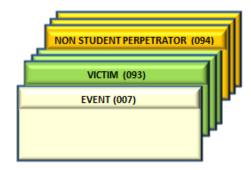
Before submitting student discipline records to the Student Information System (SIS), Event records describing the student's discipline "events" must first be submitted.

#### **Required Event Records:**

• An Event Record (007)

#### Other Event Discipline Records (if applicable):

- <u>Victim Records (093)</u> submit if applicable
- Non-Student Perpetrator and Instance
- Records (094) submit if applicable.



After the Event records have been submitted, the corresponding student discipline records can be submitted, refer to the section above <u>STUDENT RECORD SET</u>.

#### DATA COLLECTION PERIODS

Student data must be submitted during scheduled data collection periods. The Benchmark Calendar, posted on the <u>LDOE INSIGHT Coordinator Portal</u>, provides information to guide LEAs in submitting data for all data collection periods. The following is a general timeline and description of the data collection periods for the Student Information System (SIS).

Jul	Aug	Sep	Oct	Nov	Dec	Jan	Feb	Mar	Apr	Мау	Jun	Jul
Dropout Correction (Prior Year)												
	C	October 1				February	/ 1 MFP					
	October 1 CLASS											
									E	End-Of-Ye	ar	
		out Corre	ction									

**October 1 MFP** (PROCESSING PERIOD 1): For this beginning of school year data collection, student demographic, enrollment (enrollment, exits, no-shows), attendance, discipline and free/reduced lunch data <u>as</u> <u>of October 1</u> are reported. Enrollments and exits through the end of this period are encouraged as this information is used to correctly pre-code and source testing books. Records of disciplinary actions and attendance are also mandatory because this information is used by Special Education (SPED) Directors and helps to identify issues early during the school year. 504 records are required if a student meets 504 eligibility. The enrollment "membership" counts are used for funding calculations. **Reminder**: Prior to submitting SIS student data, error-free submission of Calendar (SPC) data is required.

**October 1 CLASS (**PROCESSING PERIOD 2**):** The same data as reportred for October 1 MFP with the addition of class schedule records. This data is used for graduation cohort calculations which go into the next year's School Performance Score (SPS). **Reminder**: Prior to submitting SIS student data, error-free submission of Calendar (SPC), Curriculum (CUR) and Profile of Educational Personnel (PEP) data is required.

**February 1 MFP (**PROCESSING PERIOD 3**):** Student demographic, enrollment, attendance, discipline and free/reduced lunch data as of Feb 1 are reported. The enrollment "membership" counts are used for funding calculations. **Reminder**: Prior to submitting SIS student data, error-free submission of Calendar (SPC) data is required.

**End-Of-Year** (PROCESSING PERIOD 9): Student demographic, enrollment, attendance, discipline and free/reduced lunch data for any student enrolled at any during the entire school year are reported and become final. The End-of-Year data provide the basis for final Average Daily Attendance (ADA) and Average Daily Membership (ADM); and in conjunction with the School Calendar System database (SPC), the total number of instructional days is calculated. The End-of-Year data collection also includes truancy and homeless information, and preliminary dropout and graduate counts. For the End-of-Year (EOY) data collection, records of enrollments, exits, attendance, and any disciplinary actions for any student enrolled at any time during the entire school year are required and become final. **Reminder**: Prior to submitting SIS student data, error-free submission of Calendar (SPC) data is required.

**Dropout Correction:** (PROCESSING PERIOD 9): During a special online Dropout Correction period, the End-Of-Year collection for the prior year is reopened to correct data for students incorrectly identified as potential dropouts. Dropout corrections can also be made during the school year during any open collection period.

#### LDOE SYSTEMS ACCESS AND SECURITY

Data security standards define specific requirements for managing and controlling access to all LDOE Systems. Security goals require all personnel using the LDOE Systems to have a unique user access code, hereafter referred to as a **User ID**. Each User ID is associated with a security profile that monitors and controls access using automated security software.

#### SECURITY COORDINATOR

Each Local Education Agencies (LEA) and Charter Managing Organizations (CMO) must identify an individual in the organization to function as the **Security Coordinator**. The Security Coordinator is responsible for granting authorized users access to the LDOE Systems and for troubleshooting security issues for the LEA. The Security Coordinator must be made aware of any changes in status for users (i.e., new users and users no longer needing access due to termination or job reassignment). Such updates are critical to the security of the LDOE Systems.

For authorization access and security issues, users should first contact their local Security Coordinator. Security issues that cannot be resolved by the local Security Coordinator should be referred to <u>SecurityDOE@la.gov.</u>

#### USER ACCESS AND AUTHORIZATION

Users requiring access to the LDOE Systems must contact their Security Coordinator. Once their authorization has been verified, the appropriate User ID and security profile will be assigned which will determine what LDOE Application System(s) a user has access to and specifically what functionality. These logon credentials will be communicated to users in confidence.

User IDs are not to be shared among users. Users will be held individually accountable for all system access and any violations recorded under their User ID. If revoked due to sign-on or resource access denials, the User ID may be reactivated and/or resumed only by the Security Coordinator after a review of the circumstances and a discussion with the user. User IDs may be revoked in any of the following circumstances:

- After five unsuccessful sign-on attempts.
- After five resource access denials in one terminal session.
- At the scheduled end of consulting or temporary labor engagements.
- During their investigation of an actual or suspected security violation, if revocation is requested by management.
- On management request and/or direction due to termination

#### Levels of User Access

There are 2 levels of user access to the Student Information System (SIS):

- LEA View Users can View and Extract the data but cannot modify the data
- LEA Update Users can View and Extract the Data, Upload the data, Modify the data online.

#### User IDs and Password Standards

User IDs assigned by the Security Coordinator consists of the letter "E" plus six characters. The first three numbers is the Sponsor Code.

In addition to a User ID, an **initial password** will be assigned. This initial password will be set to expire and to force a new password selection on the user's first sign-on to the system. Users are required to maintain the confidentiality of their passwords and to change their password when they suspect that the privacy of their password may have been compromised.

Each user will be allowed to select their own password based on established password standards. Passwords must be of the following format:

- Minimum length: 8 characters
  - Must contain at least 3 of the 4 complexity categories as follows:
  - Upper case characters (A-Z)
  - Lower case characters (a-z)
  - Numeric digits (0-9)
  - Non-alphanumeric characters (e.g., %, &, \$)
- New passwords cannot be the same as any of the previous 5 passwords

#### Resetting a Password Using the Password Reset System (PRS)

To change an initial password or to reset a forgotten or expired password, LDOE has implemented a self-service password reset system called *PRS*. The PRS URL is <u>https://password.doe.louisiana.gov</u>. The PRS User Guide can be found at <u>https://password.doe.louisiana.gov/PRSHelp.pdf</u>.

#### MINIMUM COMPUTER SYSTEM REQUIREMENTS

The following are the minimum computer system requirements to access the LDOE Systems.

- Hardware: A PC connected to the Internet.
- **Browser:** LDOE Systems are designed for Internet Explorer, Version 9.0 or lower.
- Screen Resolution: The optimum screen setting is 1024 x 768. If a lower resolution, such as 800 x 600 is used (not recommended), it will be necessary to scroll in order to see an entire page. To adjust your resolution, right-click on your desktop, click *Properties*, then *Settings*. Adjust the slider to a screen resolution of 1024 x 678 or higher, and then click OK.
- **Software:** WinZip, PKZip (PKZip is okay but WinZip is preferred); Compression reduces the file size and it will take less time to transfer the file.

#### SCREEN DISPLAY PROBLEMS

Problems with screen display for the LDOE Systems may be due to Security and Privacy settings or the incompatibility of newer Internet Explorer (IE) versions.

#### **Internet Explorer (IE) Options**

If there are problems with the LDOE Systems screen display, it may be due to the browser's pop-up blocker or security and privacy settings. Users should check the following *Internet Explorer* (IE) options:

- Go to Tools >> Internet Options >> Security>> Custom Level. Make sure the "Allow scriptinitiated windows without size or position constraints" option is enabled. Also, make sure the "Display mixed content" option is enabled.
- Go to Tools >> Internet Options >> Privacy >> Pop-Up Blocker Settings. Enter leads.doe.louisiana.gov in the "Address of Web site to allow" field.
- Go to Tools>>Pop Up Blocker Settings>>choose "Turn off Pop-up Blocker."

#### Internet Explorer (IE) Compatibility View

Compatibility View may be a solution for those IE users experiencing problems viewing LDOE web pages. Problems rendering all or parts of a web page can occur when newer browsers try to display sites that are built with older programming components. For **IE versions 8 through 10**, users can enable compatibility view for a website by clicking the "Compatibility View" icon to the right of the address bar.

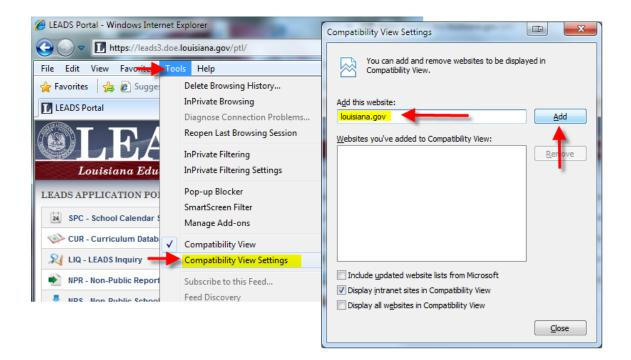


The browser should reload the page and begin displaying the page in compatibility view mode.

For **IE version 11**, Microsoft removed the Compatibility View button from the address bar but there is an alternate method to turn on compatibility for a website. (This process can also be used in IE8 thru IE10).

First, click the "Tools" button on the menu bar, and then select the "Compatibility View Settings" option.

Then, in the text box under "Add this website", enter Louisiana.gov and click the "Add" button. Finally, close the Compatibility View Settings dialog box and close IE 11. Restart IE.



#### LDOE Login Screen

To access the LDOE Systems, users must enter a User ID and Password on the LDOE Login Screen.

Connect to serp.d	oe. louisiana. gov 🛛 🛛 🛛 🔀
	GE
The server serp.doe.l requires a username a	louisiana.gov at serp.doe.louisiana.gov and password.
User name:	🔮 E999000 🛛 👻
Password:	•••••
	Remember my password
	OK Cancel

After access has been granted, users should then log into the LDOE INSIGHT Portal.

#### LDOE INSIGHT Portal Login

The LDOE INSIGHT Portal brings together data submitted by Louisiana School Districts (LEAs) and Charter Management Organization (CMOs), merges it with the data LDOE collects from other sources, and presents it as one unified system for reporting and analysis.

The Security Coordinator can grant authorized users access to the <u>LDOE INSIGHT Coordinator Portal</u> by adding LDS\_LEAS\_DATACOORD role under the Longitudinal Data Systems (LDS) in TAS.

To access the LDOE INSIGHT Portal, users must enter a **User ID** and **Password** on the LDOE INSIGHT Portal *login screen*.



The *Coordinator Portal* screen will be displayed. User Guides, announcements, notifications and other useful information is regularly posted on the Coordinator Portal.



Next, Select the "My Apps" tab.

All LDOE Systems for which a user is authorized to access will be displayed.



To access SIS, select the SIS – Student Information System link.

**444** SIS - Student Information System

#### LDOE LEADS Login

Users also have the ability to access LDOE Application Systems directly through the LEADS Portal at <a href="https://leads3.doe.louisiana.gov/ptl/">https://leads3.doe.louisiana.gov/ptl/</a>.

indows Security		23
The server lead username and	s3.doe.louisiana.gov at leads3.doe.louisiana.gov requi password.	res a
	E999000	
	OK	cel

All LDOE Systems for which a user is authorized to access will be displayed.

<b>Evisiana Educational Accountability Data System</b>					
LEADS APPLICATION PORTAL					
SPC - School Calendar System	A+ SCS - School Choice System				
🧼 CUR - Curriculum Database	🖌 SER - Special Education Reporting				
💫 LIQ - LEADS Inquiry	휽 SPS - Sponsor-Site				
😫 LRS - LEADS Reporting System	SIS - Student Information System				
💄 NPS - Non-Public Schools Data Collection	🔊 STS - Student Transcripts				
PEP - Profile of Educational Personnel	👪 TIA - Title I, Part A - October 1 Data Collection				
1 TBL - Reference Tables	🚎 🛐 TID - Title I, Part D				
A SEE - Scholarships for Educ. Excellence					

#### To access SIS, select the SIS – Student Information System link.

**444** SIS - Student Information System

#### **STUDENT INFORMATION SYSTEM (SIS) FEATURES**

The Student Information System (SIS) homepage is displayed after a <u>successful login</u>. The following sections describe the features of the SIS system and how to navigate the system using the tabs displayed on the homepage:

STUDENT INFORMATION SYSTEM
Student Homeless Report File Event
View Update Upload Cancel Upload

#### • STUDENT tab:

- <u>VIEW</u> Use this feature to view student data.
- <u>UPDATE</u> Use this feature to add or update student data online.
- <u>UPLOAD</u> Use this feature to upload student data batch files.
- <u>CANCEL UPLOAD</u> Use this feature to cancel an upload in progress.
- **<u>REPORT tab</u>** Use this feature to create reports of student data for viewing and printing.
- FILE tab Use this feature to create extract files of student data for viewing and printing.
- EVENT tab:
  - <u>VIEW</u>– Use this feature to view discipline events.
  - <u>UPDATE</u>– Use this feature to add or update discipline events online.
  - <u>UPLOAD</u> Use this feature to upload event data batch files.
  - <u>DELETE</u> Use this feature to delete discipline events online.

#### **STUDENT: VIEW - Viewing Student Data**

To View student data using the Student Information System (SIS), from the SIS homepage:

- A) Select the *Student* tab on the homepage.
- B) Select the View subtab.
- C) The *View Student Information Screen* will be displayed (see Figure 1).

ure 1 – View S	tudent Info	rmation Scre	een
<b>B</b>	STU	JDENT I	INFORMATION SYSTEM
Student H	omeless R	eport File E	Event
View Update	Upload	Cancel Uploa	ad
Beginning Sch	1001 Sessior	Year:	2015 🔻
Processing Pe	eriod:	Oct. 1 MFP	> <b>•</b>
Sponsor:	032 Living	ston Parish	•
Site:	All Sites		•
Grade:			All Grades 🔹
ID or Last Nam	e (optional)	:	
			Go! Clear

- (1) Choose the Beginning School Session Year (e.g., 2015 for the 2015-16 School Year).
- (2) Choose the *Processing Period* (e.g., Oct. 1 MFP).
- (3) Use the drop down box to choose the Site (All Sites or Site Level)
- (4) Choose the Grade (All Grades or Grade)
- (5) Enter the Student ID or Last Name of the student whose information you want to view.
- (6) Click Go!
- (7) The <u>Student Selection Screen</u> will be displayed.
- (8) Click on the **Student ID** to view the student data.

(9) The student's information will be displayed on the <u>Student Profile Screen</u> (see Figure 2).(10) Use the other subtabs (in the yellow section) if you want to view the other types of information:

- (a) Enrollment
- (b) Class Schedule
- (c) Discipline
- (d) Event Desc
- (e) Program
- (f) 504 Student

gure 2 – Student Profile Screen			
STUDENT INFORMATIO	ON SYSTEM		
Student Homeless Report File Event			
View Update Upload Cancel Upload			
Beginning School Session Year: 2015 -	Profile Enrollment	Class Schedule Discipline	Event Disc Program 504 Studen
Processing Period: Oct. 1 MFP •	Beginning Schl Sess Y	r: 2015	
Sponsor: 032 Livingston Parish   Site: All Sites	Processing Period:	Oct. 1 MFP	
Grade: All Sites All Grades	Sponsor:	Livingston Parish	Matching Sponsor:
ID or Last Name (optional):	Student ID Number:		Matching Stud ID Num:
Go1 Clear	Name:	H BAC	
	Birth Date:	2	
ID Name Sponsor	Sex:	F	
1121133177 H BAC 032	Ethnicity/Race:	Non-Hispanic, White	
	Local ID Number:	29102	
	Birth Country:	UNITED STATES OF AMERIC	A
	First Entry Date in US:		
	Last Date Updated:	6/14/2016 1:28:12 PM	

#### STUDENT: UPDATE:

#### **Adding A Student**

To add student data using the Student Information System (SIS), from the SIS homepage:

- A) Select the *Student* tab on the homepage.
- B) Select the *Update* subtab.
   The <u>Student Update Screen</u> will be displayed (see Figure 3).

Figure 3 – SIS Student Update Screen
STUDENT INFORMATION SYSTEM
Student     Homeless     Report     File     Event       View     Update     Upload     Cancel Upload
Beginning School Session Year: 2015 ▼ Processing Period: EOY ▼
Sponsor:     032 Livingston Parish       Student ID Number:
Add New Student Update Existing Student
Go to another student
Enter Student ID Number and click 'Add New Student' or 'Update Existing Student'.

- (1) Choose the Beginning School Session Year (e.g., 2015 for the 2015-16 School Year)
- (2) Choose the *Processing Period* (e.g., EOY)
- (3) Click Add New Student

#### (a) The <u>Student Profile Screen</u> will be displayed (see Figure 4).

• Add the student's <u>Profile (demographic)</u> information.

• (	Click <b>Validate</b> to	validate the	information	and correct	any errors
-----	--------------------------	--------------	-------------	-------------	------------

<b>A</b>			
STUDENT INFORM	ATION SYSTEM		Close
			Te
udent Homeless Report File Event			
w Update Upload Cancel Upload			
ginning School Session Year: 2015	Profile Enrolment	Class Schedule Event Disc Program	n 504Student
ocessing Period: EOY	Beg Schl Sess Yr:	2015	Mode: Add Status: Pending
onsor: 032 Uwingston Parish	Processing Period:	EOY	Status: Pending
udent ID Number: 1415428638	Sponsor:	Uvingston Parish	
	Student ID Number:		
	Name: First		
Add New Student Update Existing Studen	Last		
Go to another student			Local ID Num:
are to announce activation	Birth Date:		
	Sex:	Select one	
	Ethnicity: Hispanic:	O y 🖲 N Race: Am Indian 🖾 Asian 🖾 Black	Pac Islander
	Birth Country:	AD ANDORRA	<ul> <li>Last Update:</li> </ul>
	First US Entry Date:		By:
	Validate	Update Database Dele	te this Student Cancel
	Moany student profile	data if needed. Click "Validate".	

- (b) Click the *Enrollment* subtab:
  - The <u>Student Enrollment Screen</u> will be displayed (see Figure 4a).
  - Add the student's <u>Enrollment</u> information.
  - Click Validate to validate the information and correct any errors
  - If no errors, Click *Update Database* to add the enrollment for the student.

Profile Enrollment Beg Schl Sess Yr:	Class Scher	uule EV	ent Disc	Program	00	4Student	Mode:	Add	
Processing Period:	EOY						Status:	Pendin	g
Sponsor:	Livingston Pari	ish					Enrolime Calendar (		
Student ID Number:						Grade:	Select of	one	
Site:	Select one				-	Hom	e-base Sit	te:	
Entry Date:			En	try Reas	on: Sele	ct one			
Exit Date:			E	xit Reas	on: Not	Applicable			
Dropout Reason:	Not Applicable				¥	Trua	ncy Flag:	Select or	1e
Prior Ed. Exper. Kinder:	Not Applicable	e		•	Pre-K		Not Applica	ible	
Free/Red. Lunch:	Not Applicable			Eng	Funding	g: ficiency:	01 FULLY E	NGLISH PRO	DF
Language:	Select one			-	LEP		Not Applica	ble	
Option Code:	Not Applicable				Fundi	ng:	Absen	ces:	
						Home	less: Not	Applicable	
			Но	meless F	Reason	Code:	Not Applicabl	ie .	
Awaiting Foster Care	Flag: Not Appli	cable	-			rovided		Applicable	
				Unac	ag: compan	ied Yout	h Flag:Not	Applicable	
Validate Upda	ate Database	Remove	this Enrol	ment	Add	a new E	nrollment	Ca	ncel
Please enter Student	Profilo data ho	fore adding	Enrollme	nt data				Prev	Ne

- (c) Click the *Class Schedule* subtab:
  - The <u>Student Class Schedule Screen</u> will be displayed (see Figure 4b).
  - Add the student's **Class schedules** (during the Oct. 1 CLASS data collection **ONLY**).
  - Click Validate to validate the information and correct any errors
  - If no errors, Click *Update Database* to add the class schedule information for the student.

Profile Enroliment	Class Schedule	Event Disc	Program	504Student		
Beg Schl Sess Yr: Processing Period: Sponsor: Student ID Number:	2015¶ Oct·1•LEADS¶ Livingston·Parish¶				Mode: Status: Class:	Add Pending of
Site:			-			
Class Code:			_			
Course:						
Class Beg. and End:						
Please enter Studen	t Profile data before a	dding Class So	hedule data			

- (d) Click the *Event Disc* subtab:
  - The <u>Student Event Discipline Screen</u> will be displayed (see Figure 4c).
  - Before Discipline data can be added, ensure the Discipline Event has been added (See Section Adding Event Data).
  - Add the student's **discipline** information (if applicable).
  - Click Validate to validate the information and correct any errors
  - If no errors, Click *Update Database* to add the event discipline information for the student.

Profile Enrollment	Class Schedule	Event Disc	Program 504Student		
Beg Schl Sess Yr:	2015			Mode:	Add
Processing Period:	EOY			Status:	Pending
Sponsor:	Livingston Parish			Event Discipline:	of
Student ID Number:				Prev	Nex
Site:	Select one		¥		
Event ID:			Perpetrator Type Cd:	Select One	•
Local Id Num:			Primary Reason Cd:	Select One	-
Firearm/Weapons Cd:	Not Applicable	*			
Bullying Cd:	Not Applicable	-	Other Weapons Cd:	Not Applicable	*
Witness Cnt:			Physical Evidence Cd:	Not Applicable	
			Electronic Aggression:	Not Applicable	•
Parent Contacted:	Select one	×	Emotional Aggression:	Not Applicable	
Serious Injury:	Select one	¥	Verbal Aggression:	Not Applicable	
Medical Treatment:	Select one	*	Physical Aggression:	Not Applicable	-
Reported to Law Enforcement:	Select one	*	Arrested:	Select one	-

- (e) Click the *Program* subtab:
  - Add the student's <u>Program</u> information (if applicable).
  - The <u>Student Program Screen</u> will be displayed (see Figure 4d).
  - Click Validate to validate the information and correct any errors
  - If no errors, Click *Update Database* to add program information for the student.

Profile Enr	rollment	Class Schedule	Event Disc	Program	504Student		
Beg Schl Ses	ss Yr:	2015				Mode:	Add
Processing P	Period:	EOY				Status:	Pending
sponsor:		Livingston Paris	h			Program:	of
Student ID N	umber:						
Site:		Select one			Y		
Program:		Select one			¥		
Program Star	rt Dt:						
Validate	Upd	ate Database	Remove this	Program	Add a new Pr	ogram	Cancel
Validate	Upda	ate Database	Remove this	Program	Add a new Pr	ogram	Cancel
		ate Database			Add a new Pr	ogram	
					Add a new Pr		
					Add a new Pr		
					Add a new Pr		
					Add a new Pr		
					Add a new Pr		

- (f) Click the **504Student** subtab:
  - The <u>Student 504 Screen</u> will be displayed (see Figure 4e).
  - Add the student's 504 information (if applicable).
  - Click Validate to validate the information and correct any errors
  - If no errors, Click *Update Database* to add the 504 information for the student.

Beg Schl Sess Yr: 2015 Mode: Add   Processing Period: EOY Status: Pending   Sponsor: Livingston Parish Image: Constant of the state s	rofile Enrollment (	Class Schedule	Event Disc	Program 504Student		
Processing Period:       EOY         Sponsor:       Livingston Parish         Student ID Number:       Image: Sold Services Exit Date         AP Review Date:       504 Services Exit Date         Last 504 Evaluation Date:       504 Services Exit Reason Not Applicable         Disability Code #1:       Select one         Disability Code #2:       Select one         Disability Code #3:       Select one         Disability Code #4:       Select one         Validate       Update Database         Validate       Update Database	leg Schl Sess Yr:	2015				
Student ID Number:       504 Services Exit         AP Review Date:       504 Services Exit         Last 504 Evaluation Date:       504 Services Exit Reason         Disability Code #1:       Select one         Disability Code #1:       Select one         Disability Code #2:       Select one         Disability Code #3:       Select one         Disability Code #3:       Select one         Disability Code #4:       Select one         Validate       Update Database	rocessing Period:	EOY			Status.	Pending
AP Review Date: 504 Services Exit   Last 504 Evaluation Date: 504 Services Exit Reason   Disability Code #1: Select one   Disability Code #1: Select one   Disability Code #2: Select one   Disability Code #3: Select one   Disability Code #3: Select one   Disability Code #4: Select one     Validate Update Database   Cancel	ponsor:	Livingston Pa	arish			
Date         Last 504 Evaluation Date:         Disability Code #1:         Select one         Disability Code #1:         Select one         Disability Code #2:         Select one         Visability Code #3:         Select one         Disability Code #4:         Select one         Validate         Update Database         Cancel	tudent ID Number:					
Disability Code #1: Select one Disability Code #5: Select one Disability Code #2: Select one Disability Code #6: Select one Disability Code #3: Select one Disability Code #7: Select one Disability Code #4: Select one Voliability Code #4: Select one Concel	AP Review Date:					
Disability Code #2: Select one   Disability Code #3: Select one   Disability Code #3: Select one   Disability Code #4: Select one     Validate Update Database     Cancel	ast 504 Evaluation Date:		_	504 Services Exit Reas	son Not Applicat	ble
Disability Code #3: Select one Disability Code #7: Select one  Disability Code #4: Select one Validate Update Database Cancel	isability Code #1:	Select one	•	Disability Code #5:	Select one	Ŧ
Disability Code #4: Select one  Validate Update Database Cancel	isability Code #2:	Select one	*	Disability Code #6:	Select one	Ŧ
Validate Update Database Cancel	isability Code #3:	Select one	•	Disability Code #7:	Select one	-
	isability Code #4:	Select one	•			
		ofile data before a			Cancel	

## **Updating An Existing Student**

To update student data online using the Student Information System (SIS), from the SIS homepage

- A) Choose the Beginning School Session Year (e.g., 2015 for the 2015-16 school year).
- B) Choose the Processing Period (e.g., Oct. 1 MFP).
- C) Select the *Student* tab on the homepage.
- D) Select the *Update* subtab.
- E) The <u>Student Update Screen</u> will be displayed (See Figure 3).
  - (1) Enter the *Student ID Number* of the student whose information you want to update.
  - (2) Click *Update Existing Student*. If student information cannot be updated, you will receive the message *Updates are not allowed at this time*.
  - (3) When selected, data on the following screens can be updated:
    - (a) Click the *Profile* subtab to display the student's information (see *Figure 4*).
      - Update the student's Profile (demographic) information
      - Click *Validate* to validate the information and correct any errors
    - (b) Click the *Enrollment* subtab to display the student's information (see *Figure 4a*).
      - Update the student's <u>Enrollment</u> information.
      - Click Validate to validate the information and correct any errors
      - If no errors, Click *Update Database* to update the information.
    - (c) Click the *Class Schedule* subtab to display the student's information (see *Figure 4b*):
      - Update the student's <u>Class schedules</u> (if applicable, during the **Oct. 1 CLASS** data collection period).
      - Click Validate to validate the information and correct any errors
      - If no errors, Click *Update Database* to update the information.
    - (d) Click the *Event* subtab to display the student's information (see *Figure 4c*):
      - Update the student's Event (Discipline) information (if applicable).
      - Click *Validate* to validate the information and correct any errors
      - If no errors, Click *Update Database* to update the information.
    - (e) Click the *Program* subtab to display the student's information (*see Figure 4d*):
      - Update the student's <u>Program</u> information (if applicable).
      - Click Validate to validate the information and correct any errors
      - If no errors, Click *Update Database* to update the information.
    - (f) Click the **504Student** subtab to display the student's information (see *Figure 4e*):
      - Update the student's 504 information (if applicable).
      - Click Validate to validate the information and correct any errors
      - If no errors, Click *Update Database* to update the information.

# **Retiring A Student's SECURE ID (Student ID)**

If a student has more than 1 Secure ID, one of the IDs should be retired. Follow these verification steps below:

- Verify the Secure ID in the eScholar system.
  - o If the Secure ID is retired, determine the Active Secure ID
    - If the **Retired ID** is being used in your local system
      - replace the **Retired ID** with the Active Secure ID and resend this student's data to eScholar so the history can be updated.
      - In SIS, reassign the **Retired ID** to the Active Secure ID.
    - If the Retired ID is not being used in your local system, No further action is needed.
  - If the Secure ID is not retired, retire the Secure ID:
    - Complete the Retire ID form (located on the LDOE INSIGHT Coordinator Portal in the shared documents folder)
    - Update the student's record in your local system to use the Active Secure ID
    - Update the student's information in SIS
      - If the update is required for an <u>open</u> collection period, you can delete the student's records with the **retired Secure ID** and replace with the student's records using the Active Secure ID.
      - If the update is required for a <u>closed</u> collection period, you can use the <u>SECURE ID REASSIGNMENT</u> feature to replace the retired Secure ID with the Active Secure ID.

Once a Secure ID has been Retired in eScholar, the following steps are necessary to ensure the data will be reported correctly for the student in all LDOE application systems.

- The retired Secure ID must be changed to the Active Secure ID in your local system
- The Active Secure ID and other information for the student must be submitted to eScholar
- The LDOE application systems must be updated to the use the student's Active Secure ID.

System	Action to be taken
SIS	The retired Secure ID must be reassigned to the Active Secure ID
SER	<ul> <li>If the Active Secure ID is in SER, the information for the student will be updated when the above steps have been completed</li> <li>If the retired Secure ID is in SER, SER_LASID_Writer should update the Active ID</li> </ul>
STS	<b>Delete</b> the student's <u>old</u> STS record which has the Retired ID and upload a new STS record for the student with the <b>Active</b> Secure ID
TSDL	TSDL must be updated to use the Active Secure ID

# Reassigning A Student's SECURE ID (STUDENT ID)

To link Secure IDs for students within the same LEA the State ID Reassignment function can be used. Using this function you can specify that an incorrect and/or retired Secure ID is to be replaced by the Active Secure ID for the same student. You can link multiple incorrect and/or retired Secure ID records (1 at a time), to the Active Secure ID:

- A) Select the *Student* tab on the homepage.
- B) Select the *Update* subtab.
- C) Choose the Beginning School Session Year (e.g., 2015 for the 2015-16 school year).
- D) Choose the Processing Period (e.g., Oct. 1 MFP).
- E) In the *Student ID Number* field, (Enter the Incorrect and/or retired Secure ID).
- F) Select Update Existing Student
- G) The Student Profile Screen will be displayed.
  - (1) Enter: the Active Secure ID (in the REASSIGN Box),
  - (2) Click Validate to validate the information and correct any errors
  - (3) If no, errors, Click Update Database to update the information

## STUDENT: UPLOAD – Uploading Student Data

To upload student information online using the Student Information System (SIS), from the <u>SIS</u> <u>homepage</u>:

- A) Select the *Student* tab on the homepage.
- B) Select the *Upload* tab.
- C) The <u>Student Upload Screen</u> will be displayed (see Figure 5).
  - (1) Choose the Beginning School Session Year (e.g., 2015 for the 2015-16 school year)
  - (2) Choose the Processing Period (e.g., Oct 1 MFP).
  - (3) Select Validate Only?
    - *If Yes* is selected, the record will be checked for validity but not added to the database. This can save processing time.
    - If *No* is selected, records will be added to the database, unless the records already exist.
  - (4) Click *Browse* to locate the calendar file on your computer.
  - (5) Once the file name is displayed in the *File to Upload* field, click **Upload My File Now**. The *SIS Upload Screen* will be displayed (*see Figure 5*).

	load Screen	ORMA	TION S	YSTEM				с
Student Homeless iew Update Upload	Report File Event	]						
		032 L	ivingston l	Parish				
	Beginning School S	ession Yea	201	5	•			
	Processing Period:		Oct	. 1 MFP		•		
	Delete all existing s	tudents?	No	o 🔍 Yes				
	Validate only?		No	o 🔍 Yes				
	Class Schedules on	ly?	• No	o 🔍 Yes				
	File to upload:						[	Browse
	Jpload My File Now		View Uploa	ad Status	)	View Error	S	View Input Data
Refresh				J	History			
Load Begin	User ID	File Size	Records	Records Matching Database	Records Affected By Errors	Records Loaded	Status	Upload End
6/14/2016 1:28:10 PM	apptst02	228	2	0	0	2	Complete	6/14/2016 1:28:12 P

Once the file is uploaded, a message will be displayed to indicate the file has been received.

Your data has been received and is being processed. Click the 'View Upload Status' button to monitor progress. Click the 'View Errors' button to view your error report.

(6) To track the file upload status, on the *SIS Upload Screen* (*see Figure 5*) under the column heading *Load Begin*,.click on the date and time of the upload file. Under the column heading *Status* a progression of the file upload; *Validating; Loading;* and finally *Complete* will be displayed. You can click *Refresh* to see the status of the file while it is uploading. You can also Click *View Upload Status* to get additional information about the upload (*see Figure 6*).

		Close
User:		
Beginning Schl Sess Yr:	2015	
Processing Period:	Oct. 1 MFP	
Sponsor:	Livingston Parish	
Begin Date/Time	6/14/2016 1:28 PM	
End Date/Time:	6/14/2016 1:28 PM	
File Size (Bytes):	228	
Total Records:	2	
Records Copied To Holding:	2	
Records Compared To Database:	2	
Records Matching Database:	0	
Records Validated:	2	
Records Affected By Errors:	0	
Total Errors Found:	0	
Records Loaded to Database:	2	

User: The user id that submitted the SIS file

Beginning Schl Sess Yr: Year for which the data was submitted

Processing Period Cd: Processing Period for which the data was submitted

Sponsor: Submitting Sponsor

Begin Date/Time: Date and time data was submitted

End Date/Time: Date and time submission completed or aborted

File Size (bytes): Total size of file submitted

Total Records: Total number of records submitted

Records Copied to Holding: Total number of records copied for validation

**Records Matching Database:** Records submitted that match records already on the database **Records Validated:** Number of records that passed edits (validated)

*Records in Error:* Number of records containing 1 or more errors

**Total Errors Found:** Total number of errors found (a record may contain multiple errors) **Records Loaded to Database:** Number of records added to database. Match records are not added to database

*Records Deleted from Database*: Number of records deleted from database *Status*: final status of submission

(D) Once the upload is **Complete**, if there are errors listed on the *SIS Upload Screen* under the column heading *Records Affected By Errors*, click on the date and time of the upload file and then click *View Errors* to view any errors (*see Figure 7*). If the error count reaches a certain threshold, processing will be terminated in order to save processing time.

	SI 200	UDENT INFO	ORMA	TION S	YSTEM			_	4	Close
Beginning School Session Year:       2015         Processing Period:       Oct. 1 MFP         Delete all existing students?       No 0 Yes         Validate only?       No 0 Yes         Flie to upload:       Drowee         Upload My File Now       View Upload Status       View Errors       View Input Data         Refresh       National My File Now       View Upload Status       View Errors       View Input Data         Refresh       National       Matching       Matching       Matching       Matching         Virtigatis 128:10 PM       apptisto2       228       2       0       2       Cancel the Support Parational Status       View Input Data         Virtigatis 128:10 PM       apptisto2       228       2       0       2       Cancel the Support Parational Status       View Input Data         Virtigatis 128:10 PM       apptisto2       7450006       66249       0       2290       Cancelied       98/2016 222.25 PM         Virtigatis 128:10 PM       apptisto2       755       7       0       77.00 16 10.15 15 AM       57/2016 10.04 34 AM         Virtigatis 128:14 PM       apptisto2       755 7       0       7       0       Complete       57/2016 10.04 34 AM         Virtigatis 10:04:51 128:14 PM		Service Sectors and Advancement Advancements and								
Processing Period:       Oct. 1 MFP         Deleta all existing students?       No         Yes       Validate only?         Validate only?       No         Yes       Class Schedules only?         Flie to upload:       Drowee         Upload My File Now       View Upload Status       View Errors         View Input Data       Request to cancel this upload has been issued         Refresh       History         Virtues 1128       Records       Status         Virtues 1128       View Errors       View Input Data         Refresh       History       View Input Status       View Errors         Virtues 1128       View Input Status       View Errors       View Input Data         Refresh       History       View Errors       View Input Data         Virtues 1128       Records       Records       Status       Upload End			ivingston	Parish						
Processing Period:       Delete all existing students?       In No         Delete all existing students?       In No       Yes         Validate only?       In O       Yes         Class Schedules only?       In O       Yes         Ele to upload:       Image: Schedules only?       Image: Schedules only?         Upload My File Now       View Upload Status       View Errors       View Input Data         Request to cancel this upload has been issued.         Refresh       History         View Input Data         Records       Status       Upload End         Order of Processing Version Processing       View Input Data         Records       Status       Upload End         Order of Processing Version Processing       Complete       Graded         View Input Data         Records       Status       Upload End         View Input D       Records       Status       Upload End         View Input D       Records       Status       Upload End         View Input D <td< th=""><th colspan="4">Beginning School Session Year:</th><th>15</th><th>•</th><th></th><th></th><th></th><th></th></td<>	Beginning School Session Year:				15	•				
Validate only?       No       Yes         Class Schedules only?       No       Yes         File to upload:       Proves         Upload My File Now       View Upload Status       View Errors       View Input Data         Request to cancel this upload has been issued.         Refresh         Mistory         Load Begin       User ID       File Size       Records       Marching       Marching </th <th></th> <th>Processing Period:</th> <th></th> <th>Oct</th> <th>t. 1 MFP</th> <th colspan="4">•</th> <th></th>		Processing Period:		Oct	t. 1 MFP	•				
Class Schedules only?       No       Yes         File to upload:       Browse.         Upload My File Now       View Upload Status       View Errors       View Input Data         Regress to cancel this upload has been issued.         Refresh       History         Load Begin       User ID       File Size       Records       Records does been issued.         Viruation 12:23:14 PM       applistic       22       0       0       2       Canceled       Browse         Viruation 13:23:14 PM       applistic       58229       0       2       Canceled       Browse       Browse       56/7/2016 10:15:15:AN         Viruation 13:23:14 PM       applistic       5829       0       2       Canceled       Browse       56/7/2016 10:15:15:AN         Viruation 13:23:14 PM       applistic       239       Abnormal termination       67/7/2016 10:15:15:AN         Viruation 10:23:23 PM       applistic       75       7       0       7       0       Complete       57/2016 10:06:30 AM         Viruation 2:32:34 PM       applistic       75       7       0       7       0       Complete       57/2016 10:06:30 AM         Viruation 2:32:34 PM       applistic       75:30:8       0       7630:8 <th></th> <th>Delete all existing stu</th> <th>udents?</th> <th>@ N</th> <th>lo 🔘 Yes</th> <th></th> <th></th> <th></th> <th></th> <th></th>		Delete all existing stu	udents?	@ N	lo 🔘 Yes					
Class Schedules only?       No       Yes         File to upload:       Browse.         Upload My File Now       View Upload Status       View Errors       View Input Data         Regress to cancel this upload has been issued.         Refresh       History         Load Begin       User ID       File Size       Records       Records does been issued.         Viruation 12:23:14 PM       applistic       22       0       0       2       Canceled       Browse         Viruation 13:23:14 PM       applistic       58229       0       2       Canceled       Browse       Browse       56/7/2016 10:15:15:AN         Viruation 13:23:14 PM       applistic       5829       0       2       Canceled       Browse       56/7/2016 10:15:15:AN         Viruation 13:23:14 PM       applistic       239       Abnormal termination       67/7/2016 10:15:15:AN         Viruation 10:23:23 PM       applistic       75       7       0       7       0       Complete       57/2016 10:06:30 AM         Viruation 2:32:34 PM       applistic       75       7       0       7       0       Complete       57/2016 10:06:30 AM         Viruation 2:32:34 PM       applistic       75:30:8       0       7630:8 <th></th> <th colspan="3">Validate only?</th> <th>lo 🔍 Yes</th> <th></th> <th></th> <th></th> <th></th> <th></th>		Validate only?			lo 🔍 Yes					
File to upload:       Browse         Upload My File Now       View Upload Status       View Errors       View Input Data         Request to cancel this upload has been issued.         Refresh       History         Load Begin       User ID       File Size       Records       Records       Status       Upload End       Bit 2016 128:12 PM         \$14/2016 128:10 PM       apptst02       228       2       0       2       Complete       \$14/2016 128:12 PM         \$14/2016 128:10 PM       apptst02       288       0       0       2       Complete       \$14/2016 128:12 PM         \$14/2016 128:11 72 AM       apptst02       296       0       2       Complete       \$14/2016 128:12 PM         \$14/2016 12:11 74 AM       apptst02       796       7       0       7       0       Complete       \$67/2016 10:06:59 AM         \$17/2016 10:06:57 AM       apptst02       795       7       0       7       0       Complete       \$67/2016 10:06:59 AM         \$12/4/2015 10:06:57 AM       apptst02       795       7       0       75308       Complete       \$67/2016 10:06:59 AM         \$290#5000       \$65/1923       75308       0       75308       Complete										
Upload My File Now         View Upload Status         View Errors         View Input Data           Request to cancel this upload has been issued.         Request to cancel this upload has been issued.           Refresh         History           Load Begin         User ID         File Size         Records         Records         Status         Upload End           \$14/2016 1:28:10 PM         apptst02         228         2         0         2         Complete         6/14/2016 1:28:12 PM           \$14/2016 1:28:10 PM         apptst02         228         2         0         2         Complete         6/14/2016 1:22:23 PM           \$14/2016 1:28:10 PM         apptst02         2785         7         0         7         0         Complete         6/14/2016 1:22:33 PM           \$17/2016 10:06:57 AM         apptst02         795         7         0         7         0         Complete         6/7/2016 10:06:59 AM           \$12/4/2015 1:22:14 PM         e032002         5861923         76308         0         76308         Complete         6/7/2016 10:04:34 AM           \$2/2/2/015 1:22:14 PM         e032002         5861923         76308         0         76308         Complete         12/4/2015 2:11:56 PM           \$2/2/2/2/15 1:0:06:57 AM         E					io o res					
Request to cancel this upload has been issued           Refresh           History           Coad Begin         User ID         File Size         Records         Records         Status         Upload End           Graded         Status         Upload End           Graded         Status         Upload End           Graded         Status         Upload End           Graded         Complete         Grit/2016 10:2:17.84           Grit/2016 10:12:17 AM         apptistic2         29         Abnormal termination         Grit/2016 10:0:6:39 AM           Grit/2016 10:0:6:37 AM         apptistic2         795         7         O         Complete         Grit/2016 10:0:6:59 AM           Grit/2016 10:0:6:37 AM         apptistic2         795         7         O         Complete         Grit/2016 10:0:6:59 AM           Sponsor:         Livingston Parish         Refresh           Lo<		ne to upload.							Bro	wse
Request to cancel this upload has been issued           Refresh           History           Coad Begin         User ID         File Size         Records         Records         Status         Upload End           Graded         Status         Upload End           Graded         Status         Upload End           Graded         Status         Upload End           Graded         Complete         Grit/2016 10:2:17.84           Grit/2016 10:12:17 AM         apptistic2         29         Abnormal termination         Grit/2016 10:0:6:39 AM           Grit/2016 10:0:6:37 AM         apptistic2         795         7         O         Complete         Grit/2016 10:0:6:59 AM           Grit/2016 10:0:6:37 AM         apptistic2         795         7         O         Complete         Grit/2016 10:0:6:59 AM           Sponsor:         Livingston Parish         Refresh           Lo<		and Martin Maria	1	Marcallala	ed Chabus		Marine Free		<b>_</b>	Mary Tarant Data
Refresh         History           0od Begin         User ID         File Size         Records         Matching Matching Database         Records         Status         Upload End           6/14/2016 1:28:10 PM         applst02         228         2         0         2         Complete         6/14/2016 1:28:12 PM           6/7/2016 10:12:17 AM         applst02         288         0         1229         Abnormal termination         6/7/2016 10:23:22:39 M           6/7/2016 10:06:57 AM         applst02         795         7         0         7         0         Complete         6/7/2016 10:06:59 AM           6/7/2016 10:06:57 AM         applst02         795         7         0         7         0         Complete         6/7/2016 10:04:34 AM           12/4/2015 10:04:39 AM         applst02         785 07         0         7         0         Complete         6/7/2016 10:04:34 AM           12/4/2015 10:04:34 AM         applst02         785 07         0         7         0         Complete         6/7/2016 10:04:34 AM           12/4/2015 10:04:34 AM         applst02         76308         0         76308         Complete         12/4/2015 2:11:56 PM           Sponsor:         Livingston Parish         Load Begin:         6/7/2016 10:0	Up	oad my rile Now								view input Data
Sponsor:         Livingston Parish         Records         Records         Records         Status         Upload End           Sponsor:         Livingston Parish         Records         Status         Upload End         Status         Upload End           Sponsor:         Livingston Parish         Records         Status         Upload End         Status         Upload End           Sponsor:         Livingston Parish         Records         Status         Upload End         Status         Status         Upload End         Status         Stat				Reque	ist to cancel th	is upload has	been issu	ed.		
Load Begin         User ID         File Size         Records         Matching Database         Records Errors         Records Loaded         Status         Upload End           6/14/2016 1:28:10 PM         apptst02         228         0         0         2         Complete         6/14/2016 1:28:12 PM           6/14/2016 1:28:14 PM         apptst02         6531805         56929         0         2         Cancelled         8/8/2016 3:22:23 PM           6/7/2016 10:02:17 AM         apptst02         7459085         56229         0         1229         Abnormal termination         6/7/2016 10:15:15 AM           6/7/2016 10:02:57 AM         apptst02         795         7         0         7         0         Complete         6/7/2016 10:06:59 AM           6/7/2016 10:04:28 AM         apptst02         795         7         0         7         0         Complete         6/7/2016 10:04:34 AM           12/4/2015 1:24:14 PM         e032002         5861923         76308         0         0         76308         Complete         12/4/2015 2:11:56 PM           Sponsor:         Livingston Parish         Refresh         Load Begin:         6/7/2016 10:06:57 AM         Refresh           Load Begin:         6/7/2016 10:06:57 AM         Site Code         Student										
Load Begin         User ID         File Size         Records         Matching Database         Records Errors         Status         Upload End           6/14/2016 1:28:10 PM         apptst02         228         2         0         0         2         Complete         6/14/2016 1:28:12 PM           6/14/2016 1:28:11 PM         apptst02         c531805         56929         0         2         Cancelled         8/8/2016 3:22:32 PM           6/7/2016 10:21:17 AM         apptst02         745908         66249         0         1229         Abnormal termination         6/7/2016 10:06:59 AM           6/7/2016 10:04:21 AM         apptst02         795         7         0         7         0         Complete         6/7/2016 10:06:59 AM           6/7/2016 10:04:24 AM         apptst02         795         7         0         7         0         Complete         6/7/2016 10:06:59 AM           12/4/2015 1:24:14 PM         e032002         5861923         76308         0         0         76308         Complete         12/4/2015 2:11:56 PM           Record         Field in Error         0         76308         Complete         12/4/2015 2:11:56 PM	Refresh				History					
First         Complete         Gr/14/2016 1:28:12 PM           Gr/2016 1:28:12 PM         apptst02         28         2         0         0         2         Complete         Gr/14/2016 1:28:12 PM           Gr/2016 10:12:17 AM         apptst02         7459085         66249         0         1229         Abnormal termination         Gr/2016 10:15:15 AM           Gr/2016 10:06:57 AM         apptst02         795         7         0         7         0         Complete         Gr/2016 10:06:57 AM           Gr/2016 10:06:57 AM         apptst02         795         7         0         7         0         Complete         Gr/2016 10:06:59 AM           Gr/2016 10:06:57 AM         apptst02         795         7         0         7         0         Complete         Gr/2016 10:04:34 AM           12/4/2015 1:24:14 PM         e032002         5861923         76308         0         76308         Complete         12/4/2015 2:11:56 PM	Load Begin	User ID F	File Size	Records	Matching	Affected By		Status		Upload End
Br/1/2016 10:12:17 AM         apptst02         7459085         66249         0         1229         Abnormal termination         6/7/2016 10:15:15 AM           6/7/2016 10:06:57 AM         apptst02         795         7         0         7         0         Complete         6/7/2016 10:06:59 AM           6/7/2016 10:04:29 AM         apptst02         795         7         0         7         0         Complete         6/7/2016 10:04:39 AM           12/12015 1:24:14 PM         e032002         5861923         76308         0         0         76308         Complete         6/7/2015 2:11:56 PM           Sponsor:         Livingston Parish         Refresh           Load Begin:         6/7/2016 10:06:57 AM           Provide the Code         Student ID         Field in Error         Data in Error         Error Message           1         010         1010419123         405         Student Unique ID Number         1010419123         U/2         Secure ID does not exist           3         010         1019889999         405         Student Unique ID Number         1019489999         U/2         Secure ID does not exist	6/14/2016 1:28:10 PM	apptst02 2	228	2			2	Complete		6/14/2016 1:28:12 PM
Br/1/2016 10:06:57 AM         apptst02         795         7         0         7         0         Complete         6/7/2016 10:06:59 AM           6/7/2016 10:04:29 AM         apptst02         795         7         0         7         0         Complete         6/7/2016 10:06:59 AM           12/4/2015 1:24:14 PM         e032002         5861923         76308         0         0         76308         Complete         6/7/2016 10:04:34 AM           12/4/2015 1:24:14 PM         e032002         5861923         76308         0         0         76308         Complete         12/4/2015 2:11:56 PM           Sponsor:         Livingston Parish         Refresh         Refresh         Refresh         Refresh           Load Begin:         6/7/2016 10:06:57 AM         Field in Error         Data in Error         Error Message           Number         Type         3         010         1010419123         405         Student Unique ID Number         1010419123         102         Secure ID does not exist           3         010         1019889999         405         Student Unique ID Number         1019889999         102         Secure ID does not exist						1.0000000				
677/2016 10:04:29 AM         apptst02         795         7         0         7         0         Complete         677/2016 10:04:34 AM           12/4/2015 1:24:14 PM         e032002         5861923         76308         0         0         76308         Complete         12/4/2015 2:11:56 PM           Sponsor:         Livingston Parish         Refresh         Refresh         Refresh           Load Begin:         6/7/2016 10:06:57 AM         Field in Error         Data in Error         Error Message           1         010         1010419123         405         Student Unique ID Number         1010419123         U02         Secure ID does not exist           3         010         1019889999         405         Student Unique ID Number         1019889999         U02         Secure ID does not exist							200		mination	
Iz4/2015 1:24:14 PM         e032002         5861923         76308         0         0         76308         Complete         12/4/2015 2:11:56 PM           Sponsor:         Livingston Parish         Refresh           Load Begin:         6/7/2016 10:06:57 AM         Refresh           Number         Type         Site Code         Student ID         Field in Error         Data in Error         Error Message           1         010         1010419123         405         Student Unique ID Number         1010419123         U02         Secure ID does not exist           3         010         1019889999         405         Student Unique ID Number         1019889999         U02         Secure ID does not exist										
Sponsor:       Livingston Parish       Refresh         Load Begin:       6/7/2016 10:06:57 AM       Refresh         Number       Type       Site Code       Student ID       Field in Error       Data in Error       Error Message         1       010       1010419123       405       Student Unique ID Number       1010419123       U02       Secure ID does not exist         3       010       1019889999       405       Student Unique ID Number       1019889999       U02       Secure ID does not exist				-	14	- 10	1.211			
Record Number       Record Type       Site Code       Student ID       Field in Error       Data in Error       Error Message         1       010       1010419123       405       Student Unique ID Number       1010419123       U02       Secure ID does not exist         3       010       10198899999       405       Student Unique ID Number       1019889999       U02       Secure ID does not exist	121/072010	COLOCE		10000			10000	Complete		12420102.11.001
Number         Type         Site Code         Student ID         Field in Error         Data in Error         Data in Error         Error Message           1         010         1010419123         405         Student Unique ID Number         1010419123         U02         Secure ID does not exist           3         010         1019889999         405         Student Unique ID Number         1019889999         U02         Secure ID does not exist	12145578940									
	. 5									
5         010         0029295797         405         Student Unique ID Number         0029295797         U02         Secure ID does not exist	Load Begin: 6/7/20 Record Record Number Type	16 10:06:57 AM				ue ID Numbe				
	Load Begin: 6/7/20 Record Record Number Type 1 010	16 10:06:57 AM Site Code Studen 101041	19123	405	Student Uniq		r 10	10419123	U02	Secure ID does not exist

(E) To view the input data, on the *SIS Upload Screen* click on the date and time of the upload file and then click *View Input Data* to view the input data (*see Figure 8*).

		STUDE	ENT INFO	ORMAT	ION S	YSTEM				Close		
	Student Homeless Report File Event											
i i	View Upload Cancel Upload											
	032 Livingston Parish											
	Beginning School Session Year: 2015											
		Proces	sing Period:		Oct	. 1 MFP		•				
			all existing stu	idents?	N	o 🔿 Yes						
	Validate only?   No Ves											
			chedules only	?								
					• N	o 🔍 Yes						
		File to	upload:						Browse	a		
				1								
		Upload M	y File Now			ad Status		View Erro		View Input Data		
					Reque	st to cancel ti	his upload has	been issue	d.			
	Refresh						History					
	Load Begin		User ID F	File Size	Records	Records Matching Database	Records Affected By Errors	Records Loaded	Status	Upload End		
	6/14/2016 1:28			228	2	0	0	2	Complete	6/14/2016 1:28:12 PM		
	6/14/2016 1:23 6/7/2016 10:12				56929 66249	0	2 1229		Cancelled Abnormal termination	8/8/2016 3:22:23 PM 6/7/2016 10:15:15 AM		
	6/7/2016 10:06			795	7	0	7	0	Complete	6/7/2016 10:06:59 AM		
	6/7/2016 10:04	29 AM		795	7	0	7	0	Complete	6/7/2016 10:04:34 AM		
	12/4/2015 1:24	:14 PM	e032002 5	5861923	76308	0	0	76308	Complete	12/4/2015 2:11:56 PM		
onsor: ad Begin	032 Living : 6/7/2016 1	iston Parish .0:06:57 AM								iooi Session Year: 2015 sing Period: Oct. 1 M	1FP	
ge 1	of 1									Total records: 7		
		System Indicator	Sponso	r Type	rd Loc ID	cal	Student ID Number	30	0 ' 40 '	50 ' 60 '	70	
	Chatwa		c Code 032	Code 010		8640119	10104191		McC	A 80	70	
	Status In Error			040	263	3640119	10104191	23 2015		015c402 0090 103020	)1510 (	
umber		SIS	032	040				00	Car	N		
umber	In Error In Error In Error	SIS SIS SIS	032 032	010	576	5787119						
umber	In Error In Error In Error In Error	SIS SIS SIS SIS	032 032 032	010 040	576 576	5787119	10198899	99 2015	5201603204608072	015c406 0055	l	
	In Error In Error In Error	SIS SIS SIS SIS SIS	032 032	010	576 576 213	5787119 3745555	10198899 00292957	99 2015 97	5201603204608072 Zit		01608	

### CANCEL UPLOAD: Canceling A Student Upload File

While an upload is being processed, to cancel the upload online using the Student Information System (SIS), from the <u>SIS homepage</u>:

- A) Select the *Student* tab on the homepage
- B) Select the Cancel Upload subtab
  - (1) On the <u>Cancel Upload Screen</u> (see Figure 9), select **Cancel Upload** next to the date and time of the upload file that you want to cancel

	STUDENT INFO	RMATIC	ON SYSTE	CM					
itudent Homel	ess Report File Event								
ew Update Up									
Beginning Schoo	ol Session Year: 2015 🔹								
Processing Perio	Oct. 1 MFP		-						
Sponsor:	032 Livings	ton Parish			•				
				Current	tly Running	g Processes			
Refresh									
Refresh	Load Begin	LEA	User ID	File Size	Records	Records Matching Database	Records Affected By Errors	Records Loaded	Status

- (2) The <u>Confirm Upload Cancel</u> screen will be displayed (see Figure 10)
  - a. Click Stop Upload to cancel the upload
  - b. Click *Continue Upload* to allow the upload to continue without canceling

Click the "Stop Upload" button to stop the upload for:
Sponsor: 032 Upload Time: 4/15/2016 12:53:29 PM
lick the "Continue Upload" button if you do NOT want to stop the

#### **REPORT: Requesting Reports of Student Data**

To run reports online using the Student Information System (SIS), from the SIS homepage:

- A) Select the *Report* tab on the homepage.
- B) The *View* tab will be selected automatically
- C) The <u>Student Reports Screen</u> will be displayed (see Figure 11)
- D) Select ALL to list the reports in numerical order -OR-
- E) Select the Report Group to narrow the selection to the specific type of report to view
  - (1) Click on the Report ID
  - (2) Choose the Beginning School Session Year (e.g., 2015 for the 2015-16 school year)
  - (3) Choose the *Processing Period* (e.g., EOY)
- F) Then select *Request this Report*

Figure 11 – Student Reports Screen	
STUDENT INFORMATION SYSTEM	
Student Homeless Report File Event	
Report Group All MFP Membership Reports	_
CLASS ("LEADS") Reports Dropout Correction and Reporting	
Prek Funding LA4 Report FNS and Direct Cert Reports End of Year Reports	
Year-Round Reports Address Record Reports 504 Record Reports	
Graduate Reports Homeless Reports 1	

## See APPENDIX C - SIS Extract Files and Reports for a description of SIS reports

#### **FILE: Creating Extract Files**

To produce an extract file online using the Student Information System (SIS), from the SIS homepage:

- A) Select the *File* tab on the homepage.
- B) The *View* tab will be selected automatically
- C) The <u>Student File Screen</u> will be displayed (see Figure 12).
- D) Select the *File Name* of the extract file to be created.

igure 1	2 – Student File Screen	
	STUDENT INF	ORMATION SYSTEM
Student	Homeless Report File Event	
View		
ID	File Name	
SISF01	Student File	
SISF04	Enrollment Derivation Extract	
SISF05	LRS Class Data Extract File	
SISF06	LRS Student Data Extract File	
SISF07	Extract Files (Rosters)	
SISF09	Dropout Extract Roster	
SISF10	Event Records	

See <u>APPENDIX C – SIS Extract Files and Reports</u> for a description of SIS extract files.

#### EVENT: VIEW - Viewing Event Data

To view event data using the online Student Information System (SIS), from the SIS homepage:

- A) Select the *Event* tab on the homepage.
- B) Select the *View* subtab.
- C) The *Event View Selection Screen* will be displayed (see Figure 13).
  - (1) Choose the Beginning School Session Year (e.g., 2015 for the 2015-16 school year)
  - (2) Choose the Processing Period (e.g., Oct 1 MFP).
  - (4) Enter the *Event ID* or the *Perpetrator ID* to narrow the selection

	👗 STUDEI	NT INFOR	MATION SY	YSTEM
Student	Homeless Report F	ile Event		
View Upd	ate Upload Delete			
Beginning	School Session Year:	2015	•	
Processing	Period: Oct. 1 M	FP	-	
Sponsor:	032 Livingston Pa	arish	•	
Site:	032024 Walker H	ligh School	-	
Event ID:		0000098291		
Perpetrato	r ID:			
Perpetrato		All Types	-	
(optional): Primary Re	ason Code (optional):	All Reasons	•	
			Clear	
	Click on an event			
Event ID	Event Date		Sponsor	

D) Select the *Event* tab for viewing (see Figure 13a)

Figure 1	3a – Even	t Data			
Event	Non-Student F	Perpetrator Vict	tim		
Beginni	ng Schl Sess Yr	2015		Sponsor:	Livingston Parish
Event ID	) Number:	0000098291		Processing Period:	Oct. 1 MFP
Event D	ate:	08/18/2015		Event Site:	032024
Event T	ime:	During class			
Event L	ocation:	Classroom			
Event P	rimary Reason:	OTHER OFFENSE			
Last Dat	e Updated:	10/14/2015			

E) Select the *Non-Student Perpetrator* tab for viewing (*see Figure 13b*)

Figure 13b – Non-Student Pe	rpetrator Data		
Event Non-Student Perpetra	tor Victim		
Beginning Schl Sess Yr2015	Sponsor: Livingston Parish	Event ID Numbe	r0000098291
Perp ID	Perp Type	Primary Reason	Site
1469435764	Student on-site	OTHER OFFENSE	032024
1			

F) Select the *Victim* tab for viewing (*see Figure 13c*)

Figure 13c – Victim	Data		
Event Non-Stude	ent Perpetrator Victim	<u> </u>	
Beginning Schl Sess Event ID Number:	Yr: 2015 0000098291	Sponsor: Livingston Parish Processing Period: 1	
Victim ID V 1	/ictim Type	VictimSite	-

#### **EVENT: UPDATE**

#### Adding Event Data

To update event data online using the Student Information System (SIS), from the <u>SIS homepage</u>:

- A) Choose the Beginning School Session Year (e.g., 2015 for the 2015-16 school year).
- B) Choose the *Processing Period* (e.g., Oct. 1 MFP).
- C) Select the *Event* tab on the homepage.
- D) Select the **Update** subtab.
- E) The <u>Event Update Selection Screen</u> will be displayed (See Figure 14).
   Figure 14 Event Update Selection Screen

Student H	Iomeless Report File Event	
/iew Update	Upload Delete	
Beginning S	school Session Year: 2015 -	
Processing I	Period: Oct. 1 MFP	
Sponsor:	032 Livingston Parish 🔹	
Event ID Nur	mber:	
Add New	v Event Update Existing Event	
	Go To Another Event	

- F) Enter the *Event ID Number*
- G) Click Add New Event
- H) The <u>Add Event Screen</u> will be displayed (see Figure 14a)
- I) Enter the Event information,
- J) Click Validate, and correct any errors
- K) Enter the Non-Student Perpetrator and Victim information (if applicable)
- L) Click Validate, and correct any errors

#### M) If no errors, click *Update Database*

STUDENT INFORMAT	ION SYSTEM		
iew Update Upload Delete			
Beginning School Session Year: 2015 -	Event Non-Student Per	petrator Victim	
Processing Period:     Oct. 1 MFP       Sponsor:     032 Livingston Parish       Event ID Number:     1234567890       Add New Event     Update Existing Event   Go To Another Event	Sponsor: Living	L (MFP) ston Parish 567890 Select one Select one Select one Select one	Mode: Add Status: Pending
		e Database e new event and click "Valida	Cancel

### **Updating Event Data**

To update event data online using the Student Information System (SIS), from the SIS homepage:

- A) Choose the Beginning School Session Year (e.g., 2015 for the 2015-16 school year).
- B) Choose the Processing Period (e.g., Oct. 1 MFP).
- C) Select the *Event* tab on the homepage.
- D) Select the *Update* subtab.
- E) The *Event Update Selection Screen* will be displayed (See Figure 14).
- F) Enter the *Event ID Number*
- G) Click Update Existing Event
- H) The <u>Update Event Screen</u> will be displayed (see Figure 14b)
- I) Update the Event information
- J) Click Validate and correct any errors
- K) If no errors, click *Update Database*
- L) Enter the Non-Student Perpetrator and Victim information (if applicable)
- M) Click Validate and correct any errors
- N) If no errors, click Update Database

STUDENT INFORMAT	ION SYSTEM	
Student Homeless Report File Event		
Beginning School Session Year: 2015 -	Event Non-Student Perpetrator Victim	
Processing Period: Oct. 1 MFP   Sponsor: 032 Livingston Parish  Event ID Number: 1234567890  Add New Event Update Existing Event  Go To Another Event	Beg Schl Sess Yr:     2015       Proc Period:     Oct. 1 (MFP)       Sponsor:     Livingston Parish       Event ID Number:     1234567890       Event     Select one       Site:     Select one       Event Primary Reason Cd:     Select one       Event Date:     Select one       Event Time:     Select one	Mode: Add Status: Pending
	Event Location:     Select one       Validate     Update Database       Enter the information for the new event and click	"Validato".

## **EVENT: UPLOAD – Uploading Event Data**

To update event data online using the Student Information System (SIS), from the SIS homepage:

- A) Select the *Event* tab on the homepage.
- B) Select the **Upload** tab.
- C) The <u>SIS Upload Screen</u> will be displayed (see Figure 5).
  - (1) Choose the Beginning School Session Year (e.g., 2015 for the 2015-16 school year)
  - (2) Choose the Processing Period (e.g., Oct 1 MFP).
  - (3) Select Validate Only?
    - *If Yes* is selected, the record will be checked for validity but not added to the database. This can save processing time.
    - If *No* is selected, records will be added to the database, unless the records already exist.
  - (4) Click *Browse* to locate the calendar file on your computer.
  - (5) Once the file name is displayed in the *File to Upload* field, click **Upload My File Now**. The *SIS Upload Screen* will be displayed (*see Figure 5*).

Once the file is uploaded, a message will be displayed to indicate the file has been received.

Your data has been received and is being processed. Click the 'View Upload Status' button to monitor progress. Click the 'View Errors' button to view your error report.

(6) To track the file upload status (*see Figure 5*), under the column heading *Load Begin*, click on the date and time of the upload file, then click *View Upload Status*. Under the column heading *Status* a progression of the file upload; *Validating; Loading;* and finally *Complete* will be displayed.

You may also click *Refresh* to see the status of the file upload (see Figure 6).

(D) Once the upload is **Complete**, (*see Figure 5*) if there are errors listed under the column heading **Records In Error**, click on the date and time of the upload file and click **View Errors** on the SIS Upload Screen (Figure 5) to view the errors. If the error count reaches a certain threshold, processing will be terminated in order to save processing time.

(E) To view the input file, Click *View Input Data* on the *SIS Upload Screen (Figure 5). The View Input Data* screen will be displayed (*see Figure 8*).

#### **EVENT: DELETE – Deleting Event Data**

To delete event data online using the Student Information System (SIS), from the SIS homepage:

- A) Choose the Beginning School Session Year (e.g., 2015 for the 2015-16 school year).
- B) Choose the Processing Period (e.g., Oct. 1 MFP).
- C) Select the *Event* tab on the homepage.
- D) Select the *Delete* subtab and the *Event Delete Selection Screen* will be displayed (*See Figure 15*).
   Figure 15 Event Delete Selection Screen

<b>8</b>	STUDENT INFORMATION SYSTEM	
Student Homele View Update U	less Report File Event	
Beginning Schoo	ol Session Year: 2015 -	
Processing Perio	od: Oct. 1 MFP 👻	
Sponsor:	032 Livingston Parish 🔹	
Event ID: (Option	nal)	
🔲 Delete All Orp	phan Events	
Delete All Eve		
	cific Event, enter Event ID Number before g 'Go' or use mass delete options.	

- E) Enter the Event ID and the *Event Delete Screen* will be displayed (See Figure 15).
- F) Click *Delete* to delete the event

Figure 15a Event Delete Scree	n	
STUDENT INFORMATIO	ON SYSTEM	
View       Update       Upload       Delete         Beginning School Session Year:       2015       •         Processing Period:       Oct. 1 MFP       •         Sponsor:       032 Livingston Parish       •         Event ID: (Optional)       0000098291       •         Delete All Orphan Events       ©       Gol	Beginning School Session Processing Period: Sponsor: Event ID Number: Event Record Summar Associated Perpetrato Associated Action Int Associated Victim Rec	Oct. 1 MFP Livingston Parish 0000098291 Y or Records : 1 ervention Records : 1

## **APPENDIX A - FREQUENTLY ASKED QUESTIONS**

## **A. SUBJECT: DATA COLLECTION TIMELINE**

A.1 QUESTION: How often does Student data need to be reported?

**RESPONSE:** Student data should be reported to SIS during all open data collection periods.

A.2 QUESTION: Are all data collection periods the same in regards to length of time?

**RESPONSE:** No, due to reporting requirements for different types of data the reporting time frame may vary. Refer to the section <u>data collection periods</u> and the **Benchmark Calendar** on the <u>LDOE</u> <u>INSIGHT Coordinator Portal</u> for specific due dates for each data collection period.

## **B.** SUBJECT: SIS UPLOADS PROCESSING – ERRORS

**B.1 QUESTION:** I am receiving a message "The maximum concurrent uploads is 6. There are currently 4 uploads processing. Please try again later." What does this mean?

**RESPONSE:** A maximum of 6 concurrent uploads is allowed to the SIS system. Other districts may be uploading at the same time. Try again and schedule your uploads periodically throughout the day to alleviate the problem.

**B.2 QUESTION:** I continue to receive a "File not accepted" when submitting SIS uploads. What can I do?

**RESPONSE**: Please verify all records in the file conform to the specified Student Information System (SIS) <u>Record Layouts</u> including the length of the fields, valid values for each field and the total record length for each record type.

**B.3 QUESTION:** I attempted to upload discipline records and received the message "File not accepted. [UploadStudent001] Your file contains one or more records with a length less than required for SIS. Record count indicates the record on which the error occurred.

**RESPONSE**: If your file layout is correct, ensure you are using the EVENT tab to upload your discipline Event records and the STUDENT tab to upload your student discipline records. For a description of the record types, please refer to the sections <u>STUDENT DATA REPORTING</u> and <u>EVENT (DISCIPLINE) DATA</u> <u>REPORTING</u>. For upload instructions, please refer to the sections <u>UPLOADING STUDENT DATA</u> and <u>UPLOADING EVENT DATA</u>.

**B.4 QUESTION:** I am trying to upload our student data. However, I am not able to select the upload tab on the homepage. What am I doing wrong?

**RESPONSE:** Please verify you are using a compatible version of Internet Explorer (IE). For troubleshooting, refer to the section <u>SCREEN DISPLAY PROBLEMS</u>.

## C. SUBJECT: SECURE ID

### **C.1 QUESTION:** What are the new privacy laws that were implemented in 2015?

**RESPONSE:** R.S. 17:3914 – Louisiana's student privacy law – provides for limitations and prohibitions on the collection and sharing of student information. The intent of this law is to protect student privacy, and the Department takes this responsibility seriously. The law also includes penalties for illegally accessing or disclosing students' personally identifiable information.

### C.2 QUESTION: What Is A Secure ID?

**RESPONSE:** The Department of Education is in compliance with R.S. 17:3914 which prohibits the receipt, and/or collection of student personally identifiable information. Beginning with the 2015-16 data collections, a Secure ID (a unique Student ID), is required for all public elementary and secondary students attending schools in Louisiana. This unique identifier is assigned by the eScholar Louisiana Secure ID System.

### C.3 QUESTION: How Do I Obtain A Secure ID for a Student?

**RESPONSE:** A Secure ID is assigned to each student by the *eScholar* Louisiana Secure ID System. For information regarding assigning and maintaining Secure IDs, contact eScholar at <u>LouisianaSecureID@escholar.com</u>

**C.4 QUESTION:** How Do I Get A Secure ID for students not enrolled in one of our schools? For example in SER, we provide services for students in private schools, but they are not enrolled in SIS.

**RESPONSE:** A Secure ID is required for all students in SER. Student information must be submitted to the *eScholar* Louisiana Secure ID system in order to be assigned a Secure ID.

**C.5 QUESTION:** We are uploading data for a student for Oct 1 MFP who was reported during the EOY data collection last school year. The student has the same Secure ID in eScholar as we are trying to upload. However, we are receiving the error *UO2 Secure ID Does Not Exist* and I am unable to upload the student's record. How do I correct this error?

**RESPONSE:** In SIS, perform a search for the student by name to verify the Secure ID. The student may have more than one Secure ID and one of them may need to be retired. Please see the section in this guide about retiring Secure IDs.

# **D.** SUBJECT: FREE AND REDUCED BREAKFAST/LUNCH REPORTING

## D.1 QUESTION: What is Direct Certification for the National School Lunch Program?

**RESPONSE:** The Direct Certification process involves the identification of students who are directly certified as eligible for free meal benefits (free lunch) because:

- They, or any household member, receive benefits under Assistance Programs (e.g. Supplemental Nutrition Assistance Program (SNAP)
- They are designated as members of Other Source Categorically Eligible Designations (e.g. DC Extended, Homeless/Migrant/Runaway, Early/Even Start or Foster Care).

For additional information regarding direct certification, refer to Section 2: The Basis of Eligibility in the <u>USDA Eligibility Manual for School Meals 2016</u>

**D.2 QUESTION:** In regards to direct certification, how are students identified who receive Supplemental Nutrition Assistance Program (SNAP) benefits?

**RESPONSE**: SNAP files are received from the Department of Child and Family Services (DCFS) throughout the school year. These files contain a list of SNAP recipients directly certified as eligible for free meal benefits as of the last day of the month.

The first file for a new school year will contain recipient data as of June 30<sup>th</sup>. This file is matched against the prior year End-Of-Year enrollments and used to determine free lunch eligibility for the first 30 days of the new school year. For example: For the 2016-17 school year, SNAP recipients as of June 30, 2016 are matched against the SIS 2015-16 EOY enrollments to identify students directly certified for free lunch for the first 30 days of the 2016-17 school year.

**D3 QUESTION:** How are the SNAP files processed and eligible students identified within an LEA?

**RESPONSE**: Each SNAP file received is processed by the eScholar Louisiana Secure ID System. Student data housed in eScholar is matched against recipient data in each SNAP file to identify students enrolled in each LEA (for at least one day during the school year) who are directly certified as eligible for free lunch.

**D.4 QUESTION:** How is free or reduced lunch data reported in SIS?

**RESPONSE:** Please see APPENDIX D - DATA ELEMENT <u>FREE OR REDUCED PRICE LUNCH</u> <u>ELIGIBILITY</u> for information about how to report a student's meal status in SIS. **D5 QUESTION:** I am a Food Service Supervisor and I am aware of multiple files created for direct certification. Can you help me to understand what files I should be using?

**RESPONSE**: During an open data collection period and as LEAs continue to enroll students, 1 or more versions of the following files are created for each LEA:

- DCF01 Direct Certification Match File is created for use by the LEA <u>School Service</u> <u>Supervisor</u>. The file\_must be downloaded from the eScholar FTP site to be processed by their local Food Service System. Students listed on the DCF01 file should be identified to the SIS Coordinator so those students can be flagged in SIS. <u>This file must be</u> <u>maintained for auditing purposes.</u>
- SISR43 Not Flagged as Free File is created for use by the LEA <u>SIS Coordinator</u>. The file must be downloaded from the Data Management FTP site. Parallel to supplying the *DCF01* to the Food Service Supervisor, the *SISR43* is created (using the same students listed on the DCF01) and provided to the SIS Coordinator so they can begin to flag those direct cert students in SIS who are not yet flagged as eligible for free lunch. The list of students provided to the SIS Coordinator by the Food Service Supervisors to identify direct cert students. This file cannot be used by Food Service Supervisors to identify direct cert students. This file cannot be used for auditing purposes.

**D.6 QUESTION:** How do I handle students who are directly certified for free lunch, but the parents choose to pay?

**RESPONSE:** The Child Nutrition Program would record the student as paid if documentation from the household indicates the household wants to pay instead of receiving free lunch. Documentation should also indicate the student is directly certified for free lunch based on information received from Supplemental Nutrition Assistance Program-SNAP.

Although these families may choose to pay for meals, in SIS, you should report these students as eligible for free lunch.

## **E.** SUBJECT: EXITING STUDENTS IN SIS

**E.1 QUESTION:** What documentation do we need in order to properly exit students who have left our school district?

**RESPONSE:** When exiting a student, proper documentation is required to justify use of the <u>EXIT</u> <u>REASON CODE</u> used. Please refer to <u>BESE Bulletin 111</u> and APPENDIX B, data element <u>EXIT REASON</u> <u>CODE</u> for a list of the documentation required. NOTE: Audits will be performed on each school's usage of exit reason codes. It is important that proper documentation be maintained to show why a particular exit reason code was used.

Students may appear on your dropout roster if they are not exited properly.

For additional information, refer to the list of <u>EXIT REASON CODEs</u> in this guide.

**E.2 QUESTION:** We have students who enrolled per the OneApp process. Some of the students expected to attend our school transferred out to other schools over the summer or did not show up. How do I report those students?

CURRENT ENROLLMENT STATUS OF THE STUDENT	ENTRY DATE & EXIT DATE	EXIT REASON CODE
Don't Know	First Day of School	"18"[no-show]
Enrolled in another school within the same district	First Day of School	"08" [transfers to another public school in the district]
Enrolled in another school in Louisiana	First Day of School	"09" [transfers to another public school in Louisiana]
Other types of EXITS	See the remaining questi <u>EXIT REASON CODEs</u> in	ons in this section. Also, refer to the list of this guide.

**RESPONSE:** For a student who completed the previous school year (were enrolled on the last day of school) and did not enroll for the current school year, the student should be exited as follows:

**E.3 QUESTION:** How do we exit enrolled students who completed the requirements for a diploma, certificate of achievement or GED/HiSet **during the current school year**.

**RESPONSE:** Students enrolled during the **current school year** who completed the requirements for a diploma, certificate of achievement or GED/HiSet should be exited as follows:

Requirements Met	EXIT DATE	EXIT REASON CODE
Diploma	Last day of school	"04" [Graduated (High School Diploma)]
Certificate of Achievement	Last day of school	"06" [Certificate of Achievement (Special Education)]
GED/HiSet	GED/HiSet pass	"05" [GED or HiSet Only]
	date	

**E.4 QUESTION:** During the Oct 1 MFP open data collection period, how do we exit students enrolled during the **previous school year** who completed the requirements for a diploma or certificate of achievement **during the summer**?

**RESPONSE**: A student <u>enrolled during the previous school</u> year who completed the requirements for a diploma or certificate of achievement **during the summer** should be exited in Oct. 1 MFP <u>open</u> <u>data collection period</u> as follows:

Requirements Met	EXIT DATE	EXIT REASON CODE
Diploma	*First day of school	"04" [Graduated (High School Diploma)]
Certificate of Achievement	*First day of school	"06" [Certificate of Achievement (Special Education)]

\*If the special Dropout Correction period for the prior school year is still open (EOY collection), the student can also be exited on the last day of school for the previous school year.

**E.5 QUESTION:** During dropout correction, how do we exit students NOT enrolled during the previous school year who completed the requirements for a GED/HiSet.

**RESPONSE**: An enrollment record should be entered in EOY (EOY of the dropout correction period, e.g. 2015 EOY) for a student who was not enrolled during the previous school year but completed the requirements for a GED/HiSet.

Special approval to process these updates will be required. Based on when the student passed the GED/HiSet, the student may still be considered a dropout.

**E.6 QUESTION:** We have a student who completed their coursework in 2009, but did not pass their GEE until the current school year. How should this student be reported?

**RESPONSE**: A student will become a graduate of the year when all graduation requirements are met. For example: If a student completed their coursework during the 2008-09 school year, but failed to pass their GEE until the 2015-16 school year (9/1/2015 through 8/31/2016) the student would be considered a 2015-16 graduate, **not** a 2009 graduate.

**E.7 QUESTION:** For students earning a diploma during the current school year EXIT REASON = "04" [Graduated (High School Diploma)], the SIS EXIT date is the last day of school. What should the graduation date be in STS?

**RESPONSE:** Graduation date in **STS** should be the date the student met all graduation requirements. For a particular school year, a student is considered a graduate of that school year if they met all of their graduation requirements no later than August 31.

For example, if a student is enrolled during the 2015-16 school year, they are considered a 2015-16 graduate if they met all of their graduation requirements <u>no later than August 31, 2016</u>. If they met the requirements after this date (e.g. September 9, 2016), they are considered a graduate of the 2016-17 school year.

Please see Question **E.3** above.

# **APPENDIX B – RECORD LAYOUTS & DATA ELEMENTS**

# STUDENT RECORD LAYOUTS (010, 040, 110, 120, 050, 130, 091, 092)

Charting			. Den	nographic Record (010)	
Starting Position	Name	Length	Туре	Description	Requirement
1	System Indicator	3	Х	Must always be " <b>SIS</b> "	Required
4	LEA Code	3	Х	LEA code assigned by LDOE	Required
7	Record Type Code	3	Х	Code indicating record type. Must be "010"	Required
10	Local ID Number *	9	Х	Code assigned and used by local authorities to identify a student	Required
19	Secure ID *	10	N	Secure ID as it exists in the eScholar Louisiana Secure ID system.	Required
29	Filler	8	Х	Filler	Blank
37	Partial Last Name *	3	Х	First 3 characters of Student's Last Name	Required
40	Filler	20	Х	Filler	Blank
60	Partial First Name *	1	Х	First 1 character of Student's First Name	Required
61	Filler	31	Х	Filler	Blank
92	Day of Birth *	2	Ν	Calendar day of birth in format DD	Required
94	Filler	4	Х	Filler	Blank
98	Sex Code *	1	Х	Gender of the student	Required
99	Filler	1	Х	Filler	Blank
100	Session Year	8	N	The beginning and ending years of applicable school year Format: XXXXYYYY	Required
108	Country of Birth Code	2	Х	Code for the country of birth for the student.	Required
110	First Entry Date Into U.S.	8	Х	The month, day and year of a student's initial arrival into the U. S. in order to establish residency. Required when Country of Birth Code other than "US". Format MMDDYYYY.	Req if Applicable
118	HispanicLatinoEthnicFlg *	1	Х	Y if Hispanic; otherwise N	Required
119	AmericanIndianOrAlaskanNativeRaceFl g * *	1	Х	Y if American Indian/Alaskan; otherwise N	Required
120	AsianRaceFlg *	1	Х	Y if Asian; otherwise N	Required
121	BlackOrAfricanAmericanRaceFlg *	1	Х	Y if Black or African American; otherwise N	Required
122	NativeHawaiianOrOtherPacificIslanderRace Flg *	1	Х	Y if Native Hawaiian/Pac Islander; otherwise N	Required
123	WhiteRaceFlg *	1	Х	Y if White; otherwise N	Required
Total	Length=123 N – Numeric (right	l nt justified	d, padde	· · ·	d with spaces

RECORD LAYOUT: Enrollment Record (040)								
itart	Name	Length	Туре	Description	Requirement			
1	System Indicator	3	Х	Must always be " <b>SIS"</b>	Required			
4	LEA Code	3	Х	LEA code assigned by LDOE	Required			
7	Record Type Code	3	Х	Code indicating record type. Must be "040"	Required			
10	Local ID Number *	9	Х	Code assigned and used by local authorities to identify a student	Required			
19	Secure ID *	10	N	Secure ID as it exists in the eScholar Louisiana Secure ID system.	Required			
29	Session Year	8	N	The beginning and ending years of applicable school year Format: XXXXYYYY	Required			
37	School/Site Code	6	X	School the student attended for this enrollment. A student may have multiple enrollment records with different sites in the same school year. The Demographic record should reflect the current/most recent site for a given LEA.				
43	Entry Date	8	N	The calendar date for when a student first attends a given school. Most students will use the first day of class. Must be a valid school day in the School Calendar System (SPC). Format MMDDYYYY	Required			
51	Entry Reason Code	2	Х	Code describing status under which student entered school	Required			
53	Grade Placement	2	Х	The student's grade for this enrollment	Required			
55	Special Education Indicator	1	Х	Code showing whether student is in SER for Special Education	As Applicable			
56	<u>Absences</u>	4	V	The total days of school missed in half day increments Format: 999v9 (Fill with zeros if student was never absent)	Required			
60	Pre-K Funding Source Code	2	X	Code indicating the primary funding source program for a grade 24 [Pre-K] or 20 [Pre- School] student	Required for 24; Optional for 20			
62	Free or Reduced Lunch Eligibility Code	1	Х	Code indicating whether a student qualifies for free or reduced school lunch or breakfast	As Applicable			
63	Exit Date	8	N	Calendar date a student left school. Leave blank if student has not exited or graduated. Format: MMDDYYYY	As Applicabl			
71	Exit Reason Code	2	X	Code indicating why a student no longer attends this school	As Applicable			
73	Dropout Reason Code	2	X	Required if Exit Reason Code 02 [Dropped Out] was used. Optional for Exit Reason Codes 11 [Adult Education] or 13 [Transferred to Vocational Technical School].	As Applicable			

75	<u>Calendar Code</u>	3	х	A number ranging from 001 - 999 assigned by LEAs defining which school calendar should apply to this student for attendance purposes.	Required
78	Language Code	3	N	The primary language a student uses to communicate (e.g., outside of school, native, first)	Required
81	English Proficiency Code	2	Х	Describes whether a student is fully English Proficient [01-Proficient, 02-not proficient]	Required
83	LEP Funding Source Code	2	N	Code denoting the primary supplemental funding source for Students having an English Proficiency Code = 02 (LEP)	Req if Applicable
85	Option Code	1	Х	1 for students repeating 4th or 8th grade due to LEAP 21 Failure, 4 students on the Career Diploma pathway/track; 5 for Non-diploma students; 6 for Connections students; 7 for State approved Skills Certificate students; 8 for GED Path	As Applicable
86	Truancy Flag	1	Х	Code indicating whether a student has 5 unexcused days tardy or absences in a semester [Y, N]	Required
87	Homeless Indicator	1	Х	Code indicator if a student is homeless and where they principally sleep at night.	As Applicable
88	Home Based Site Code	6	Х	Home site code required for alternative school students and options 3 program students	Required if Applicable
94	Unaccompanied Youth Flag	1	Х	This is a required field if Homeless code is not null [Y, N]	Required if Applicable
95	Homeless Reason Code	2	Х	Code indicating reason for homelessness. Code values are 01-07 or 99. This is a required field if Homeless Code is not null	Required if Applicable
97	Services Provided Flag	1	Х	This is a required field if Homeless Code is not null [Y, N]	Required if Applicable
98	Prior Education Experience to Kindergarten Code	2	X	Code indicating where the student received at least 6 consecutive months of Prekindergarten experiences prior to entering Kindergarten. Code values are 01-07.This is a required field for grade 25 (Kindergarten)	Required if Applicable
100	Filler	1	Х	Filler	Blank
101	Filler	1	Х	Filler	Blank
102	Filler	1	Х	Filler	Blank
103	Awaiting Foster Care Flag	1	х	This is a required field if Homeless Indicator Code is not null [Y, N]	Required, if Applicable

 Total Length=103
 N – Numeric (right justified, padded with zeroes)
 X – Alphanumeric (left justified, padded with spaces)

 \* For a student, data in these fields must exactly match student data in the eScholar Louisiana Secure ID.

tart	Name	Length	Туре	Description	Requirement
1	System Indicator	3	Х	Must always be "SIS"	Required
4	LEA Code	3	Х	LEA code assigned by LDOE	Required
7	Record Type Code	3	Х	Code indicating record type. Must be "110"	Required
				Code assigned and used by local authorities to	
10	Local ID Number *	9	Х	identify a student	Required
				Secure ID as it exists in the eScholar Louisiana	Required
19	Secure ID *	10	Ν	Secure ID system.	
				The beginning and ending years of applicable	
29	Session Year	8	Ν	school year Format: XXXXYYYY	Required
				The site a class is being offered. Can be from a	
				different site than a student's primary school –	
37	School/Site Code	6	Х	even a different LEA.	Required
43	Class Code	20	Х	Code that uniquely identifies a class from CUR	Required

art	Name	Length	Туре	Description	Requirement
1	System Indicator	3	Х	Must always be "SIS"	Required
4	LEA Code	3	Х	LEA code assigned by LDOE	Required
7	Record Type Code	3	Х	Code indicating record type. Must be "120"	Required
10	Local ID Number *	9	х	Code assigned and used by local authorities to identify a student	Required
19	Secure ID *	10	N	Secure ID as it exists in the eScholar Louisiana Secure ID system.	Required
29	Session Year	8	N	The beginning and ending years of applicable school year Format: XXXXYYYY	Required
37	Filler	74	Х	Filler	Required
111	Zip Code (Physical) *	5	Х	Physical Zip Code of Student	Required
116	Filler	4	Х	Filler	Blank
120	<u>State</u>	2	Х	State Where Student Lives	Required
122	Residing Parish Code *	2	x	City/Parish Code of School District in which student or legal guardian lives (01-69)	Required
124	Military Reside Flag	1	Х	Indicates if this address is on a Military Base	Required
125	Non District Funding Site Flag	1	x	Indicates if the student is in a non-district building.	Required

This record is required for Type 2 Charters and Special School Districts (A02, 302, 304, and 334)

tart	Name	Length	Туре	Description	Requirement
1	System Indicator	3	Х	Must always be "SIS"	Required
4	LEA Code	3	Х	LEA code assigned by LDOE	Required
7	Record Type Code	3	Х	Code indicating record type. Must be "050"	Required
10	Local ID Number *	9	Х	Code assigned and used by local authorities to identify a student	Required
19	Secure ID *	10	N	Secure ID as it exists in the eScholar Louisiana Secure ID system.	Required
29	Session Year	8	N	The beginning and ending years of applicable school year Format: XXXXYYYY	Required
37	School/Site Code	6	N	The site the student was attending while enrolled in program Code that uniquely identifies a program or pathway.	Required
43	Program Code	6	X	Code that uniquely identifies a program or pathway	Required
49	Program Start Date	8	N	The calendar date when the student begins program participation Format: MMDDYYYY	Required

\* For a student, data in these fields must exactly match student data in the eScholar Louisiana Secure ID.

	RECORD LAYOUT: Section 504 Record (130)									
Start	Name	Length	Туре	Description	Requirement					
1	System Indicator	3	х	Must always be " <b>SIS</b> "	Required					
4	LEA Code	3	х	LEA code assigned by LDOE	Required					
7	Record Type Code	3	x	Code indicating record type. Must be "130"	Required					
10	Local ID Number *	9	x	Code assigned and used by local authorities to identify a student	Required					
19	Secure ID *	10	N	Secure ID as it exists in the eScholar Louisiana Secure ID system.	Required					
29	Session Year	8	N	The beginning and ending years of applicable school year Format: XXXXYYYY	Required					
				The calendar date for when a student's Individual Accommodation Plan (IAP) was	Required					
37	IAP Review Date	8	Ν	reviewed. Format: MMDDYYYY						

45	Last 504 Evaluation Date	8	N	Date of last 504 evaluation. Format: MMDDYYYY	Required
53	Section 504 Disability #1	2	х	Code of 504 Disability Category	Required
55	Section 504 Disability #2	2	х	Code of 504 Disability Category	As Applicable
57	Section 504 Disability #3	2	Х	Code of 504 Disability Category	As Applicable
59	Section 504 Disability #4	2	Х	Code of 504 Disability Category	As Applicable
61	Section 504 Disability #5	2	Х	Code of 504 Disability Category	As Applicable
63	Section 504 Disability #6	2	Х	Code of 504 Disability Category	As Applicable
65	Section 504 Disability #7	2	х	Code of 504 Disability Category	As Applicable
67	Section 504 Services Exit Date	8	N	Date student exited all 504 services. Format: MMDDYYYY	As Applicable
75	Section 504 Exit Reason Code	2	х	Indicates why a student no longer receives 504 services	As Applicable
77-85	Section 504 Classroom Accommodations Flags				
77	Braille Accommodation	1	х	Section 504 Braille Accommodation	Required
78	Large Print Accommodation	1	х	Section 504 Large Print Accommodation	Required
79	Extended Time Accommodation	1	X	Section 504 Extended Time Accommodation	Required
80	Answers Recorded Accommodation	1	х	Section 504 Answers Recorded Accommodation	Required
81	Transferred Answers Accommodation	1	х	Section 504 Transferred Answers Accommodation	Required
82	Individual Testing Accommodation	1	х	Section 504 Individual Testing Accommodation	Required
83	Small Group Testing Accommodation	1	х	Section 504 Small Group Testing Accommodation	Required
84	Test Read Aloud for Math, Science, or Social Studies Accommodation	1	х	Section 504 Test Read Aloud for Math, Science, or Social Studies Accommodation	Required
85	Test Read Aloud for English/Language Arts Accommodation	1	х	Section 504 Test Read Aloud for English/Language Arts Accommodation	Required
То	tal Length=85 N – Numeric (right	t justified, pa	added wit	th zeroes) X — Alphanumeric (left justified, padded	with spaces

\* For a student, data in these fields must exactly match student data in the eScholar Louisiana Secure ID.

	RECORD LAYOUT: Student Perpetrator and Instance Record (091)							
Start	Name	Length	Туре	Description	Requirement			
1	System Indicator	3	Х	Must always be "SIS"	Required			
4	LEA Code	3	Х	LEA code assigned by LDOE	Required			
7	Record Type Code	3	Х	Code indicating record type. Must be "091"	Required			
				Code assigned and used by local authorities to				
10	Local ID Number *	9	Х	identify a student	Required			
19	Perpetrator ID *	10	х	Code used to identify a Perpetrator; Send the student's Secure ID as it exists in the eScholar Louisiana Secure ID system to identify the Student Perpetrators.	Required			
29	Event ID	10	Х	Code used by state to identify a reportable Event	Required			
		r		The beginning and ending years of applicable school				
39	Session Year	8	N	year. Format: XXXXYYYY	Required			
47	Site Code (Perpetrator)	6	Х	Site with which the perpetrator is associated	Required			
				Code indicating what type of Perpetrator is involved				
53	Perpetrator Type Code	2	Х	in the Event	Required			
	Drimon (Dessen Code (Dernstrater)	~	v	Most serious offense associated with this				
55	Primary Reason Code (Perpetrator)	2	Х	Perpetrator for this Event	Required			
57	Firearms and Explosives Weapons Code	2	x	Weapon code required if <u>Primary Reason Code 13 or</u> 30 used	Req if			
76	coue	2	^	Weapon code required if <u>Primary Reason Code 14</u> ,	Applicable			
59	Other Weapons Code	2	х	15 or 31 used	Req if Applicable			
61	Filler	1	X	Filler	BLANK			
01		-		Code indicating the sub-classification of a Bullying	DLANK			
				Event; Required field if <u>Primary Reason Code is 35 or</u>	Reg if			
62	Bullying Code	2	Х	<u>36</u>	Applicable			
64	Flootropic Aggression Flog	4	v	Demained field if Driver Person Code is 25 or 20	Req if			
64	Electronic Aggression Flag	1	X	Required field if <u>Primary Reason Code is 35 or 36</u>	Applicable Req if			
65	Emotional Aggression Flag	1	Х	Required field if Primary Reason Code is 35 or 36	Applicable			
	Dhusiaal Assession Flas		V		Req if			
66	Physical Aggression Flag	1	Х	Required field if <u>Primary Reason Code is 35 or 36</u>	Applicable Req if			
67	Verbal Aggression Flag	1	Х	Required field if Primary Reason Code is 35 or 36	Applicable			
				Count of witnesses interviewed in connection with				
68	Witness Count	2	Ν	an Event	As Applicable			
				Code indicating the primary source of physical				
70	Physical Evidence Code	2	Х	evidence of the Event	As Applicable			
72-75	Filler	4	Х	Filler	BLANK			
				Y/N indicates whether parent was contacted				
76	Parent Contacted Flag (Perpetrator)	1	Х	regarding Event	Required			
				Y/N indicates if Event was reported to Law				
77	Reported to Law Enforcement Flag	1	Х	Enforcement	Required			
				Y/N indicates if Event resulted in arrest of				
78	Arrest Resulted Flag	1	Х	Perpetrator	Required			
				Y/N indicates if Event resulted in Serious Injury to				
79	Serious Injury Resulted Flag	1	Х	Perpetrator	Required			

80	Medical Treatment Flag (Perpetrator)	1	х	Y/N indicates if Perpetrator required offsite medical treatment	Required				
81	Filler	2	Х	Filler	BLANK				
Тс	Total Length 82       N – Numeric (right justified, padded with zeroes)       X – Alphanumeric (left justified, padded with spaces)								

	RECORD LAYOUT: Actions and Interventions Record (092)								
Start	Name	Length	Туре	Description	Requirement				
1	System Indicator	3	Х	Must always be "SIS"	Required				
4	LEA Code	3	Х	LEA code assigned by LDOE	Required				
7	Record Type Code	3	Х	Code indicating record type. Must be "092"	Required				
10	Local ID Number *	9	Х	Code assigned and used by local authorities to identify a student	Required				
19	Perpetrator ID *	10	Х	Code used to identify a Perpetrator; Send the student's Secure ID as it exists in the eScholar Louisiana Secure ID system for Student Perpetrators.	Required				
29	Event ID	10	Х	Code used by state to identify a reportable Event	Required				
39	Session Year	8	N	The beginning and ending years of applicable school year. Format XXXXYYYY	Required				
47	Action/Intervention Code	3	Х	Code indicating what punishment, treatment, intervention or actions were taken following an Event	Required				
50	Discipline Start Date	8	N	The calendar date when the disciplinary action begins Format: MMDDYYYY	Required				
58	Discipline Return Date	8	N	Calendar date when a student will be allowed to return to school after a disciplinary action occurs. Format MMDDYYYY	Required				
66	Discipline Administered Date	8	N	The calendar date the discipline was administered. Format: MMDDYYYY	Required				
74	Corporal Punishment Directly Authorized by Uninvolved Third Party Flag	1	Х	Y/N indicator showing whether the Corporal Punishment decision was reviewed by third party and deemed warranted	Required if Applicable				
75	Administrator Type Code	2	Х	Code designating the role of the person administering the Action/Intervention	Required				
77	Administrator's Last Name	20	X	Last name of the person administering the Action/Intervention	Required				
97	Administrator's First Name	15	Х	First name of the person administering the Action/Intervention	Required				
112	Manifestation Hearing Date	8	N	Date Manifestation Hearing was held (for SPED students to determine if behavior was related to disability for removals	Required				
120	Disability-Related Flag	1	Х	Y/N indicator showing if a student's behavior was determined by an MDR hearing to be related to their disability	Required				
121	Minutes Removed	6	N	The number of minutes a student was removed from class from their regular setting	Required i				

127	Alternate Site Code	6	Х		Required if Applicable					
Т	Total Length 132 N – Numeric (right justified, padded with zeroes) X – Alphanumeric (left justified, padded with spaces									
* For	* For a student, data in these fields must exactly match student data in the eScholar Louisiana Secure ID									

system.

# EVENT (DISCIPLINE) RECORD LAYOUTS (007, 093, 094)

	RECORD LAYOUT: Event Record (007)								
Start	Name	Length	Туре	Description	Requirement				
1	System Indicator	3	Х	Must always be "SIS"	Required				
4	LEA Code	3	Х	LEA code assigned by LDOE	Required				
7	Record Type Code	3	Х	Code indicating record type. Must be "007"	Required				
10	Event ID	10	х	Code used by state to identify a reportable Event	Required				
20	Session Year	8	Ν	The beginning and ending years of applicable school year Format: XXXXYYYY	Required				
28	Site Code (Event)	6	Х	Site where Event took place	Required				
34	Event Date	8	Ν	Date of Event. Format: MMDDYYYY	Required				
42	Time Code	2	х	Code describing the portion of day an Event occurred	Required				
44	Location Code	2	Х	Code defining the exact location an Event occurred	Required				
46	Primary Reason Code (Event)	2	Х	Most serious offense associated with the Event	Required				
Tota	al Length 47 N – Numeric	(right justifi	ed, padde	ed with zeroes) $X - Alphanumeric$ (left justified, padd	ed with spaces				

RECORD LAYOUT: Victim Record (093)								
Start	Name	Length	Туре	Description	Requirement			
1	System Indicator	3	Х	Must always be "SIS"	Required			
4	LEA Code	3	Х	LEA code assigned by LDOE	Required			
7	Record Type Code	3	Х	Code indicating record type. Must be "093"	Required			
10	Event ID	10	Х	Code used by state to identify a reportable Event	Required			
20	Anonymous ID (Victim)	10	x	Unique ID that can be assigned to a victim the first time they are victimized	Required			
30	Session Year	8	N	The beginning and ending years of applicable school year Format: XXXXYYYY	Required			
38	School/Site Code (Victim)	6	x	Site the victim is associated with	Required			
44	Victim Type Code	2	x	Code indicating what type of Victim is involved in the Event	Required			
46	Age at Incident Date	3	Ν	Victim's age at the time of the Event	Required			
49	Gender	1	х	Gender of the victim {M,F}	Required			
50	Grade Level at Incident Date	2	х	Grade Level of the Victim at the time of Event	Required			
52	HispanicLatinoEthnicFlg	1	х	Y if Hispanic; N if not	Required			
53	AmericanIndianOrAlaskanNativeRa ceFlg	1	х	Y if American Indian/Alaskan; N if not	Required			

# SIS User Guide

54	AsianRaceFlg	1	х	Y if Asian; N if not	Required			
55	BlackOrAfricanAmericanRaceFlg	1	х	Y if Black or African American; N if not	Required			
56	NativeHawaiianOrOtherPacificIsI anderRaceFlg	1	х	Y if Native Hawaiian/Pac Islander; N if not	Required			
57	WhiteRaceFlg	1	X	Y if White; N if not	Required			
58	Parent Contacted Flag (Victim)	1	х	Y/N indicates if parent was contacted regarding Event	Required			
59	Counseling Flag	1	х	Y/N indicates if Victim was provided counseling by the LEA to cope with the Event	Required			
60	Other Support Flag	1	x	Y/N indicates if Victim received some other measure of support from the LEA to cope with or address the Event	Required			
61	Injury Code	2	х	Code indicating the severity of any injury sustained as a Result of the Event	Required			
63	Medical Treatment Flag (Victim)	1	х	Y/N indicates if Victim required offsite medical treatment	Required			
Tota	Total Length=63       N – Numeric (right justified, padded with zeroes)       X – Alphanumeric (left justified, padded with spaces)							

<b>RECORD LAYOUT:</b> Non-Student Perpetrator and Instance Record (094)						
Start	Name	Length	Туре	Description	Requirement	
1	System Indicator	3	Х	Must always be "SIS"	Required	
4	LEA Code	3	Х	LEA code assigned by LDOE	Required	
7	Record Type Code	3	Х	Code indicating record type. Must be "091"	Required	
10	Event ID	10	Х	Code used by state to identify a reportable Event	Required	
20	Filler	9	Х		Blank	
29	Perpetrator ID	9	х	Code used to identify a Perpetrator; Send a P******* number as assigned/tracked by LEA	Required	
38	Session Year	8	N	The beginning and ending years of applicable school year Format: XXXXYYYY	Required	
46	School/Site Code (Perpetrator)	6	Х	Site with which the perpetrator is associated	Required	
52	Perpetrator Type Code	2	x	Code indicating what type of Perpetrator is involved in the Event	Required	
54	Primary Reason Code (Perpetrator)	2	x	Most serious offense associated with this Perpetrator for this Event	Required	
56	Firearms and Explosives Weapons Code	2	x	Weapon code required if Primary Reason Code 13 or 30 used	Req if Applicable	
58	Other Weapons Code	2	x	Weapon code required if Primary Reason Code 14, 15 or 31 used	Req if Appl.	
60	Filler	2	Х	Filler	BLANK	
62	Bullying Code	2	x	Code indicating the sub-classification of a Bullying Event- Primary Reason Code is 35 or 36	Req if Applicable	

Г

64	Electronic Aggression Flag	1	х	Required field if Primary Reason Code is 35 or 36	Req if Applicable
65	Emotional Aggression Flag	1	Х	Required field if Primary Reason Code is 35 or 36	Req if Appl.
66	Physical Aggression Flag	1	Х	Required field if Primary Reason Code is 35 or 36	Req if Appl.
67	Verbal Aggression Flag	1	Х	Required field if Primary Reason Code is 35 or 36	Req if Appl.
68	Witness Count	2	N	Count of witnesses interviewed in connection with an Event	As Applicable
70	Physical Evidence Code	2	x	Code indicating the primary source of physical evidence of the Event	As Applicable
72	Filler	4	Х	Filler	BLANK
76	Parent Contacted Flag			Y/N indicates whether parent was contacted	
	(Perpetrator)	1	Х		Required
77	Reported to Law Enforcement Flag	1	x	Y/N indicates if reported to Law Enforcement	Required
78	Arrest Resulted Flag	1	x	Y/N indicates if Event resulted in arrest of Perpetrator	Required
79	Serious Injury Resulted Flag	1	x	Y/N indicates if Event resulted in Serious Injury to Perpetrator	Required
80	<u>Medical Treatment Flag</u> (Perpetrator)	1	x	Y/N indicates if Perpetrator required offsite medical treatment	Required
81	Filler	2	Х	Filler	BLANK

# DATA ELEMENT: Absences

LENGTH: 4	FORMAT: Implied Decimal; (999v9)
-----------	----------------------------------

#### **DEFINITION:**

The total number of times a student did not attend school – according to the currently approved state definition of attendance – during the present school year. A total number of absences should be provided for the student during each enrollment. For each enrollment record, provide the number of absences that occurred during that particular enrollment.

#### **Examples:**

If a student is absent a total of six and a half days, this field should contain 0065 for that enrollment. If the student is then enrolled at a new site, or reenters school at the same site, record the number of absences from this second enrollment: (e.g., if student is absent for ten days during this new enrollment, this field should contain 0100 on the second enrollment record.) If a student has never been absent, this field should contain 0000.

#### Notes:

- Absences are reported in half-day increments.
- Days not under supervision of school personnel (school sponsored field trips are not absences)
- Includes excused and unexcused
- This field will be required on all enrollment records.
- This field is numeric; only accepts 0 9.
- For entry = exit records, this field must be filled with zeros.
- Students attending between 25-50% of the day get half a day of absence/attendance. Students attending more than 50% of the day who do not have any days absent reported get credit for a full day of attendance. Students attending less than 25% of a school day would have a whole day of absences reported and get no credit for attending that day.

RS 17:221 — School attendance; compulsory ages; duty of parents; excessive absences; consent to withdraw

A.(1) Every parent...residing within the state of Louisiana, having control or charge of any child from that child's seventh birthday until his eighteenth birthday, shall send such child to a public or private day school, unless the child graduates from high school prior to his eighteenth birthday. Any child below the age of seven who legally enrolls in school shall also be subject to the provisions of this Subpart

**RECORD LAYOUT(S) and POSITION(S):** Enrollment/Exit (040), Position 56

### DATA ELEMENT: Action/Intervention Code

LENGTH: 3	FORMAT: Alphanumeric

# **DEFINITION**: This is the code describing what punishment, treatment, intervention or actions were taken following an Event.

Code	Action/Intervention	Date Code
000	No Action – should only be used if no reportable actions were taken	N-No Date Required or Allowed
001	Expulsion Recommendation	A-Discipline Administered Date is required
002	Suspension – Out-of-School	D-Discipline Start Date/Discipline Return Date are required
003	Expulsion – Out-of-School	D-Discipline Start Date/Discipline Return Date are required
004	Suspension – In-School	D-Discipline Start Date/Discipline Return Date are required
005	Expulsion – In-School	D-Discipline Start Date/Discipline Return Date are required
006	Suspension – Alternate Site	D-Discipline Start Date/Discipline Return Date are required
007	Expulsion – Alternate Site	D-Discipline Start Date/Discipline Return Date are required
008	Suspension –OOS (partial day)	A-Discipline Administered Date is required
009	Suspension-IS (partial day)	A-Discipline Administered Date is required
010	Suspension-Alt S (partial day)	A-Discipline Administered Date is required
011	Referred to Office	A-Discipline Administered Date is required
012	Referred to Counselor	A-Discipline Administered Date is required
013	Referred to Social Worker	A-Discipline Administered Date is required
014	Referred to SBLC	A-Discipline Administered Date is required
015	Referred to IEP Teacher	A-Discipline Administered Date is required
016	Court Referral	A-Discipline Administered Date is required
017	Law Enforcement Referral	A-Discipline Administered Date is required
018	Secondary Referral (PBIS)	A-Discipline Administered Date is required
019	Tertiary Referral (PBIS)	A-Discipline Administered Date is required
020	TOR (Time Out Room)-no services provided	A-Discipline Administered Date is required
021	TOR (Time Out Room)-services provided (with highly qualified teacher) *This designation will not count toward the 10-day rule.	A-Discipline Administered Date is required
022	Therapeutic Removal	A-Discipline Administered Date is required
025	Intervention Room	A-Discipline Administered Date is required
030	Restorative Approach Implemented	A-Discipline Administered Date is required
		E- Either DisciplineAdmin OR
040	In-School Detention	DisciplineStart /DisciplineReturnDate required
043	After-School Detention	E- Either DisciplineAdmin OR
		DisciplineStart /DisciplineReturnDate required
045	Weekend Detention	E- Either DisciplineAdmin OR
048	Positive Action Class	DisciplineStart /DisciplineReturnDate required A-Discipline Administered Date is required
		E- Either DisciplineAdmin OR
070	Removed from bus (inc. bus suspensions)	DisciplineStart /DisciplineReturnDate required
080	Assigned Remedial Work	A-Discipline Administered Date is required
090	Physical Restraint	A-Discipline Administered Date is required
095	Mechanical Restraints	A-Discipline Administered Date is required
100	Confinement with seclusion (i.e., locked or guarded room, cell – by self)	A-Discipline Administered Date is required
105	Confinement without seclusion (i.e., locked room, cell – with others)	A-Discipline Administered Date is required
120	Student Conference	A-Discipline Administered Date is required
130	Probation	D-Discipline Start Date/Discipline Return Date are required

140	Student Reprimand	A-Discipline Administered Date is required	
160	Loss of Privileges	E- Either DisciplineAdmin OR DisciplineStart /DisciplineReturnDate required	
170	Call to Parents or Guardian	A-Discipline Administered Date is required	
173	Conference with Parents or Guardian	A-Discipline Administered Date is required	
175	Conference with Principal	A-Discipline Administered Date is required	
180	Corporal Punishment	A-Discipline Administered Date is required	
999	Other	E- Either DisciplineAdmin OR DisciplineStart /DisciplineReturnDate required	

# RECORD LAYOUT(S) and POSITION(S): Actions and Interventions (092), Position 47

DATA ELEMENT: Administrator Type Code		
LENGTH: 2	FORMAT: Alphanumeric	
DEFINITION:		
This is the code designating the role of the person administering the Action/Intervention		
Code Values: 01 – Child Welfare and Attendance Supervisor 02 – Teacher 03 – Principal 04 – Assistant Principal 05 – Guidance Counselor		
<ul> <li>06 – Coach</li> <li>07 – Designated Disciplinarian</li> <li>08 – Student's family member</li> <li>09 – School Social Worker</li> <li>10 – School Psychologist</li> <li>99 - Other</li> </ul>		
<ul> <li>Notes:</li> <li>An Assistant Principal that also functions as a teacher, but is administering the punishment as a function of his Assistant Principal duties, would be coded as the Assistant Principal.</li> <li>Required for Corporal Punishment (180), Physical Restraint (090), Mechanical Restraints (095), and Confinement with seclusion (100)</li> </ul>		
RECORD LAYOUT(S) and POSITION(S): Actions and Interventions (092), Position 75		

DATA ELEMENT: Administrator's First Name		
<b>LENGTH:</b> 15	FORMAT: Alphanumeric	
<b>DEFINITION:</b> The first name of the person administering the Action/Intervention to the student		
<ul> <li>The first name of the person administering the Action/Intervention to the student</li> <li>Notes: <ul> <li>Required for Corporal Punishment (180), Physical Restraint (090), Mechanical Restraints (095), and Confinement with seclusion (100)</li> <li>Acceptable characters are A-Z, apostrophe, dash, period, and space.</li> <li>Space in position 1 will not be allowed.</li> <li>Dashes, periods, apostrophes, and spaces are allowed in positions 2-16.</li> <li>Any name ending with space will result in an error.</li> </ul> </li> </ul>		
Any name ending with space will result in an error.      RECORD LAYOUT(S) and POSITION(S): Actions and Interventions (092), Position 97		

DATA ELEMENT: Administrator's Last Name		
<b>LENGTH:</b> 20	FORMAT: Alphanumeric	
DEFINITION:		
The last name of the person administering the Action/Intervention to the student		

Notes:

- Required for Corporal Punishment (180), Physical Restraint (090), Mechanical Restraints (095), and Confinement with seclusion (100)
- Acceptable characters are A-Z, apostrophe, dash, period, and space (except in pos. 1)
- Dashes, periods, apostrophes, and spaces are allowed in positions 2-16.
- Any name ending with space and suffix will result in an error.
- Last Name has to be at least 2 bytes and not greater than 20 bytes. For example, if administrator's last name is X, data has to be entered as X-. Edit is in place to prevent submission of initials as administrator's last name.

RECORD LAYOUT(S) and POSITION(S): Actions and Interventions (092), Position 77

DATA ELEMENT: Age at Incident Date		
LENGTH: 3	FORMAT: Numeric	
DEFINITION:		
This is the victim's age at the time of the Event.		
Notes:		
<ul> <li>This field should be left padded with zeros, a student who is 17 would be sent as "017"</li> <li>Round up to 001 if victim was less than one.</li> </ul>		
RECORD LAYOUT(S) and POSITION(S): Victim (093), Position 46		

\_\_\_\_\_

DATA ELEMENT: Alternate Site Code		
LENGTH: 6	FORMAT: Alphanumeric.	
DEFINITION:		
Required for Action/Intervention codes of 006 Suspension Alternate Site, 007 Expulsion Alternate site and 010 Suspension Alternate Site Partial Day.		
This Site code is used for Alternate Site Suspension and Expulsions. It identifies the site where the Action/Intervention was administered. Actions and interventions to an Alternate site must not be on the same campus as the student's site of enrollment.		
RECORD LAYOUT(S) and POSITION(S): Actions and Intervention Record (092); Position 127		

DATA ELEMENT: Anonymous ID (Victim)	
<b>LENGTH:</b> 10	FORMAT: Alphanumeric
DEFINITION:	

This is the code that will serve as a unique ID that can be assigned to a victim the first time they are victimized, so that we can track subsequent victimizations, treatments, and demographics, but still keep the victim's identity private.

#### NOTES:

- A recommended method for tracking this will be to have no student assigned a victim ID until an Event occurs where they get defined as a Victim
  - Since this is a 10 character code, you will enter your first victim as 0000000001 and your last as 999999999
  - Once a student is classified as a Victim, you would assign a 1 (0000000001) to them.
  - You will then increment your victim counter by one.
  - For example, the next victim will be assigned a 2 (000000002).
  - Then, you will increment your victim counter by one to 3 (0000000003).
- You can keep track of the specifics of this student on your local system so services, counseling, protective measures and monitoring can take place.
- However, for state reporting purposes, we don't need the name John Doe or Jane Smith. We merely need a unique number that will allow us to run statistical reports showing how many students are repeatedly victimized, what services are common for given types of victimization, and what demographic groups may be getting disproportionally targeted.
- Once a student is given a victimization ID, you should retain the ID for the remainder of their tenure in your school system in their demographic record so patterns of victimization can be tracked longitudinally.
- Victim code will overlap across districts.

RECORD LAYOUT(S) and POSITION(S): Victim (093), Position 20

DATA ELEMENT: Arrest Resulted Flag	
LENGTH: 1 FORMAT: Alphanumeric	
DEFINITION:	
This is a Y/N indicator allowing LEA to show if Event resulted in arrest of the Perpetrator, regardless of guilt determination.	

# **RECORD LAYOUT(S) and POSITION(S):**

Student Perpetrator and Instance (091), Position 78; Non-Student Perpetrator and Instance (094), Position 78

DATA ELEMENT: Awaiting Foster Care Placement Flag	
LENGTH: 1 FORMAT: Alphanumeric.	
DEFINITION:         This is a required Y/N flag supplied by the LEA indicating whether a Homeless student is awaiting placement in foster care. Required if the Homeless Indicator field has a code of 1-4.	
<b>RECORD LAYOUT(S) and POSITION(S):</b> Enrollment/Exit (040), Position 103	

DATA ELEMENT: Bullying Code		
LENGTH: 2	FORMAT: Alphanumeric	
DEFINITION:		
This is a code indicating the sub-classification of a Bullying Event.		
Code Values:		
01 – Harassment		
02 – Intimidation		
03 – Bullying		
04 – Cyber bullying		
RECORD LAYOUT(S) and POSITION(S):		
Student Perpetrator and Instance (091), Position 62;		
Non-Student Perpetrator and Instance (094), Position 62		

DATA ELEMENT: Calendar Code		
LENGTH: 3	FORMAT: Numeric	
DEFINITION:		
A unique number (001-999) assigned by a school district to each school calendar submitted by the district for that reporting period (i.e., MFP or End-of-Year).		
Notes: Before submitting SIS data during any data collection period, Oct. 1 MFP, Oct. 1 CLASS, Feb. 1 MFP, and EOY, you must ensure there is a valid calendar in the School Calendar System (SPC) for the same data collection period.		
RECORD LAYOUT(S) and POSITION(S): Enrollment/Exit (040), Position 75		

LENGTH: 20	FORMAT: Alphanumeric	
DEFINITION:		
This code uniquely identifies a class where a student is enrolled. It can be right or left justified and any combination of spaces letters and numbers. Class Code cannot be blank.		
Notes:		
<ul> <li>Class Code on <u>SIS Class Schedule Record (110)</u> must be identical to <i>Class Code</i> on the Curriculum (CUR) Class Schedule Record and the <i>Class Code</i> on the Profile of Educational Personnel (PEP) Class Schedule Record.</li> </ul>		
• While class code needs only to be unique at a site level, it is recommended that you make a unique code for each class to make it easier to research errors on reports.		
<b>RECORD LAYOUT(S) and POSITION(S):</b> Class Schedule (110), Position 43		

DATA ELEMENT: Corporal Punishment Directly Authorized by Uninvolved Third Party Flag		
LENGTH: 1	FORMAT: Alphanumeric	
DEFINITION:		
This is a Y/N indicator showing whether the Corporal Punishment decision was reviewed by an uninvolved third party and deemed warranted.		
Notes:		
• If a principal gives a "blank check" to teachers to use Corporal Punishment as they "see fit" that does not qualify, you would set indicator to "N" if a teacher disciplined a student in their classroom after they witnessed or was the victim of a behavior that triggered the corporal punishment response.		
<ul> <li>If the student was referred to the office, and the office or uninvolved administrator deemed corporal punishment was appropriate, you would set this flag to "Y".</li> </ul>		

RECORD LAYOUT(S) and POSITION(S): Actions and Interventions (092), Position 74

DATA ELEMENT: Counseling Flag (Victim)		
LENGTH: 1 FORMAT: Alphanumeric		
DEFINITION:		
This is a Y/N indicator allowing LEA to indicate the Victim was provided counseling by the LEA to cope with the Event.		

RECORD LAYOUT(S) and POSITION(S): Victim (093), Position 59

DATA ELEMENT: Country of Birth Code			
LENGTH: 2		FORMAT: Alphanumer	ic
DEFINITION:			
•	The country where the student was born Notes: (Overseas U.S. Military bases = US)		
Code Values: (Re	fer to table below)		
RECORD LAYOUT(S	<b>RECORD LAYOUT(S) and POSITION(S):</b> Demographic (010), Position 108		
AD Andorra	ER Eritrea	LU Luxembourg	SK Slovakia
AE United Arab Emirates	ES Spain	LV Latvia	SL Sierra Leone
AF Afghanistan	ET Ethiopia	LY Libyan Arab Jamahiriya	SM San Marino
AG Antigua and Barbuda	FI Finland	MA Morocco	SN Senegal
AI Anguilla	FJ Fiji	MC Monaco	SO Somalia
AL Albania	FK Falkland Islands (Malvinas)	MD Moldova, Republic of	SR Suriname
AM Armenia	FM Micronesia	MG Madagascar	ST Sao Tome and Principe
AN Netherlands Antilles	FO Faroe Islands	MH Marshall Islands	SU Union of Soviet Socialist Republics
AO Angola	FR France	ML Mali	SV El Salvador
AQ Antarctica	FX France, Metropolitan	MM Myanmar	SY Syrian Arab Republic
AR Argentina	GA Gabon	MN Mongolia	SZ Swaziland
AS American Samoa	GB United Kingdom (Great Britain)	MO Macau	TC Turks and Caicos Islands
AT Austria	GD Grenada	MP Northern Mariana Islands	TD Chad
AU Australia	GE Georgia	MQ Martinique	TF French Southern Territories
AW Aruba	GF French Guiana	MR Mauritania	TG Togo
AZ Azerbaijan	GH Ghana	MS Montserrat	TH Thailand
BA Bosnia and Herzegovina	GI Gibraltar	MT Malta	TJ Tajikistan
BB Barbados	GL Greenland	MU Mauritius	TK Tokelau
	GM Gambia	MV Maldives	TM Turkmenistan
BD Bangladesh			
BE Belgium	GN Guinea	MW Malawi	TN Tunisia
0		MW Malawi MX Mexico	TN Tunisia TO Tonga
BE Belgium	GN Guinea		

BI Burundi	GS South Georgia and South Sandwich Is.	NA Namibia	TT Trinidad and Tobago
BJ Benin	GT Guatemala	NC New Caledonia	TV Tuvalu
BM Bermuda	GU Guam	NE Niger	TW Taiwan, Province of China
BN Brunei Darussalam	GW Guinea-Bissau	NF Norfolk Island	TZ Tanzania, United Republic of
BO Bolivia	GY Guyana	NG Nigeria	UA Ukraine
BR Brazil	HK Hong Kong	NI Nicaragua	UG Uganda
BS Bahamas	HM Heard Island & McDonald Islands	NL Netherlands	UM United States Minor Outlying Is
BT Bhutan	HN Honduras	NO Norway	US United States of America
BU Burma	HR Croatia	NP Nepal	UY Uruguay
BV Bouvet Island	HT Haiti	NR Nauru	UZ Uzbekistan
BW Botswana	HU Hungary	NT Neutral Zone	VA Vatican City State
BY Byelorussian SSR	ID Indonesia	NU Niue	VC St. Vincent and the Grenadines
BZ Belize	IE Ireland	NZ New Zealand	VE Venezuela
CA Canada	IL Israel	OM Oman	VG British Virgin Islands
CC Cocos (Keeling) Islands	IN India	PA Panama	VI United States Virgin Islands
CF Central African Republic	IO British Indian Ocean Territory	PE Peru	VN Vietnam
CG Congo	IQ Iraq	PF French Polynesia	VU Vanuatu
CH Switzerland	IR Islamic Republic of Iran	PG Papua New Guinea	WF Wallis and Futuna Islands
Cl Ivory Coast	IS Iceland	PH Philippines	WS Samoa
CK Cook Islands	IT Italy	PK Pakistan	YD Democratic Yemen
CL Chile	JM Jamaica	PL Poland	YE Yemen
CM Cameroon	JO Jordan	PM St. Pierre and Miguelon	YT Mayotte
CN China	JP Japan	PN Pitcairn	YU Yugoslavia
CO Columbia	KE Kenya	PR Puerto Rico	ZA South Africa
CR Costa Rica	KG Kyrgyzstan	PT Portugal	ZM Zambia
CS Czechoslovakia	KH Cambodia (Kampuchea)	PW Palau	ZR Zaire
CU Cuba	Ki Kiribati	PY Paraguay	ZW Zimbabwe
CV Cape Verde	KM Comoros	QA Qatar	ZZ Unknown or unspecified
CX Christmas Island	KN St. Kitts and Nevis	RE Reunion	22 Onknown of unspecified
CY Cyprus	KP Korea, (Democratic People's Rep)	RO Romania	
CZ Czech Republic	KR Korea, Republic of	RS Serbia	
DD German Democratic Republic	KW Kuwait	RU Russian Federation	
DE Germany (Fed. Rep. of Germany)	KY Cayman Islands	RW Rwanda	
DJ Djibouti	KZ Kazakhstan	SA Saudi Arabia	
DK Denmark	LA Lao People's Democratic Republic	SB Solomon Islands	
DM Dominica	LB Lebanon	SC Seychelles	
DO Dominican Republic	LC Saint Lucia	SD Sudan	
DZ Algeria	LI Liechtenstein	SE Sweden	
EC Ecuador	LK Sri Lanka	SG Singapore	
EE Estonia	LR Liberia	SH St. Helena	
EG Egypt	LS Lesotho	SI Slovenia	
EH Western Sahara	LT Lithuania	SJ Svalbard and Jan Mayen Islands	

DATA ELEMENT: Day of Birth	
LENGTH: 2	FORMAT: Numeric; (DD)

#### **DEFINITION:**

Calendar day of birth as designated on the student's legal birth registration. Verify that the Birth Day provided is a valid day (i.e. the maximum number of days in the month entered).

The Day of Birth must be the same as exists for the student in the eScholar Louisiana Secure ID system

**RECORD LAYOUT(S) and POSITION(S):** Demographic (010), Position 92

#### DATA ELEMENT: Dropout Reason Code

·	
LENGTH: 2	FORMAT: Numeric
DEFINITION:	
Primary reason student left school before gradu	uation or matriculation
<ul> <li>experiences other than those of an academic or behavioral nation of a commic reasons: The student left school because of ecomparents to provide suitable clothing.</li> <li>05 - Employment: The student left school to seek or accept emporter or other dependents.</li> <li>06 - UNUSED</li> <li>07 - Failed required test: The student left school because he or required for graduation from high school.</li> <li>08 - Lack of appropriate curriculum: The student left school because he or set and appropriate for his or her needs.</li> <li>09 - Lack of childcare: The student left school because he or set and appropriate for his or her needs.</li> <li>09 - Lack of transportation: The student left school because he or set and appropriate for his school because he or set and appropriate for his student left school because he or set and activities for either him/herself or his/her dependent.</li> <li>11 - Language difficulty: The student left school because he or set and a school because he or she point at the student left school because he or set and a school because he or se</li></ul>	r involuntarily because of problems with behaviors. ause of an active dislike of one or more aspects of his or her school ure. momic reasons such as inability to pay school expenses and inability of aployment, including employment required to support a parent/guardian r she failed a required state or local test. An example would be a test ecause he or she perceived that the curriculum provided in that school he could not find appropriate childcare for a dependent. e or she could not find acceptable transportation to or from school or r she experienced difficulty with the language used in the school. d did not plan to return to school. It he armed forces. ne was needed to help with work at home, including work on a family use of parental encouragement to do so. school because he or she experienced problems with fellow students or because he or she experienced problems with teachers or other school and did not plan to return to school. rictions. tance abuse and/or its consequences.
• Required when <u>Exit Reason</u> = 02 [ <i>Dropped</i>	ntion] and 13 [Transferred to Vocational Technical

DATA ELEMENT: Disability-Related Flag		
LENGTH: 1	FORMAT: Alphanumeric	
DEFINITION:		
This is a Y/N indicator allowing LEA to indicate a student's behavior was determined by an MDR hearing to be related to their disability.		
Notes: An indicator of "N" does not always mean the behavior was not related to their disability. It may mean that no Manifestation Hearing was held.		
<b>RECORD LAYOUT(S) and POSITION(S):</b> Actions and Interventions (092), Position 120		

DATA ELEMENT: Discipline Administered Date		
LENGTH: 8	FORMAT: Numeric; (MMDDYYYY)	
DEFINITION:		
Calendar date on which the discipline was administered		
Notes:		
This field is only used for <u>discipline actions</u> that occur on a single day, such as corporal punishment, TOR, restraints, student reprimand, etc.		
<b>RECORD LAYOUT(S) and POSITION(S):</b> Actions and Interventions (092), Position 66		

DATA ELEMENT: Discipline Return Date	
LENGTH: 8	FORMAT: Numeric; (MMDDYYYY)
DEFINITION:	

The Implementation Date is the Calendar date on which the student is allowed to return to his or her school and/or regular setting after a <u>disciplinary action</u>.

### Notes:

- This field is only used for discipline actions that have durations of time.
- For students expelled through the end of the year, the Discipline Return Date must be the beginning of the following year.
- The Return Date can be before school start date; August 15 (081520xx) is recommended. The year must be the correct starting year.
- Students expelled for one calendar year can have a Discipline Return Date exactly one year later.
- The return date does not need to be an instructional day, but it must be greater than the <u>Discipline Start Date</u>. This will ensure suspensions and expulsions comprise at least one full school day.
- Students may be expelled in excess of a single school year in certain circumstances (for instance 24 calendar months for drug violations and 12 calendar months for weapon violations).
- For suspension records (<u>Action/Intervention Codes</u>, 002, 004 or 006), the Disciplinary Return Date cannot be greater than the last day of school +1. If you need to suspend a student for the last day of school, you can use the last day of school as the start date and the day after as the return date. This will cut down on improper use of suspensions when expulsions are the correct code and for mistakes when incorrect years or months are entered.

**RECORD LAYOUT(S) and POSITION(S):** Actions and Interventions (092), Position 58

DATA ELEMENT: Discipline Start Date		
LENGTH: 8	FORMAT: Numeric; (MMDDYYYY)	
DEFINITION:		
This is the calendar date for the current year on which the disciplinary action begins. A student should be out of school or in the different setting starting on that day.		
Notes:		
This field is only used for discipline actions that have durations of time.		
<ul> <li>For an Out-of-School expulsion (<u>Action/Intervention Code</u>=003), the Discipline Start Date must be the same date as the <u>Exit Date</u>.</li> </ul>		
<ul> <li>Exiting the student is optional for Alternate Site expulsions (<u>Action/Intervention Code</u>=007). If exited, student must be exited to another school in district <u>Exit Reason</u>=08 or to another public school in LA <u>Exit Reason</u>=09 if the alternative center is outside your LEA</li> </ul>		
• A student should not exit school with an In-School expulsion ( <u>Action/Intervention Code</u> =005).		
Discipline Start Date must be an instructional day.		

• Anytime a student is exited with <u>Exit Reason</u>=01 [expelled], there must be an accompanying <u>Actions and Interventions Record (092)</u> with <u>Action/Intervention Code</u>=003. The Discipline Start Date must be the same as the student's <u>Exit Date</u>.

RECORD LAYOUT(S) and POSITION(S): Actions and Interventions (092), Position 50

DATA ELEMENT: Electronic Aggression Flag		
LENGTH: 1	FORMAT: Alphanumeric	
DEFINITION:		
This is a Y/N indicator allowing LEA to show if Event involved text messages, e-mails or other forms of electronic communication such as offensive or threatening messages, rumors, degrading images, or assuming someone else's identity with intent to cause harm.		

# RECORD LAYOUT(S) and POSITION(S):

Student Perpetrator and Instance (091), Position 64; Non-Student Perpetrator and Instance (094), Position 64

DATA ELEMENT: Emotional Aggression Flag		
LENGTH: 1	FORMAT: Alphanumeric	
DEFINITION:		
This is a Y/N indicator allowing LEA to show if Event was emotional in nature.		
<ul> <li>Notes:</li> <li>Some examples of emotional aggression include spreading rumors, excluding from group activities, being forced to do something against their will, and offensive graffiti.</li> </ul>		
RECORD LAYOUT(S) and POSITION(S):		
Student Perpetrator and Instance (091), Position 65; Non-Student Perpetrator and Instance (094), Position 65		

DATA ELEMENT: English Proficiency Code		
FORMAT: Numeric		
d by: and and interpret text nd verbal expressions of the language ritten text with content and format anguage appropriately and effectively		
<ul> <li>Code Values:</li> <li>01 – Fully English Proficient: The student is able to use English to ask questions, to understand dialogue and reading materials, to test ideas, and to interpret what is being presented. Reading, listening, writing, and speaking all contribute to the student's proficiency in the language.</li> <li>02 – Limited English Proficient (LEP): The student has a language background other than English, and the student's proficiency in English is such that the probability of the individual's success in an English-only environment is below that of a successful peer with an English language background.</li> </ul>		
ed English Proficient), then the Limited English Funding ish Proficient), the Limited English Funding Source Code oficiency Code. sh Proficient] their <u>Language Code</u> cannot		
ent/Exit (040), Position 80		

#### DATA ELEMENT: Entry Date

LENGTH: 8	FORMAT: Numeric; (MMDDYYYY)

#### **DEFINITION:**

This is the <u>Calendar</u> date on which a student enters school for the current school year. For most students, the first day of class will be used. For students entering after the first day of class, the actual date entered will be used.

#### Notes:

- For students who enter after the first day of class, the entry date should be the first day they receive full day attendance credit at the site. \*A full day of attendance credit is awarded when the student is present over 50% of the instructional day.
- <u>Entry Date</u> must be an instructional day.
- A student who was registered to show up for class for the start of school or who rolls over from the previous year must still have an entry date as of the first day of school and accrue absences for the days that missed until they show up. These absences must be carried throughout this enrollment unless one of two things occur:
  - The student never shows up, at which point you would remove the absences and exit the student on the first day as a no show.
  - You have determined the student was otherwise enrolled during those first school days (i.e., at another site, out of state, in a non-public or home school setting, etc.)

#### DATA ELEMENT: Entry Reason Code

#### LENGTH: 2

#### FORMAT: Alphanumeric

#### **DEFINITION:**

This code describes the student's entry status when they initially enrolled in school. Every student must be given an entry code for every enrollment. **Code Values**:

E1	<b>Original enrollment within same district</b> - Registered during last school year and includes Preschool, Pre-Kindergarten, and Kindergarten registrants. (NOTE: Includes "rollover" enrollment and those students who move to another school within the same
	district. Entry date must = first day of school.
	• Student entered/enrolled at same site in previous year as C5 (entry from non-public school) and finished the year without
	exiting. On the first day of school for the present year, the student will be entered as E1.
	• Student was enrolled at the middle school in the previous year as 8th grader. Student finished the year without exiting. The student moves (within the same LEA) to the high school (another site). Entry code will be E1.
	• Student is entering Kindergarten and this is student's first enrollment in any Louisiana public school program. For first time
	Preschool, Pre-Kindergarten and Kindergarten students, Entry Code is E1.
E2	Entry (gain) from outside Louisiana - Registered after the last day of the previous school year
	Student's most recent enrollment was in a school outside the state.
	Student moved from outside state and was not enrolled in Louisiana school system in most recent enrollment.
C2	Entry (gain) from another school within the district - Student's prior enrollment was at different school in the LEA.
	Cannot be used on first day of school for students returning to any school in your district that did not exit the previous year.
С3	Entry (gain) from another district within Louisiana - Registered after the last day of the previous school year. Student's most recent enrollment was within a different LEA.
C4	Re-entry into school - Student has not registered at any other public or private school since having exited
~	• Student is exited during the year with Exit Reason 15 – "Exit from grade for reassignment to another grade." Re-enter student
	with Entry Code C4 same date as exit with <u>Exit Reason</u> 15.
	• Student exited during prior school year. Student was not enrolled in public or private school since having exited.
	• Student exited earlier within the current school year. Student was not enrolled in public or private school since having exited.
C5	Entry (gain) from a non-public school within Louisiana - Student's most recent enrollment was in a non-public school.
<b>C6</b>	Entry (gain) from home schooling within Louisiana - Prior to this enrollment, student was in home schooled
C7	Entry (gain) / Other: To be reserved for students not meeting criteria for other entry codes - Use in cases not covered by other entry codes.
C8	Entry only to take GEE (Graduate Exit Exam) or EOC (End of Course Test) - Student last exited public school with Exit Reason 17 – "Completed all Carnegie Units requirements but not GEE/EOC. The student has now passed the GEE/required EOC's. Enter the student with Entry Code C8 and Exit on same day with Exit Reason "04" Graduated
<b>C9</b>	Entry required for Program "DRP001"
A1	<b>Entry under SBESE Academic School Choice Policy</b> - Student is transferring under SBESE Academic School Choice Policy from a school with an LDOE approved plan. Entry date may = first day of school if applicable even if student was not in district last year. (Not for use with the Student Scholarship for Excellence Program)
A2	Entry under SBESE Unsafe School Choice Policy - Student is transferring under SBESE Unsafe School Choice Policy from a school with an LDOE approved plan. Entry date may = first day of school if applicable even if student was not in district last year. (Not for use with the Student Scholarship for Excellence Program)
N1	<b>Disaster Entry from another Public school within Louisiana</b> - Public Louisiana school student from within Louisiana who was displaced at some point in the school year as a result of a Disaster. Disasters include but are not limited to Hurricanes and Flooding. Once an "N" code has been used for a student, it should be used every time the students enter anywhere else for the remainder of the year.
N2	<b>Disaster Entry from a Non- Public school within Louisiana</b> - Non-Public Louisiana school student who was displaced at some point in the school year as a result of a Disaster. Disasters include but are not limited to Hurricanes and Flooding. Once an "N" code has been used for a student, it should be used every time the student enters anywhere else for the remainder of the year.
N3	Disaster Entry from Out of State - Out of State student who was displaced at some point in the school year as a result of a Disaster. Disasters include but are not limited to Hurricanes and Flooding. Once an "N" code has been used for a student, it should be used every time the student enters anywhere else for the remainder of the year.
N4	<b>Disaster Entry from another school within LEA</b> - Public Louisiana school student from another school within the same LEA who was displaced at some point in the school year as a result of a Disaster. Disasters include but are not limited to Hurricanes and Flooding. Once an "N" code has been used for a student, it should be used every time the students enter anywhere else for the remainder of the year. be used every time the student enters anywhere else for the remainder of the year.

DATA ELEMENT: *Ethnicity/Race Flags* 

#### **LENGTH:** 6

#### **FORMAT:** Alphanumeric

#### **DEFINITION:**

Flags used to define the ethnicity/race(s) to which a student belongs.

HispanicLatinoEthnicFlg AmericanIndianOrAlaskanNativeRaceFlg

AsianRaceFlg

- BlackOrAfricanAmericanRaceFlg
- NativeHawaiianOrOtherPacificIslanderRaceFlg
- WhiteRaceFlg

#### Code Values:

#### • Y or N

#### Notes:

- Ethnicity/Race Flags are self-reported. Students may identify themselves as any or all ethnicity/race(s) they choose and need not provide any documentation.
- Ethnicity/Race Flags are required. If a student or parent refuses to select an ethnicity/race the LEA must select for them based on a best guess or from supporting documentation. An example of supporting documentation would be how another LEA reported them in the past.
- The student or guardian may choose at a later date to specify different ethnicity/race(s) for current and future reporting to SIS, however, once SIS is closed for a given year this information for that year cannot be altered.
- Edits
  - At least one flag must equal Y
  - All flags must contain either Y or N

The Ethnicity/Race Flag must be the same as exists for the student in the eScholar Louisiana Secure ID system

**RECORD LAYOUT(S) and POSITION(S):** Demographic (010), Position 118-123

DATA ELEMENT: Ethnicity/Race Flags (Victim)		
LENGTH: 6	FORMAT: Alphanumeric	
DEFINITION:		
Flags used to define the ethnicity/race(s) to which a student belongs. HispanicLatinoEthnicFlg AmericanIndianOrAlaskanNativeRaceFlg AsianRaceFlg BlackOrAfricanAmericanRaceFlg NativeHawaiianOrOtherPacificIsIanderRaceFlg WhiteRaceFlg Code Values: • Y or N		
Notes:		
<ul> <li>Ethnicity/Race Flags (Victim) are self-reported. Victims may identify themselves as any or all ethnicity/race(s) they choose and need not provide any documentation.</li> <li>Ethnicity/Race Flags (Victim) are required. If a Victim refuses to select an ethnicity/race, the LEA must select for them based on a best guess or from supporting documentation. An example of supporting documentation would be how another LEA reported them in the past.</li> <li>The Victim may choose at a later date to specify different ethnicity/race(s) for current and future reporting to SIS; however, once SIS is closed for a given year, this information for that year</li> </ul>		
<ul> <li>reporting to SIS; nowever, once SIS is closed for a given year, this information for that year cannot be altered.</li> <li>At least one flag must equal Y</li> <li>All flags must contain either Y or N</li> </ul>		

RECORD LAYOUT(S) and POSITION(S): Victim (093), Position 52-57

DATA ELEMENT: Event Date		
LENGTH: 8	FORMAT: Numeric; MMDDYYYY	
DEFINITION:		
This is the date of the Event.		
RECORD LAYOUT(S) and POSITION(S): Event (007), Position 34		

### DATA ELEMENT: Exit Date

LENGTH: 8	FORMAT: Numeric; (MMDDYYYY)

#### **DEFINITION:**

This is the date on which the student is determined to have exited the school. This date is the first instructional day the student is not present. If the student leaves during the day, you would exit them on that day only if they are present for less than 50% of that instructional day.

#### Special Notes about Graduates:

End-of-Year high school graduates <u>must be exited on the last day of school.</u> Summer graduates <u>enter</u> and <u>exit</u> on the <u>first day of the following school year</u>. Mid-term graduates should be exited on <u>last instructional day of the semester</u>.

#### Special Notes about MFP Funding Date:

The MFP funding date is October 1 unless:

- October 1 falls on a Saturday; then the reporting and funding date is September 30
- October 1 falls on a Sunday; then the reporting and funding date is October 2.

#### **Other Notes:**

- The exit date must be an instructional day as per your reported school calendar.
- If a student is exited on October 1 (or September 30 or October 2; the current year's MFP funding date), that student will not be included in the MFP membership.
- The exit date is intended to denote those students who exit during a <u>school session</u> only. Students, other than high school graduates, should not be exited from a school simply because a school session ends.
- This rule includes students who transfer to a new school as part of normal promotion procedures.
- When <u>Exit Reason</u> code 15 (Exit from grade for reassignment to another <u>grade</u>) is used, an accompanying enrollment record must be submitted with an entry date equal to the date exited or to the next instructional day with the reassigned grade.
- Holidays and other non-instructional days are not appropriate days on which to exit a student.
- For students exited as a result of a hurricane, students are to be exited on the last day of school before the respective storm.

#### DATA ELEMENT: Exit Reason Code

LENGTH: 2

#### **FORMAT:** Alphanumeric

#### **DEFINITION:**

This is a code indicating why a student no longer attends school or where the student went when they left.

Code	Code Description	Exit Reason Code Documentation Example
01 **	<b>Expelled</b> - Required with <u>Out-of-School Expulsion</u> . Use of this code requires a <u>Discipline Record</u> for the student.	Due process documentation supporting expulsion
02 *	<b>Dropped Out</b> *- Used for students who dropped out. Requires <u>Dropout Reason Code.</u> For students who transferred to the Youth Challenge Schools, Job Corps, or VOA use <u>Exit Reason</u> <u>Code</u> =11.	N/A
03 **	<b>Illness</b> - Student is ill and intends to return to school	Letter from a physician stating the student's date(s) of care written on the doctor office's letterhead with the doctor's original signature
04	<b>Graduated (High School Diploma)</b> - LDOE has received certificate of high school credits. Also includes those students who are "grandfathered" LAA1 graduates (diploma path CD in STS).	Official transcript showing successful completion of requirements
05	GED or HiSet Only - Passed the GED/HiSet exam	LDOE confirmation document. GED Score Report.
06	Certificate of Achievement (Special Education)	Official transcript showing successful completion of requirements
07	<b>Death/Incapacitation</b> - May be used if recovery is not expected and incapacitation is of a nature that makes schooling impossible.	Death Certificate, obituary, or similar form. Signed statement by a physician indicating student's inability to return.
08 *	Transfer To Another Public School Within District	Request for records from the receiving school (or similar form located in the student's cumulative records, signed and dated by the parent/guardian or adult student and an authorized representative of the school). Documentation proving a student was a foreign exchange student.
09 *	Transfer To Public school in Louisiana	Request for records from the receiving school (or similar form located in the student's cumulative records, signed and dated by the parent/guardian or adult student and an authorized representative of the school).
10	Transfer Out Of State or Country	Request for records from the receiving school (or similar form located in the student's cumulative records, signed and dated by the parent/guardian or adult student and an authorized representative of the school). Documentation proving a student was a foreign exchange student.
11 *	Transfer to Adult Education: Transfer out of parish schoolsystem to an adult education center. Use of Dropout ReasonCodeCode is optional. For students who transferred to YouthChallenge Schools, Job Corps, VOA use Dropout ReasonCodeCode22.	N/A
12	Correctional Institution/State Custody (ages under 17 or receiving services)	A signed statement from the sentencing judge, Office of Juvenile Justice, representative of the correctional facility or DSS-Office of Community Services (OCS)
13 *	Transferred to Vocational Technical School: Use of <u>Dropout Reason Code</u> is Optional. NOTE: do not use this exit reason if the student is active in the <u>Options Program</u>	N/A

14	Transferred to Non-public school (must award	Request for records from the receiving school (or similar form
	diplomas, if a high school) Must be on the list of	located in the student's cumulative records, signed and dated
	approved nonpublic schools (except Youth Challenge	by the parent/guardian or adult student and an authorized
	Schools – see Exit Reason Code="11")	representative of the school).
15	Exit For Reassignment To Another Grade - Requires a	Test results, summer school grades or similar forms located in
4.6	second enrollment with entry into new grade	the student's cumulative records supporting the grade change
16	Transferred to Home Study – Must be enrolled in SBESE-Approved Home Study Program.	LDOE Approval letter
17	Completed Carnegie Unit Req; Failed GEE or EOC -	Official transcript showing successful completion of
*	Completed all Carnegie Unit requirements but failed the GEE/EOC	requirements
18	Did Not Return to School Before 10/1 (No Show) -	Does not require documentation
*	<u>Entry Date</u> = <u>Exit Date</u> = First day of school; <u>Entry</u>	
	Reason Code must be E1	
19	Exit from Non-Mandatory Attendance Program - (i.e.,	N/A
	if student already received a GED, diploma or	
	Certificate of Achievement and came back for	
20	vocational training)	School withdrawal form and request for records from the
20 **	Transfer to Early College Admissions Program - Student must be re-entered on the first day of	School withdrawal form and request for records from the College or University and proof of full-time enrollment in an
**	following year as a graduate	academic program.
22	Completer: GED/HiSet and Industry Based Certificate	Official transcript showing successful completion of
22	– Skills Certificate and GED/HiSet	requirements
24	Completer: Industry Based Certification – Skills	Official transcript showing successful completion of
24	Certificate Only	requirements
25	Completer: Local Skills Certificate - Skills Certificate	Official transcript showing successful completion of
	Only [New for 2012/2013]	requirements
27	Exit under SBESE Academic School Choice Policy	SIS record indicating transfer or Request for records from the
		receiving school (or similar form located in the student's
		cumulative records, signed and dated by the parent/guardian or
		adult student and an authorized representative of the school).
28	Exit under SBESE Unsafe School Choice Policy	SIS record indicating transfer or Request for records from the
		receiving school (or similar form located in the student's
		cumulative records, signed and dated by the parent/guardian or
		adult student and an authorized representative of the school).
34	Correctional Institution/State Custody (ages 17 and	A signed statement from the sentencing judge, Office of
*	<b>older)</b> - Student is not known to be receiving services.	Juvenile Justice, representative of the correctional facility or
25	Transferred to LEA-monitored Adult Ed to pursue	DSS-Office of Community Services (OCS)
35 **	<b>GED/HiSet</b> - Student intends to obtain GED/HiSet.	Withdrawal Form signed by student and parent
36	Completer: State Skills Certificate - Skills Certificate	Official transcript showing successful completion of
	Only [New for 2012/2013]	requirements
37	Disaster Exit [New for 2012/2013]	N/A
44	Transferred to Registered Nonpublic School (Not	N/A
	Seeking State Approval) (Beginning 2015-16)	
97 *	Unknown - Student has exited school system and their	Does not require documentation
	status is currently unknown.	
٠	* = Potential Dropout	
-	**= Temporary Exclusion from dropout status. Sti	ident will require a later enrollment
•		
• DOE wil	I perform audits on exit codes usage to ensure districts are maintain	aining the required documentation for student exits showing why a particula
	I perform audits on exit codes usage to ensure districts are mainta ode was used. Legitimate leaver exit codes remove a student fro	
eason co		aining the required documentation for student exits showing why a particula m the graduation cohort calculation. * Refer to <u>Bulletin 111</u> regarding Cohor

DATA ELEMENT: Event ID

<b>LENGTH:</b> 10	FORMAT: Alphanumeric

#### **DEFINITION:**

This is a unique ID to an LEA for a reportable Event. Cannot be blank or contain spaces.

#### Notes:

- Cannot be blank or contain spaces.
- LDOE recommends using numeric sequential numbering for Events such that the first Event would start with 000000001 and go to 9999999999. This will ensure Event numbers don't get reused across years.
- An event is one or more offenses committed by an offender, or group of offenders acting in concert at the same "time" and "location"
- Events that are reported should be both significant to school students or personnel, and of a measurable nature.
- All events are reported by individual sponsors or LEAs.
- While Events may actually take place outside of school hours and sites, and while the individuals involved in an event may span site codes, the Event record should only contain relevant information to the site reporting the Event.
- For most Event records you would expect to see a student victim and/or perpetrator, because this information is being stored on, the Student Information System (SIS) database.
- However, because we are also interested in overall school climate, and keeping victims' identities anonymous, it's possible that some events you may wish to report are not directly relatable to a specific student.
- To get a better grasp on factors that may impact school climate and safety outside of identifiable students, we will allow some events to have records that do not contain identifiable student information.

# RECORD LAYOUT(S) and POSITION(S):

Event (007), Position 9; Student Perpetrator and Instance (091), Position 29; Actions and Interventions 092), Position 29; Victim (093), Position 10; Non-Student Perpetrator and Instance (094), Position 10

#### DATA ELEMENT: Firearms and Explosives Weapons Code

LENGTH: 2	FORMAT: Alphanumeric

#### **DEFINITION:**

This is the code used to denote type of weapon used if Primary Reason Code (Perpetrator) of 13 or 30 is submitted.

#### **Code Values:**

01 – Not used

02 – the frame or receiver of any weapon (including a starter gun) which will or is designed to or may readily be converted to expel a projectile by the action of an explosive

03 - any firearm muffler or firearm silencer

04 – any explosive, incendiary, or poison gas, such as a: bomb; grenade; rocket having a propellant charge of more than four ounces; missile having an explosive or incendiary charge of more than one-quarter ounce; mine; or similar device 05 – any weapon which will, or which may be readily converted to, expel a projectile by the action of an explosive or other propellant, and which has any barrel with a bore of more than one-half inch in diameter

06 – any combination of parts either designed or intended for use in converting any device into any destructive device described in 04 and 05, above, and from which a destructive device may be readily assembled

07 – Handguns

08 – Rifles/shotguns

#### Notes:

• Weapon code required if Primary Reason Code 13 or 30 used.

#### **RECORD LAYOUT(S) and POSITION(S):**

Student Perpetrator and Instance (091), Position 57; Non-Student Perpetrator and Instance (094), Position 56

DATA ELEMENT: First Entry Date (into the United	States)
LENGTH: 8	FORMAT: Numeric; (MMDDYYYY)
<b>DEFINITION:</b> The month, day, and year of a student's initial a	arrival into the U.S. in order to establish residency.
<ul> <li>Notes:</li> <li>Required anytime <u>Country of Birth Code</u> is</li> <li>If <u>Country of Birth Code</u> is "US", this field m</li> <li>Used to determine immigrant counts and in</li> </ul>	nust be left blank.
<b>RECORD LAYOUT(S) and POSITION(S):</b> Demogra	phic (010), Position 110

DATA ELEMENT: Free or Reduced Price Lunch/Breakfast Eligibility

LENGTH: 1	FORMAT: Alphanumeric
<b>DEFINITION:</b> This code indicates whether or not a student is	eligible for free or reduced lunch.

# Code Values:

- $\mathbf{1}-\mathsf{Free}$  meal benefits eligible
- 2 Reduced meal benefits eligible
- <br/>
  <br/>

**NOTE:** Once a student is reported as FREE or REDUCED, their status will remain through EOY.

•	<ul> <li>"1" [Free] – For students identified as Direct cert, DC extended free,</li> <li>Early/Even Start, homeless/migrant/runaway, or Foster Care (maintain official documentation on file )</li> <li><blank> [Ineligible for free-Paid] – All other students.</blank></li> </ul>
	schools utilizing Traditional Free/Reduced Lunch option, report as:
•	"1" [Free] – For students based on currently determined status as Dire
	cert, DC extended free, Early/Even Start, homeless/migrant/runaway, Foster Care (maintain official documentation on file )
	cert, DC extended free, Early/Even Start, homeless/migrant/runaway, Foster Care (maintain official documentation on file ) "1" [Free] – For students as determined by Free/Reduced Lunch Forms
	Foster Care (maintain official documentation on file )

• Refer to Chapter 2: Determining Eligibility Part C: Direct Certification for Assistance Programs in the <u>USDA Eligibility Manual for School Meals 2015</u> from the CNP website

DATA ELEMENT: Gender (Victim)	
LENGTH: 1	FORMAT: Alphanumeric
DEFINITION:	
This is the Victim's gender.	
Code Values:	
M – Male	

DATA ELEMENT: G	irade Level at	Incident Date	
LENGTH: 2			FORMAT: Alphanumeric
DEFINITION:			
This is the grade	e level of the \	/ictim at the time	of Event.
20 – Preschool Serv services and/or dire 24 – Pre-Kindergart particular district. T 25 – Kindergarten	07 – Seventh 08 – Eighth 09 – Ninth 10 – Tenth 11 – Eleventh 12 – Twelfth n – <i>Must be activ</i> rices: Preschool s ect/related services ren: Regular Edu hese students sh	ces, e.g., speech, OT, cation students who nould not have active	cation System (SER). te-approved kindergarten, who are receiving special education PT, etc. – Must be active in the Special Education System (SER). are younger than the age required to enter kindergarten in a
RECORD LAYOUT(	S) and POSITI	ON(S): Victim (0	93), Position 50

DATA ELEMENT: Grade Placement LENGTH: 2 FORMAT: Alphanumeric **DEFINITION:** This is the grade in which a student is currently placed CODE VALUES: **01** – First 02 – Second **03** – Third 04 – Fourth **05** – Fifth **06** – Sixth 07 – Seventh 08 – Eighth **T9** – Transitional Ninth **09** – Ninth **10** – Tenth 11 – Eleventh

**12** – Twelfth

**15** – <u>Infant Program</u>: (Ages Birth to 2 SPED) for infants who are receiving special education services and/or direct/related services, e.g., speech, OT, PT, etc. \**Students must be enrolled in the Special Education SER system to use this grade* 

**20** – <u>Preschool Services:</u> (Ages 3 to 5 SPED) for preschool students, not in a state-approved kindergarten, who are receiving special education services and/or direct/related services, e.g., speech, OT, PT, etc. \* *Students must be enrolled and in the Special Education SER system to use this grade* 

**24** – <u>Pre-Kindergarten</u>: Regular Education students who are younger than the age required to enter kindergarten in a particular district. \**All pre-kindergarten students must have a <u>Pre-Kindergarten Funding</u> <u>Source Code</u>. These students <u>should not</u> have active IEPs in SER.* 

25 – Kindergarten

#### NOTES:

In SIS, use of grades 15 [Infant Program: (Ages Birth to 2 SPED)] and 20 [Preschool Services: (Ages 3 to 5 SPED)] require the student should be active in the Special Education System (SER), receiving services from your LEA and not enrolled in a nonpublic school.

#### DATA ELEMENT: Homeless Indicator

LENGTH: 1

#### FORMAT: Alphanumeric

#### **DEFINITION:**

Indicator used to flag a student as being homeless at some point during their enrollment. Refer to the federal statue below for a more precise definition.

- The McKinney-Vento Homeless Assistance Act defines "homeless children and youth" as individuals who lack a fixed, regular, and adequate nighttime residence. The term includes:
- Children and youth who are:
  - Sharing the housing of other persons due to loss of housing, economic hardship, or a similar reason (sometimes referred to as doubled-up)
  - Living in motels, hotels, trailer parks, or camping grounds due to lack of alternative adequate accommodations
  - Living in emergency or transitional shelters
  - Abandoned in hospitals
  - Awaiting foster care placement
- Children and youth who have a primary nighttime residence that is a public or private place not designed for, or ordinarily used as, a regular sleeping accommodation for human beings
- Children and youth who are living in cars, parks, public spaces, abandoned buildings, substandard housing, bus or train stations, or similar settings; and
- Migratory children who qualify as homeless because they are living in circumstances described above.

#### Code Values:

- 1 Shelters
- 2 Doubled-up (sharing housing with other persons)
- 3 Unsheltered/FEMA (cars, parks, campgrounds without running water/electricity, abandoned building or substandard housing)
- 4 Hotels/Motels

#### Notes:

- This code value may be blank if the child was not considered homeless during their enrollment.
- A child should be flagged as homeless if they meet the definition during a given enrollment. A student moving to another school in your district that was homeless at some point during their enrollment at school number 1 can be flagged as homeless at school number 2 during the same school year.
- Students living in FEMA trailers are considered homeless unless the trailer is located in a trailer park among other large non-FEMA trailers and the parents pay for the utilities and upkeep themselves. You will use code 3, unsheltered, to classify these students as homeless. Note: This means that students living in a FEMA trailer on their parents' property, while the parents are having their house repaired, are also considered homeless.
- Students should be flagged as homeless for the remainder of the school year for every subsequent enrollment even if they no longer meet the homeless criteria.
- If the Homeless Indicator field is not blank, then the <u>Unaccompanied youth</u> flag is supplied by the LEA defining whether a homeless student is considered unaccompanied or not for a given enrollment.
- Students flagged as homeless and unaccompanied for a particular enrollment should be flagged as such for the remainder of the school year for every subsequent enrollment even if they no longer meet the criteria for such designation.

DATA ELEMENT: Homeless Reason Code LENGTH: 2 FORMAT: Alphanumeric **DEFINITION:** The primary reason student is homeless **Code Values:** 01 - Mortgage Foreclosure 02 - Flooding 03 - Hurricane 04 - Tropical Storm 05 - Tornado 06 - Wildfire or Fire **07 –** Man-made Disaster (Major) 99 - Other-i.e., lack of affordable housing, long-term poverty, unemployment or underemployment, lack of affordable health care, mental illness, domestic violence, forced eviction, etc. Notes: If the <u>Homeless Indicator</u> field is not blank, then, this code is supplied by the LEA defining the reason for homelessness for a given enrollment. • If the Homeless Indicator field is blank, then, this code must be blank. Students flagged as homeless for a particular enrollment should be flagged as such ٠ for the remainder of the school year for every subsequent enrollment even if they

RECORD LAYOUT(S) and POSITION(S): Enrollment/Exit (040), Position 95

no longer meet the criteria for such designation.

FORMAT: Alphanumeric

#### **DEFINITION:**

Site code used to route dropouts and attendance information back to a student's "home" site for accountability purposes. This is a required code for Options 3 students (valid prior to 2011/2012) and students attending alternative schools.

#### Notes:

- Home Based sites are schools that actually sent a student to the alternative school or Options 3 program (valid prior to 2011/2012)
- This code value must be blank if the student was not enrolled in an Options 3 program (valid prior to 2011/2012) or at an alternative school.
- Alternative schools are schools with a "routing option" code of 1 or 2 on the accountability table on SPS. Currently, there are no routing options for alternative schools. A student that does not meet FAY will be routed back to the sending school using the home based site code. However, we are still in discussion about alternative school accountability, and there is the possibility that we will have options in the future.
- Home Based Site codes must be valid on SPS, they must be open, and they cannot be another alternative school.
- Options 3 students may be routed to the same school where they are enrolled (valid prior to 2011/2012).
- Routing Codes can cross LEA lines, but we don't expect to route accountability data across LEA lines
- Accountability data for students who are in an alternative setting or options program (valid prior to 2011/2012) for a full year will not be routed, but once a student is enrolled in an alternative setting/school, LEAs will have to submit the Home Based Site Code for every enrollment until the student drops out or completes education experience at the alternative setting/school
- This field will be used in conjunction with EOY data.
- Each LEA has a generic site code that students can be routed to, if a specific home based site cannot be determined, but a specific district can be determined. These site codes are xxx999, where "xxx" is the LEA code and the "999" is the site number. These site codes will also be used for closed schools.
- Questions involving unusual situations (such as when a home based site code cannot be determined or are not applicable) should be directed to the LDOE SIS Coordinator.

DATA ELEMENT: IAP Review Date	
LENGTH: 8	FORMAT: Numeric; (MMDDYYYY)
DEFINITION:	
This is the <u>calendar</u> date for when a student's reviewed	Individual Accommodation Plan (IAP) was
review date for at least 1 year or less	Date or meeting, you do not have an IAP date should be submitted until an updated ed regardless of school year
<b>RECORD LAYOUT(S) and POSITION(S):</b> Section 5	04 Record (130), Position 37

LENGTH: 2	FORMAT: Alphanumeric

#### **DEFINITION:**

This is the code indicating the severity of any injury sustained as a result of the Event.

#### Code Values:

**00** – Nothing significant or visible (Can be used for bullying, harassment victims not requiring counseling or medical treatment, victims of theft, etc.)

**01** – Minor (Cuts, bruises, scrapes not requiring offsite medical attention)

**03** – Intermediate (Serious injury requiring offsite treatment, x-rays, not expected to miss school or work as result)

**05** – Major (Hospitalization, Loss of Consciousness, significant blood loss, expected to miss some school or work but not life-threatening and recovery prognosis high)

- **09** Permanently Debilitating (brain damage, amputation, loss of hearing, sight, mobility)
- 20 Mental Trauma lesser (Requiring some treatment or counseling)
- 21 Mental Trauma greater (Requiring extensive counseling or treatment; debilitating)
- 50 Life-Threatening, ICU, Coma, rehabilitation necessary
- 59 Loss of Life
- **99** Other

#### Notes:

• Select most serious if more than one applies.

**RECORD LAYOUT(S) and POSITION(S):** Victim (093), Position 61

#### DATA ELEMENT: Language Code

LENGTH: 3	FORMAT: Numeric

#### **DEFINITION:**

These codes should be used to represent the dominant (first, home, native, primary) language or dialect that the student uses to communicate. (The list is alphabetical but the most commonly used codes for 2014-15 and 2015-16 are bolded to make locating them easier.)

#### Code Values:

001 Abkhazian	042 Frisian	083 Moldavian	123 Tibetan Bodskad
002 Afan Oromo	043 Galician	084 Mongolian	124 Tigrinya
003 Afar	044 Georgian Kartuli	085 Nauru	125 Tonga
004 Afrikaans	045 German	086 Nepali	126 Tsonga
005 Albanian Shqip	046 Greek	087 Norwegian	127 Turkish
006 Amharic	047 Greenlandic Kalaallisut	088 Occitan	128 Turkmen
007 Arabic	048 Guarani	089 Oriya	129 Twi
008 Armenian Hayeren	049 Gujarati	090 Pashto, Pushto	130 Ukrainian
009 Assamese	050 Hausa	091 Polish	131 Urdu
010 Aymara	051 Hebrew Iwrith	092 Portuguese	132 Uzbek
011 Azerbaijani	052 Hindi	093 Punjabi Panjabi	133 Vietnamese
012 Bashkir	053 Hungarian Magyar	094 Quechua	135 Welsh
013 Basque Euskera	054 Icelandic Islenzk	095 Rhaeto - Romance	136 Wolof
014 Bengali Bangla	055 Indonesian Bahasa Indonesia	096 Romanian	137 Xhosa
015 Bhutani	055 Indonesian Bahasa Indonesia	097 Russian	138 Yiddish; Jiddisch
016 Bihari	058 Inupiak	098 Samoan	139 Yoruba
017 Bislama	059 Irish Gaeilge	099 Sangho	140 Zulu
018 Breton	060 Italian	100 Sanskrit	141 Other
019 Bulgarian	061 Japanese Nihongo	101 Scots Gaelic	
020 Burmese Myanmasa	062 Javanese Bahasa Jawa	102 Serbian Srpski	
021 Byelorussian	063 Kannada	103 Serbo-Croatian	
022 Cambodian Khmer	064 Kashmiri	104 Sesotho	
023 Catalan	065 Kazakh	105 Setswana	
024 Cherokee	066 Kinyarwanda	106 Shona	
025 Chetemacha	067 Kirghiz Kyrgyz	107 Sindhi	
026 Chinese/Cantonese/Mandarin/Zhongwen	068 Kirundi	108 Singhalese	
027 Choctaw	069 Korean Choson-o	109 Siswati	
028 Corsican	070 Kurdish Zimany Kurdy	110 Slovak	
029 Coushatta	071 Laothian Pha Xa Lao	111 Slovenian	
030 Croatian Hrvatski	072 Latin	112 Somali	
031 Czech	073 Latvian, Lettish	113 Spanish	
032 Danish	074 Lingala	114 Sundanese	
033 Dutch Nederlands	075 Lithuanian	115 Swahili	
034 English	076 Macedonian	116 Swedish Svenska	
036 Estonian	077 Malagasy	117 Tagalog	
037 Faroese	078 Malay Bahasa Malaysia	118 Tajik	
038 Farsi (Persian)	079 Malayalam	119 Tamil	
039 Fiji	080 Maltese	120 Tatar	
040 Finnish Suomi	081 Maori	121 Telugu	
041 French	082 Marathi	122 Thai	

DATA ELEMENT: Last 504 Evaluation Date	
LENGTH: 8	FORMAT: Numeric; (MMDDYYYY)
DEFINITION:	
This is the date of student's last 504 evaluation.	
<ul> <li>Notes:</li> <li>Required for <u>504</u> students</li> <li>Should be done every 3 years</li> <li>Once a 504 Evaluation Date is submitted, this date should be submitted until an updated evaluation date applies</li> <li>The last 504 Evaluation Date should be submitted on a yearly basis regardless of school year even if the user has to send a prior year's Evaluation Date</li> </ul>	
RECORD LAYOUT(S) and POSITION(S): Section 504 Record (130), Position 45	

DATA ELEMENT: LEP Funding Source Code (Limited English Proficient)

LENGTH: 2	FORMAT: Numeric

### **DEFINITION:**

Code indicating title of program denoting the primary funding source for instructional language services for students identified as Limited English Proficient (LEP)

### Code Values:

- 01 Title I Basic Program
- 02 Even Start
- 03 Migrant Education
- 04 Special Education
- 05 Vocational Education
- 06 Title VII Bilingual Education, Part B (inactive for school year 2005-2006 and beyond)
- 07 Emergency Immigrant Education Program, Part C
- 08 MFP Only
- 09 8(g) Block Grant
- 10 8(g) Competitive Grant
- 11 Local funding
- 12 Other state programs
- 13 No instructional language program provided
- 14 Title III English Language Acquisition Grant Part A (new for 2005-2006)

### Notes:

- This field must be filled whenever <u>English Proficiency Code</u> = 02[Limited].
- If <u>English Proficiency Code</u> = 01, this field must be left blank.
- SIS will track former LEP students, students identified as having a limited proficiency in English at some point in their school career, for two years following their last reported LEP status. This is done to comply with State and Federal reporting requirements. This tracking will begin in the 2005-2006 school year.
- If students qualify as LEP but refuse LEP services, use code 13.

DATA ELEMENT: Local Educational Agency (LEA) / Sponsor Code

LENGTH: 3

FORMAT: Alphanumeric

### **DEFINITION:**

LDOE assigned codes that define independent, education departments, or schools.

Must always be the same as the submitting Sponsor.

001 - Acadia Parish	050 - St. Martin Parish	368- RSD-Morris Jeff Community School
002 - Allen Parish	051 - St. Mary Parish	369 - RSD-ReNEW-Reinventing Education, Inc.
003 - Ascension Parish	052 - St. Tammany Parish	371 - Shreveport Charter School, Inc.
004 - Assumption Parish	053 - Tangipahoa Parish	373 - RSD-Arise Academy.
005 - Avoyelles Parish	054 - Tensas Parish	374 - RSD-Success Preparatory Academy.
006 - Beauregard Parish	055 - Terrebonne Parish	381 - RSD-Akili Academy of New Orleans
007 - Bienville Parish	056 - Union Parish	382 - RSD-Advocacy for Science and Math Education
008 - Bossier Parish	057 - Vermilion Parish	385 - RSD-New Orleans College Preparatory Academies
009 - Caddo Parish	058 - Vernon Parish	389 - RSD-Pelican Educational Foundation
010 - Calcasieu Parish	059 - Washington Parish	390 - RSD-Dryades YMCA
011 - Caldwell Parish	060 - Webster Parish	393 - RSD-Choice Foundation
012 - Cameron Parish	061 - West Baton Rouge Parish	395 - RSD-Algiers Charter Schools Association (ACSA)
013 - Catahoula Parish	062 - West Carroll Parish	397 - RSD-Institute for Academic Excellence
014 - Claiborne Parish	063 - West Feliciana Parish	398 - RSD-Knowledge is Power Program (KIPP) N.O.
015 - Concordia Parish	064 - Winn Parish	399 - RSD-FirstLine Schools, Inc.
016 - DeSoto Parish	065 - City of Monroe School District	3A5 - RSD-Better Choice Foundation
017 - East Baton Rouge Parish	066 - City of Bogalusa School District	3AP – RSD-Celerity Schools
018 - East Carroll Parish	067 - Zachary Community School District	3AQ – RSD-Baton Rouge University Prep
019 - East Feliciana Parish	068 - City of Baker School District	3B9 – RSD-Friendship Louisiana, Inc.
020 - Evangeline Parish	069 - Central Community School District	W1A - Jefferson Chamber Foundation Academy East
021 - Franklin Parish	101 - Special School District	W1B – Advantage Charter Academy
022 - Grant Parish	300 - RSD-UNO New Beginnings School Found.	W1D Solventage charter School W2A - Tallulah Charter School
023 - Iberia Parish	302- LSMSA	W2A - Willow Charter Academy
024 - Iberville Parish	304 - Louisiana School for the Deaf	W31 – Dr. MLK Charter School for Sci/Tech
025 - Jackson Parish	306 - Louisiana Special Education Center	W31 – DI. MER Charter School Nor Schreen
025 - Jackson Parish	318 - LSU Laboratory School	W32 – Joseph A. Craig Charlet School W33-Lincoln Preparatory School
027 - Jefferson Davis Parish	319 - Southern University Lab School	W34-Laurel Oaks Charter School
	A02 - Office of Juvenile Justice	
028 - Lafayette Parish 029 - Lafourche Parish	321 - New Vision Learning Academy	W35-Apex Collegiate Academy Charter School W36-Smothers Academy Preparatory School
030 - LaSalle Parish	329 - V. B. Glencoe Charter School	W37 – Greater Grace Charter Academy
031 - Lincoln Parish	331 - International School of Louisiana	W3A – Baton Rouge Charter Academy at Mid-City
032 - Livingston Parish	333 - Avoyelles Public Charter School	W3B- Iberville Charter Academy
033 - Madison Parish	334 – New Orleans Center For Creative Arts	W4A - Delta Charter Group
034 - Morehouse Parish	336 – Delhi Charter School	W4B- Lake Charles College Prep
035 - Natchitoches Parish	337 - Belle Chasse Academy, Inc.	W5B- Northeast Claiborne Charter.
036 - Orleans Parish	339 - Milestone SABIS Academy of New Orleans	W6A - Northshore Charter School, Inc.
037 - Ouachita Parish	340 - The MAX Charter School	W6B- Acadiana Renaissance Charter
038 - Plaquemines Parish	341 - D'Arbonne Woods Charter School	W7A - Louisiana Key Academy
039 - Pointe Coupee Parish	342 - School For A New Millennium, Inc.	W7B- Lafayette Renaissance Charter
040 - Rapides Parish	343 - Community School for Apprenticeship Learning	W8A – Impact Charter Elementary.
041 - Red River Parish	344- Voices for International Business & Education	W9A – Vision Academy
042 - Richland Parish	345 - Louisiana Connections Academy	WAG- Louisiana Virtual Charter Academy
043 - Sabine Parish	346 - Lake Charles Charter Academy	WAK - Southwest Louisiana Charter
044 - St. Bernard Parish	348 - New Orleans Military/Maritime Academy	WAL – J. S. Clark Leadership Academy
045 - St. Charles Parish	360 – RSD-Educators for Quality Alternatives	WAR- Tangi Academy
046 - St. Helena Parish	361 - RSD-Crescent Leadership Academy	WAU - Geo Prep Academy of Greater BR
047 - St. James Parish.	363 - RSD-Crescent City Schools	WAV- RSD Democracy Prep
048 - St. John the Baptist Parish	364 - RSD-Comm. Leaders Advocating Student Success	WAW - RSD-Baton Rouge Bridge Academy
049 - St. Landry Parish	367 - RSD-Spirit of Excellence Academy	WAX- RSD-Baton Rouge College Prep

DATA ELEMENT: Local Identification Number		
LENGTH: 9	FORMAT: Alphanumeric	
DEFINITION:		
The used by the local educational authorities as the primary means for identifying students.		
The Local Identification number must be the same as exists for the student in the eScholar Louisiana Secure ID system		
RECORD LAYOUT(S) and POSITION(S): Enrollment/Exit (040), Position 10		

<b>GTH</b> : 2		
	FORMAT: Alphanumeric	
INITION:		
This is the code defining the exact location an Event occurred.		
Code Values:		
01 – Classroom		
02 – Restroom		
03 – Lunchroom		
04 – Hallway		
05 – Playground		
06 – School Bus		
07 – Bus Stop		
B – Parking Lot		
) – Locker Room		
) – Cell Phone		
. – Internet		
12 – On the way to or from School		
13 – At a School sponsored event or activity off school property		
14 – Home 15 – Library		
15 – Library 16 – Gymnasium		
17 - Auditorium		
98 – Offsite Program		
99 – Other		

DATA ELEMENT: Manifestation Hearing Date		
LENGTH: 8	FORMAT: Numeric; MMDDYYYY	
DEFINITION:		
This is the date Manifestation Hearing was held (for SPED students to determine if behavior was related to disability for removals).		
<b>RECORD LAYOUT(S) and POSITION(S):</b> Actions and Interventions (092), Position 112		

DATA ELEMENT: Medical Treatment Flag (Perpetrator)		
LENGTH: 1	FORMAT: Alphanumeric	
DEFINITION:		
This is a Y/N indicator allowing LEA to show if Perpetrator in the Event required offsite medical treatment.		
<ul> <li>Notes:</li> <li>Should submit "N" if perpetrator received minor treatments handled by school nurse, band aids, etc.</li> <li>Should submit "Y" if perpetrator underwent hospitalization for observation, x-rays or treatment by paramedics responding to scene</li> <li>Should submit "Y" if perpetrator received referral by nurse to seek further medical treatment regardless of whether treatment is received</li> </ul>		
RECORD LAYOUT(S) and POSITION(S):		
Student Perpetrator and Instance (091), Position 80; Non-Student Perpetrator and Instance (094), Position 80		

DATA ELEMENT: Medical Treatment Flag (Victim)		
LENGTH: 1	FORMAT: Alphanumeric	
DEFINITION:		
<ul> <li>This is a Y/N indicator allowing LEA to show if Victim in the Event required offsite medical treatment.</li> <li>Notes: <ul> <li>Should submit "N" if victim received minor treatments handled by school nurse, band aids, etc.</li> <li>Should submit "Y" if victim underwent hospitalization for observation, x-rays and treatment by paramedics responding to scene</li> <li>Should submit "Y" if victim received referral by nurse to seek further medical treatment regardless of whether treatment is received</li> </ul> </li> </ul>		
RECORD LAYOUT(S) and POSITION(S): Victim (093), Position 63		

DATA ELEMENT: Military Reside Flag		
LENGTH: 1	FORMAT: Alphanumeric	
DEFINITION:		
This is a Y/N indicator allowing LEA to show if the address is located on a Military base. This is to help direct the funding.		
RECORD LAYOUT(S) and POSITION(S): Address Record (120), Position 124		

## DATA ELEMENT: Minutes Removed

<b>LENGTH:</b> 6	FORMAT: Alphanumeric

### **DEFINITION:**

This is the number of minutes a student was removed from class from their regular setting.

### Notes:

- This field applies to both regular and disabled students, and it applies regardless of whether FAPE was provided for the disabled students.
- Partial and full days will be calculated by using the minutes per day submitted to the Calendar System for a given site or LEA.
- This field must be left padded with zeros so you would show 30 minutes as 000030 and 380 minutes as 000380.
- You can exclude time that would have gone toward lunch, recess and changing class.

### Detention

- Minutes for removal should not be entered for detentions that happen outside of normal hours.
- You would enter zero minutes if the student was not detained for any normal school time; and if there was any overlap, you would indicate that by reporting those minutes of applicable removal time.

## Time Out Room (TOR)

• For TOR, enter as many minutes as there were in the classes the student missed in their normal setting.

### Full Days vs. Partial Days

- For a full day removal, send the minutes based on a full day in your Calendar System.
- You don't need to enter minutes for suspensions or expulsions: but we do not have an edit to prevent entering them. We will base the calculation of a day on minutes in a day submitted in Calendar. You will send minutes for all other removals regardless of whether they were productive removals or not.
- For the partial days involved, put the minutes of instruction missed in their regular setting.
- Most importantly, the 10 day SPED rule calculation will be based on "equivalent" 10 days of removals. For example, if a school goes 380 minutes per day and if the LEA sends 3 full days of suspensions + 1200 minutes of assorted partial day removals = 3 full days (suspensions) + 3.16 (partial days) for a total of 6.16 days of which 6 will be reported.
- Only the reported minutes will go into the calculation regardless of the Discipline Start Date and Discipline Return Date.

RECORD LAYOUT(S) and POSITION(S): Actions and Interventions (092), Position 121

DATA ELEMENT: Non-District Funding Site Flag	
LENGTH: 1	FORMAT: Alphanumeric
DEFINITION:	
This is a Y/N indicator allowing LEA to show if the student attending is in a non-district building. This is to help direct the funding	
This is a Y/N indicator allowing LEA to show if the student attending is in a non-district building. This	

**RECORD LAYOUT(S) and POSITION(S):** Address (120), Position 125

## DATA ELEMENT: Option Code

LENGTH: 1	FORMAT: Alphanumeric

#### **DEFINITION:**

This is a code indicating whether a student has enrolled in a particular program or pathway.

#### Code Values:

#### 1 - Option 1: Expired 2015-16

**4 – Career Diploma Pathway/Track:** Added due to the Career-Track Diploma Law (Act 298, HB 612) approved by the Legislature Spring 2009. Its goal is to keep students who do not plan to attend college from dropping out of high school by steering them into more technical and vocational course work and by relaxing state academic requirements for students entering ninth grade. A grade of 9 – 12 is required when assigning the option 4 code to a student.

**5** - **Student Enrolled in Non-Diploma Bound School or Program** (not previous Connections participant): Added to meet a federal requirement to assign non-diploma bound student's final completion outcome back to their last regular high school. Since the option code lives on the SIS enrollment record, you would code non-Connections, non-diploma bound students as option 5 at the point where they enter the non-diploma program. Students who are pursuing anything other than a diploma, such as a Certificate of Achievement (COA) or GED should be coded as this option 5 code. This would include Marines Institute students, or anyone who is not pursuing a diploma and not previous Connections participants. The key point is that they are no longer working toward a diploma.

**6** - **Student Enrolled in Connections Process**: Added to identify students enrolled in the Connections Process, generally a one-year process for over age students to receive targeted instruction and accelerated remediation aimed at attaining a High School diploma, GED, or State-approved Skills Certificate. Also, 8<sup>th</sup> grade is required when assigning the option code 6 to a student.

**7** - Student Pursuing State-approved Skills Certificate after participation in Connections Process: Added to identify students who pursued a State-approved Skills Certificate after participation in the Connections Process

**8 – Student Pursuing GED after participation in Connections Process**: Added to identify students who pursued a GED after participation in the Connections Process.

#### 9 - LAA1 graduate

#### Notes:

- Students that are exited as 04, graduate, but have the option code 4, Career Diploma Pathway/Track flag, will allow
  us to track students getting their career tech degrees. Likewise, if they drop out after being flagged for this we will be
  able to track them as well.
- A grade of 9 12 is required when assigning the Option 4, Option 5, Option 7 or Option 8 code to a student.
- Grade 8 is required when assigning the Option 6 to a student.
- Grade 11 or 12 is required when assigning the Option 9 to a student

Non-diploma bound students will participate in assessment at their enrolled grade level.

DATA ELEMENT: Other Support Flag		
LENGTH: 1 FORMAT: Alphanumeric		
DEFINITION:		
This is a Y/N indicator allowing LEA to show if Victim received some other measure of support from the LEA to cope with or address the Event.		
RECORD LAYOUT(S) and POSITION(S): Victim (093), Position 60		

DATA ELEMENT: Other Weapons Code				
LENGTH: 2 FORMAT: Alphanumeric				
DEFINITION:				
This is a code used to describe a weapon other the course of the Event.	than an explosive or firearm that was used or found in			
Code Values:				
<ul> <li>03 – Large or dual bladed implement (Sword, machete, s</li> <li>10 – Makeshift Sharp Object (i.e., sharp stick, pencil, com</li> <li>20 – Makeshift Blunt Object (i.e., rocks, stick or board us</li> <li>30 – Substance used as a weapon (i.e., mace, tear gas, ac</li> <li>40 – Gun not described under Firearms and Explosives W</li> </ul>	<ul> <li>includes box cutters if max length is 2.5 inches or more aber, bowie knife, dagger)</li> <li>with pointed end, fork, etc.)</li> <li>ed as club, book, etc.)</li> <li>cid, etc.)</li> <li>Veapons Code (i.e., air gun, BB gun, pellet gun, etc.)</li> <li>apon not previously defined (i.e., nunchaku, crossbow, shiv</li> </ul>			
Notes:				
Weapon code required if Primary Reason C	Code 14, 15 or 31 used			
RECORD LAYOUT(S) and POSITION(S):				
Student Perpetrator and Instance (091), Pos	sition 59;			
Non-Student Perpetrator and Instance (094	). Position 58			

DATA ELEMENT: Parent Contacted Flag (Perpetrator)			
LENGTH: 1 FORMAT: Alphanumeric			
DEFINITION:			
This is a Y/N indicator allowing LEA to show if parent was contacted in regards to Event.			
RECORD LAYOUT(S) and POSITION(S):			
Student Perpetrator and Instance (091), Positic Non-Student Perpetrator and Instance (094), P			

DATA ELEMENT: Parent Contacted Flag (Victim)		
LENGTH: 1 FORMAT: Alphanumeric		
DEFINITION:		
This is a Y/N indicator allowing LEA to show if parent was contacted in regards to Event.		
RECORD LAYOUT(S) and POSITION(S): Victim (093), Position 58		

DATA ELEMENT: Partial First Name	
LENGTH: 1	FORMAT: Alphanumeric
<b>DEFINITION:</b> The first character of the student's first name.	
Notes: Must be A-Z.	
The Partial Student's First Name must be the same as system	s exists for the student in the eScholar Louisiana Secure ID
RECORD LAYOUT(S) and POSITION(S):	

Demographic (010), Position 60

DATA ELEMENT: Partial Last Name			
<b>LENGTH:</b> 3 <b>FORMAT:</b> Alphanumeric			
DEFINITION:			
The first 3 characters of the student's last name.			
<b>Notes:</b> The first 3 characters of the student's last name. The	last name must be at least 1 character (A-Z).		
The Partial Student's Last Name must be the same as system	exists for the student in the eScholar Louisiana Secure ID		
RECORD LAYOUT(S) and POSITION(S):			
Demographic (010), Position 37			

DATA ELEMENT: Perpetrator ID	
LENGTH: 9	FORMAT: Alphanumeric
DEFINITION:	
A unique ID assigned to each Perpetrator for st	ate records.
exists in the eScholar Louisiana Secure ID S	enrolled in another LEA, this identification number
RECORD LAYOUT(S) and POSITION(S):	
Student Perpetrator and Instance (091), Pos Actions and Interventions (092), Position 19 Non-Student Perpetrator and Instance (094	);

# DATA ELEMENT: Perpetrator Type Code LENGTH: 2 **FORMAT:** Alphanumeric **DEFINITION:** This is a code indicating what type of Perpetrator is involved in the Event. Code Values: 01 – Student Enrolled at this Site **02** – Student Enrolled at another Site in LEA than where Event transpired (i.e., cyberbullying may take place with students from one school harassing other students electronically) 03 – Student Enrolled at a nonpublic Site 10 – Teacher or Instructor (includes coaches and band directors) 13 – Non-Instructional Office Staff (Principal, Counselor, secretary, janitor, cafeteria workers, etc.) **15** – Other LEA Employee not assigned to this Site, exclusively 17 – Contractor or Vendor 20 – Parent or legal guardian of enrolled student 21 – Non-Custodial parent of enrolled student 23 – Other Relative of staff or student other than parent of Perpetrator 99 – Other Notes: Most Perpetrators will be students; however, Perpetrators can be offsite visitors, employees, students ٠ from other schools or strangers creating disruptive or dangerous situations on school campuses. Student Perpetrators must contain a student ID but Non-Student Perpetrators will not. This information is being stored on SIS, and most likely coming from local SIS systems; but we do not ٠ record demographics on non-student perpetrator information outside of the perpetrator type code.

- To give an example we may have heard about anecdotally, a non-custodial parent may show up and check a child out of school and flee the state.
- You would be able to report the above as a kidnapping primary reason code with an anonymous (on the state side of the equation) child victim and a non-custodial parent perpetrator.
- Other examples of Events that would not contain identifiable student information could relate to abuse of students by an employee of the school system, gang violence that spills over onto school grounds, a former student selling drugs to current students, vandalism or burglary of school property where non student perpetrators are caught, etc.

## **RECORD LAYOUT(S) and POSITION(S):**

Student Perpetrator and Instance (091), Position 53; Non-Student Perpetrator and Instance (094), Position 52

DATA ELEMENT: Physical Aggression Flag	
LENGTH: 1	FORMAT: Alphanumeric
DEFINITION:	
This is a Y/N indicator allowing LEA to show if	Event had a physical component.
Notes:	
<ul> <li>Some examples of physical components a inappropriate touching.</li> </ul>	re kicking, hitting or pushing, pinching, stalking and
RECORD LAYOUT(S) and POSITION(S):	
Student Perpetrator and Instance (091), Pos	sition 66;
Non-Student Perpetrator and Instance (094	

DATA ELEMENT: Pre-Kindergarten Funding Source Code LENGTH: 2 FORMAT: Alphanumeric **DEFINITION:** Code indicates title of program which denotes the primary funding source for students who are younger than those children eligible to enter kindergarten in a particular district. **Code Values: 01 – Title I** (formerly Chapter 1) 03 - Starting Points 04 – Even Start 05 – 8(g) (Preschool Block or Student Enhancement Block Grant) 06 – Locally Funded 07 – Head Start (4-year-olds) 08 - Head Start (3-year-olds) 09 - LA 4 Program (formerly Early Childhood Development) 10 – REAP Rural Education Achievement Program 11 – EEF Education Excellency Fund 98 – Other Notes: This code is required for Grade Placement Code 24, "Pre-Kindergarten." • This code may be used with Grade Placement Code 20, "Preschool." • Code 02 has been intentionally omitted from the code list. • • LA 4 funding will be determined from SIS starting in 2007-2008. LA 4 funding students need to qualify for free or reduced lunch to qualify for the program unless •

parents are providing funding.

DATA ELEMENT: Physical Evidence Code				
LENGTH: 2	GTH: 2 FORMAT: Alphanumeric			
DEFINITION:				
This is the code indicating the primary source c	of physical evidence of the Event.			
Code Values:				
<b>01</b> – Graffiti				
<b>02</b> – Notes				
<b>03</b> – E-mail				
<b>04</b> – Websites				
<b>05</b> – Video/Audio Tape				
<b>99</b> – Other				
RECORD LAYOUT(S) and POSITION(S):				
Student Perpetrator and Instance (091), Po	osition 70;			
Non-Student Perpetrator and Instance (094), Position 70				

DATA ELEMENT: Primary Reason Code (Event)	
LENGTH: 2	FORMAT: Alphanumeric
<b>DEFINITION:</b> This is the primary reason or most serious offer	nse associated with an Event.
<ul> <li>Notes:</li> <li>You will indicate lesser related participator</li> <li>These are the same codes as the Disciplina</li> </ul>	ry roles on the individual perpetrator records. Iry Action Reason Codes.
Code Values: See <u>Appendix G Primary Infraction/I</u>	Reason Code Definitions
RECORD LAYOUT(S) and POSITION(S): Event (00	07), Position 46

DATA ELEMENT: Primary Reason Code (Perpetrator)			
LENGTH: 2 FORMAT: Alphanumeric			
DEFINITION:			
This is the primary reason or most serious offense associated with a Perpetrator for this Event.			
<ul> <li>Notes:</li> <li>These are the same codes as the Disciplinary Action Reason Codes.</li> </ul>			
Code Values: See <u>Appendix E Primary Infraction</u>	Reason Code Definitions		
RECORD LAYOUT(S) and POSITION(S):			
Student Perpetrator and Instance (091), Pos Non-Student Perpetrator and Instance (094			

## DATA ELEMENT: Prior Education Experience to Kindergarten Code

LENGTH: 2	FORMAT: Alphanumeric

## **DEFINITION:**

Code indicating where the student received at least 6 consecutive months of Prekindergarten experiences prior to entering Kindergarten. This is needed because of one of the critical goals of our Education Reform Plan: 1. Students enter Kindergarten ready to learn. Measure: Percentage of Kindergarteners Meeting Benchmark on DIBELS. If students are not ready to learn by Kindergarten, then, we need to know why by looking at where students received services for PreK.

### Code Values:

### 01 – PUBLIC School Prekindergarten

This code covers all of the prekindergarten classes in public school settings---LA 4, 8(g), Title I, Even Start, EEF, locally and/or federally-funded. Classes in charter schools and self-contained special education preschool classes would also fall under this group.

### 02 – NONPUBLIC Prekindergarten

This code covers state-approved programs located in parochial/faith based settings.

#### 03– LICENSED Childcare

Childcare/day care centers that meet licensing requirements of DCFS

#### 04 – FAMILY DAY CARE HOME PROGRAM

These are programs in which someone keeps a maximum of 6 children under the age of 12 in their home.

#### 05 – HEAD START PROGRAMS

Prekindergarten program operated by a Head Start grantee

#### 06 – TRIBAL SCHOOLS

Prekindergarten programs located in tribal schools

#### 07– HOME

Child did not attend any of the above prekindergarten programs on a regular basis but remained at home with parent or guardian.

### Notes:

- Please be aware that these codes and definitions are subject to change based on further review of data.
- This code is required for <u>Grade Placement Code</u> 25, "Kindergarten."
- For students who repeat Kindergarten, LEAs will use the code indicating where the student received at least 6 consecutive months of Prekindergarten experiences prior to entering Kindergarten the first time.

ENGTH: 6 FORMAT: Alphanum		ric		
EFINITION:				
	quely identifies a program or pathwa e programs in which a student is enr		ord (050) must be s	submitted
Code Value	s:		Grades:	
ASA001	ASAP		Grade 9-12	
COA001	COA Pathway/ Non-Connections	Students	Grade 9-12	
CON001	Connections		Grade 8	
CON002	GED Pathways after participation in Connections		Grade 9-12	
CON003	SASC Pathway after participation in Connections		Grade 9-12	
DRP001	Dropout Recovery Program			
GED001	GED Pathway/ Non-Connections	Students	Grade 9-12	
JAG001	JAG-LA		Grade 6-12	
LSW001	Louisiana Seat Time Waiver			
NTP001	New Tech Program			
SSC001	SASC Pathway for Non-Connection	ons Students	Grade 9-12	
WLI001	World Lang Immersion Learning	(French)		
WLI002	World Lang Immersion Learning	(Spanish)		
WLI003	World Lang Immersion Learning	Chinese)		

DATA ELEMENT: Program Start Date		
LENGTH: 8 FORMAT: Numeric; (XXXXYYYY)		
DEFINITION:		
The calendar date when the student began the Program participation including the first day of school.		
<b>RECORD LAYOUT(S) and POSITION(S):</b> Program Record (050), Position 49		

## DATA ELEMENT: Record Type Code

LENGTH: 3	FORMAT: Alphanumeric

### **DEFINITION:**

The code indicating the record type within the record set.

#### Code Values:

- **010 <u>Demographic Record</u>:** include only one per student
- **040 Enrollment/Exit Record:** include at least one per student (One for each enrollment)
- **050** <u>Program Record</u>: include as many (or no) records, as applicable
- **110 <u>Class Schedule Records</u>**: include at least one per student (PK-12) during Oct. 1 CLASS data collection
- 120 Address Record: include one per student enrolled at certain schools Type 2 Charters, Office of
- Juvenile Justice (A02) LSMSA (302), LSDVI (304), and NOCCA (334) students enrolled full time.
- 130 <u>504 Record</u>: include only one per 504 student
- **007** <u>Event Record</u>: include as many (or no) records, as applicable
- 091 <u>Student Perpetrator and Instance Record</u>: include as many (or no) records, as applicable
- 092 <u>Actions and Interventions Record</u>: include as many (or no) records, as applicable
- **093** <u>Victim Record</u>: include as many (or no) records, as applicable
- 094 Non-Student Perpetrator and Instance Record: include as many (or no) records, as applicable

#### Notes:

- Each time a student's records are submitted, all of their previous records are removed and replaced with the new set. It is imperative that you submit all of a student's records each time you update that student - or their records will be incomplete.
- With an Event Record, you can have separate perpetrators and lesser-related instances of behavior that need to be addressed.
- You could have a fight involving multiple perpetrators as well as numerous witnesses who watched the fight but did nothing to stop or report it, students that prevented teachers from breaking it up, students that described the incident using profanities, and students that refused to return to class or further exacerbated the conflict.

**RECORD LAYOUT(S) and POSITION(S):** Enrollment/Exit (040), Position 7; 504 Record (130), Position 7;

DATA ELEMENT: Reported to Law Enforcement Flag		
LENGTH: 1	FORMAT: Alphanumeric	
DEFINITION:		
This is a Y/N indicator allowing LEA to show if Event was reported to Law Enforcement.		
Notes:		
You would also use this code if you have a police officer at the school that took the student into custody.		
RECORD LAYOUT(S) and POSITION(S):		
Student Perpetrator and Instance (091), Position 77; Non-Student Perpetrator and Instance (094), Position 77		

DATA ELEMENT: Residing Parish Code	
LENGTH: 2	FORMAT: Alphanumeric

## **DEFINITION:**

This is the 2-digit parish/city code of the School District (attendance zone) in which student lives or if student is enrolled in a residential school, the School District in which the legal guardian lives (01-69).

The Residing Parish must be the same as exists for the student in the eScholar Louisiana Secure ID system.

## Code Values:

01Acadia Parish24Iberville Parish47St. James Parish02Allen Parish25Jackson Parish48St. John the Baptist Parish03Ascension Parish26Jefferson Parish49St. Landry Parish04Assumption Parish27Jefferson Davis Parish50St. Martin Parish05Avoyelles Parish28Lafayette Parish51St. Marty Parish06Beauregard Parish29Lafourche Parish52St. Tammany Parish07Bienville Parish30LaSalle Parish53Tangipahoa Parish08Bossier Parish31Lincoln Parish54Tensas Parish09Caddo Parish32Livingston Parish55Terrebonne Parish10Calcasieu Parish33Madison Parish56Union Parish	
03Ascension Parish26Jefferson Parish49St. Landry Parish04Assumption Parish27Jefferson Davis Parish50St. Martin Parish05Avoyelles Parish28Lafayette Parish51St. Mary Parish06Beauregard Parish29Lafourche Parish52St. Tammany Parish07Bienville Parish30LaSalle Parish53Tangipahoa Parish08Bossier Parish31Lincoln Parish54Tensas Parish09Caddo Parish32Livingston Parish55Terrebonne Parish	
04Assumption Parish27Jefferson Davis Parish50St. Martin Parish05Avoyelles Parish28Lafayette Parish51St. Mary Parish06Beauregard Parish29Lafourche Parish52St. Tammany Parish07Bienville Parish30LaSalle Parish53Tangipahoa Parish08Bossier Parish31Lincoln Parish54Tensas Parish09Caddo Parish32Livingston Parish55Terrebonne Parish	
05Avoyelles Parish28Lafayette Parish51St. Mary Parish06Beauregard Parish29Lafourche Parish52St. Tammany Parish07Bienville Parish30LaSalle Parish53Tangipahoa Parish08Bossier Parish31Lincoln Parish54Tensas Parish09Caddo Parish32Livingston Parish55Terrebonne Parish	
06Beauregard Parish29Lafourche Parish52St. Tammany Parish07Bienville Parish30LaSalle Parish53Tangipahoa Parish08Bossier Parish31Lincoln Parish54Tensas Parish09Caddo Parish32Livingston Parish55Terrebonne Parish	
07Bienville Parish30LaSalle Parish53Tangipahoa Parish08Bossier Parish31Lincoln Parish54Tensas Parish09Caddo Parish32Livingston Parish55Terrebonne Parish	
08     Bossier Parish     31     Lincoln Parish     54     Tensas Parish       09     Caddo Parish     32     Livingston Parish     55     Terrebonne Parish	
09     Caddo Parish     32     Livingston Parish     55     Terrebonne Parish	
10     Calcasieu Parish     33     Madison Parish     56     Union Parish	
11     Caldwell Parish     34     Morehouse Parish     57     Vermilion Parish	
12     Cameron Parish     35     Natchitoches Parish     58     Vernon Parish	
13     Catahoula Parish     36     Orleans Parish     59     Washington Parish	
14     Claiborne Parish     37     Ouachita Parish     60     Webster Parish	
15     Concordia Parish     38     Plaquemines Parish     61     West Baton Rouge Parish	
16 DeSoto Parish 39 Pointe Coupee Parish 62 West Carroll Parish	
17East Baton Rouge Parish40Rapides Parish63West Feliciana Parish	
18   East Carroll Parish   41   Red River Parish   64   Winn Parish	
19   East Feliciana Parish   42   Richland Parish   65   City of Monroe School Distribution	rict
20     Evangeline Parish     43     Sabine Parish     66     City of Bogalusa School Dis	strict
21         Franklin Parish         44         St. Bernard Parish         67         Zachary Community School	ol District
22     Grant Parish     45     St. Charles Parish     68     City of Baker School District	ot
23         Iberia Parish         46         St. Helena Parish         69         Central Community School	District

## RECORD LAYOUT(S) and POSITION(S): Address (120), Position 122

DATA ELEMENT: School/ Site Code		
LENGTH: 6	FORMAT: Alphanumeric	
DEFINITION:		
This is the code assigned by the LDOE to the student's home/base school. The code is comprised the three-digit LEA Code plus a three-digit School/Site Code.		
<ul> <li>Special Notes:</li> <li>Infants (Grade Placement Code 15) and Preschool (Grade Placement Code 20) may be assigned the School/Site Code of 700 if that student record is not connected with a particular site.</li> <li>On the Class Schedule Record (110), Site Code refers to the site where the student is actually taking the class.</li> </ul>		

• You cannot report students in grades PK-12 at Central Office Sites (XXX000).

## Notes:

- The Student Information System checks against the Sponsor Site (SPS) database for <u>school/site</u> <u>codes</u>, open/close dates, grade configuration, and the SIS flag that denotes whether the site should submit SIS data.
- The Site Code must be a valid Course Choice Provider when the Class is taught under Course Choice (Distance Learning Code=04)

**RECORD LAYOUT(S) and POSITION(S):** Enrollment/Exit (040), Position 37;

Class Schedule (110), Position 37; Program (050), Position 37 Student Perpetrator and Instance (091), Position 47

DATA ELEMENT: Section 504 Accommodations Flags for Classroom and Statewide Assessments		
LENGTH: 1	FORMAT: Alphanumeric	
<b>DEFINITION:</b> For each of the 9 types of accommodations, identifies whether or not a specific accommodation is needed for a 504 student. Field cannot be blank.		
Code Values: "N" = This accommodation is not needed. "C" = This accommodation is needed in the Cla "B" = This accommodation is needed in BOTH Braille - (pos. 77) Large Print - (pos. 78) Extended Time - (pos. 79) Answers Recorded - (pos. 80) Transferred Answers - (pos. 81) Individual Testing - (pos. 82) Small Group Testing - (pos. 83) Test Read Aloud for Math, Science, or Social St Test Read Aloud for English/Language Arts - (p	the Classroom and for Statewide Assessments. tudies) - (pos. 84)	

RECORD LAYOUT(S) and POSITION(S): Section 504 (130), Positions 77-85

# DATA ELEMENT: Section 504 Disability Category Code LENGTH: 2 FORMAT: Alphanumeric **DEFINITION:** This is the code indicating one or more Section 504 disabilities of a particular student. Code Values: **Characteristics of:** 01 - Dyslexia 02 - Dysgraphia 03 – ADHD 04 - Other Academic/Learning Disability (e.g., Dyscalculia; Central Auditory Processing Disorder) Social/Emotional Characteristics of: 05 - Behavior Disorder 06 - Oppositional Defiant Disorder 07 - Anxiety Disorder 08 - Bipolar Disorder 09 - Asperger's Syndrome/Tourette's Syndrome Medical: 10 - Diabetes/Hypoglycemia/Other Related Disease 11 - Severe Asthma or Other Respiratory 12 - Severe Allergies or Anaphylaxis 13 - Chronic Fatigue Syndrome 14 - Migraine Headaches 15 - Broken (expected 6+ months duration) or Missing Body Part 16 - Eye Abnormality or Vision Impairment 17 - Ear Abnormality or Hearing Impairment 18 - Digestive or Eating Disorder 19 - Bladder Disorder 20 - Neurological Disorder 21 - Circulatory/Endocrine Disorder 22 - Other Syndrome or Rare Disease 23 - Drug-Related Other: 24 - Social/Emotional: Other (one of the above do not apply) 25 - Medical: Other (one of the above do not apply) Notes: Unused are blank: one is required. An LEA must populate the Section 504 Disability #1 - #7 fields sequentially with no blanks in between field values. RECORD LAYOUT(S) and POSITION(S): 504 Record (130), Position 53-76

DATA ELEMENT: Section 504 Services Exit Date		
LENGTH: 8 FORMAT: (MMDDYYYY)		
DEFINITION:		
This is the date on which the student is determined to have exited all 504 services		
RECORD LAYOUT(S) and POSITION(S): 504 Record (130), Position 66		

DATA ELEMENT: Section 504 Services Exit Reason Code	
LENGTH: 2	FORMAT: Alphanumeric
DEFINITION:	
This is a code indicating why a student no longer receives 504 services.	
Code Values:	
<b>01</b> – No Longer Qualifies	
02 – Refuses Services	
03 – Qualifies for IDEA Services	
<b>99</b> – Other	
RECORD LAYOUT(S) and POSITION(S): 504 Record (130), Position 74	

DATA ELEMENT: Secure ID (State ID or Student ID)	
LENGTH: 10 FORMAT: Numeric	
DEFINITION:	
This is a unique id used to identify a specific student. The Secure ID must be the same as exists for the student in the eScholar Louisiana Secure ID system.	

## **RECORD LAYOUT(S) and POSITION(S):** Demographic (010), Position 28

DATA ELEMENT: Secure ID Reassignment		
<b>LENGTH</b> : 10	FORMAT: Numeric	
DEFINITION:		
The Secure ID must be reassigned online via the Student Information System (SIS) update function, using the reassignment field.		
This is an optional field that can be used to update a student's <u>Secure ID</u> when a complete delete/replace file is not possible (collection period is closed).		
Instructions:		
1) First, enter incorrect or retired Secure ID in <u>State ID number</u> field		
<ol><li>Next, enter the Active Secure ID in the reassignment field.</li></ol>		
3) After making these two entries, enter the Active Secure ID on the Enrollment/Exit screen and an		
other records for that student, until it has l	peen validated as correct.	

## A SECURE ID SHOULD BE REASSIGNED IF

 The incorrect or retired Secure ID has been submitted for a student. Students may appear on the Multiple Enrollment Report if they are reported with multiple times with different Secure IDs or if they are reported with the same Secure ID as another student. \*Reassignment of a Secure ID should then be made by the district whose Secure ID number is in error or retired.

### Notes:

- For an open collection period, it is not necessary to use the Secure ID Reassignment function if a complete delete/replace is being done for the student. Simply, insert the Active Secure ID in the <u>State ID</u> field.
- For <u>each</u> closed collection period, use the Secure ID Reassignment feature to update the incorrect or **retired** Secure ID using the reassignment field.
- The original Secure ID should be kept on file at the district until the reassigned identification

## RECORD LAYOUT(S) and POSITION(S): ONLINE: Student, Update, Profile screen

DATA ELEMENT: Serious Injury Resulted Flag		
LENGTH: 1	FORMAT: Alphanumeric	
DEFINITION:		
This is the Y/N indicator allowing LEA to show if a Serious Injury to Perpetrator or Victim resulted from the Event.		
<ul> <li>Notes:</li> <li>Any injury requiring offsite treatment, X-rays, etc. would be considered serious.</li> </ul>		
RECORD LAYOUT(S) and POSITION(S):		
Student Perpetrator and Instance(091), Position 79; Non-Student Perpetrator and Instance (094), Position 79		

LENGTH: 1	FORMAT: Alphanumeric

## **DEFINITION:**

A flag used to determine if homeless students are being served (for students can refuse services).

### Notes:

- If the <u>Homeless Indicator</u> field is not blank, then, this Y/N flag is supplied by the LEA defining whether a homeless student is being served or not for a given enrollment.
- If the Homeless Indicator field is blank, then, this field must be blank.
- Students flagged as homeless for a particular enrollment should be flagged as such for the remainder of the school year for every subsequent enrollment even if they no longer meet the criteria for such designation.

## **Policy Note:**

Families and youth in homeless situations frequently will not identify themselves as such.

This may be due to the stigma and prejudices associated with homelessness or because the youth or family does not recognize that the living situation would be considered a homeless situation under the McKinney-Vento Act. Indeed, most families and youth are likely unaware of the McKinney-Vento Act. Therefore, schools must ensure that families and youth are aware of the Act, who it covers, and what it provides. 42 U.S.C. §§11432(g)(6)(A)(i), (iv). The Act requires school districts to disseminate public notice of the education rights of children and youth in homeless situations where such children and youth receive services, such as schools, family shelters, and soup kitchens. 42 U.S.C. §11432(g)(6)(A)(v). Identification and outreach strategies must be administered sensitively and without stigma, to create an environment in which families, children and youth will be comfortable seeking support. Once a school sensitively and discreetly has explained the rights available under the McKinney-Vento Act, families or youth may choose not to take advantage of McKinney-Vento services, at their discretion. The school district should still count all children and youth who have been identified as homeless in their data collection, even if additional services are not provided.

DATA ELEMENT: Session Year

LENGTH: 8

FORMAT: Numeric; (XXXXYYYY)

### **DEFINITION:**

This code defines the 12-month period of time denoting the **beginning and ending dates** for school accounting purposes. The time period runs from July 1, xxxx through June 30, yyyy.

Example: For July 1, 2016, through June 30, 2017, the school session will be 20162017

## **RECORD LAYOUT(S) and POSITION(S):**

Demographic (010), Position 100; Enrollment/Exit (040), Position 29; Class Schedule (110), Position 29; Address (120), 28; Section 504 Record (130), Position 29; Event (007), Position 20; Student Perpetrator and Instance (091), Position 39; Actions and Interventions (092), Position 39; Victim (093), Position 30; Non-Student Perpetrator and Instance (094), Position 38; Program (050), Position 29

DATA ELEMENT: Sex Code	
LENGTH: 1	FORMAT: Alphanumeric
DEFINITION:	
This the student's gender	
<b>Code Values:</b> M – Male F – Female	
The Sex Code must be the same as exists for the student in the eScholar Louisiana Secure ID system	
RECORD LAYOUT(S) and POSITION(S): Demographic (010), Position 98	

DATA ELEMENT: Site Code (Event)	
LENGTH: 6	FORMAT: Alphanumeric
DEFINITION:	
This is the code assigned by the LDOE describing where the Event took place.	
<ul> <li>Notes:</li> <li>Most reportable Events will take place at a specific school; however, some events can transpire at offsite alternative programs, in virtual space from a student's home in the case of cyber bullying, or contracted offsite stadiums for sporting events.</li> <li>When those Events involved perpetrators from multiple schools in your LEA, you can use the XXX999 site code at the Event level.</li> <li>You will use the specific student's site code for the Perpetrator record.</li> </ul>	
RECORD LAYOUT(S) and POSITION(S): Event (007), Position 28	

DATA ELEMENT: Site Code (Perpetrator)	
LENGTH: 6	FORMAT: Alphanumeric
DEFINITION:	

This is the code assigned by the LDOE describing the site with which the perpetrator is associated. While the Event Record records the site at which the Event took place, the site code on the perpetrator record is the site code a student was enrolled in at the time of the incident.

## Notes:

- If perpetrators come from different schools, you could differentiate that here.
- If the perpetrator is an employee, you can use the site code they were serving in at the time of the Event.
- If the perpetrator is employed at the main School Office, you will use the XXX700 code.
- If the perpetrator is not an employee or student, you will have a <u>Perpetrator Type Code</u> that shows this and you will use the XXX999 site code to indicate this occurred in your LEA but that the perpetrator was not associated with a specific site.

## RECORD LAYOUT(S) and POSITION(S):

Student Perpetrator and Instance (091), Position 46; Non-Student Perpetrator and Instance (094), Position 46

DATA ELEMENT: Site Code (Victim)	
<b>LENGTH:</b> 6	FORMAT: Alphanumeric
<b>DEFINITION:</b> This is the code assigned by the LDOE describing the site with which the victim is associated.	
<ul> <li>Notes:</li> <li>If the victim is neither an employee nor a student, you will have a <u>Victim Type Code</u> that indicates this, and you will use the XXX999 site code to show this happened in your LEA but that the victim was not associated with a particular school.</li> </ul>	
RECORD LAYOUT(S) and POSITION(S): Victim (093), Position 38	

DATA ELEMENT: State	
LENGTH: 2	FORMAT: Alphanumeric
DEFINITION:	
This is the two-letter abbreviation for the state in which the student's physical street address is located.	
Example: LA for Louisiana	
RECORD LAYOUT(S) and POSITION(S): Address (120), Position 120	

DATA ELEMENT: System Indicator	
LENGTH: 3	FORMAT: Alphanumeric
DEFINITION:	
Code used to define the file type being submitted. This code must always be <b>"SIS"</b> for Student Information System records.	
RECORD LAYOUT(S) and POSITION(S):	
Demographic (010), 1; Enrollment/Exit (040), 1; Class Schedule (110), 1; Address (120), 1; Section 504 Record (130), 1; Event (007), 1; Student Perpetrator and Instance (091), 1; Actions and Interventions (092), 1; Victim (093), 1; Non-Student Perpetrator and Instance (094), Position 1	

DATA ELEMENT: Time Code		
LENGTH: 2	FORMAT: Alphanumeric	
DEFINITION:		
This is the code describing the portion of day an Event occurred.		
Code Values:		
<b>01</b> – Before School (but on grounds)		
5	02 – During Class	
<b>03</b> – Between Classes <b>04</b> – After Normal School Hours (while under supervision or at sponsored activity)		
<b>05</b> – In transit (to or from school)		
<b>06</b> – At bus stop or transfer station		
07 – At Extracurricular Event or Assembly (dur	ing normal school hours)	
<b>08</b> – At Recess, club, or free-time period		
<b>09</b> – Homeroom		
<b>10</b> – Breakfast or Lunch		
99 – Outside of school hours and supervision		
RECORD LAYOUT(S) and POSITION(S): Event (007), Position 42		

## DATA ELEMENT: Truancy Flag

LENGTH: 1	FORMAT: Alphanumeric

## **DEFINITION:**

This is a required Y/N flag supplied by the LEA defining whether a student is truant for a given enrollment. Truancy is defined as any student having either 5 unexcused days tardy or 5 unexcused days absent within a school semester per RS 17:233. (e.g., 3 days absent and 2 days tardy should not flag a student as being truant)

## Notes:

- Truancy data beginning with the **2010-2011** school is based on a school semester with school semesters defined as the school year split into 2 equal parts or semesters.
- Truancy data for the **2008-2009** school year and following was based on a month which also consisted of 30 consecutive days at the LEA's discretion.
- Truancy data for the **2004-2005** school year and following was based on a month which consisted of either a calendar month or 4 consecutive weeks at the LEA's discretion.
- <u>Out-of-School Suspensions and Expulsions</u> do not count towards a student being considered truant.
- It should be programmatically flagged based on reported/recorded attendance data, not manually updated or overridden.

RS 17 § 233. Cases of habitual absence or tardiness referred to juvenile or family court; denial or suspension of driving privileges

A. Any student who is a juvenile and who is habitually absent from school or is habitually tardy shall be reported by visiting teachers and supervisors of child welfare and attendance to the family or juvenile court of the parish or city as a truant child, pursuant to the provisions of Chapter 2 of Title VII of the Louisiana Children's Code relative to families in need of services, there to be dealt with in such manner as the court may determine, either by placing the truant in a home or in a public or private institution where school may be provided for the child, or otherwise.

B.(1)(a) A student shall be considered habitually absent or habitually tardy when either condition continues to exist after all reasonable efforts by any school personnel, truancy officer, or other law enforcement personnel have failed to correct the condition after the fifth unexcused absence or fifth unexcused occurrence of being tardy within any school semester.

# DATA ELEMENT: Unaccompanied Youth Flag

LENGTH: 1 FORMAT: Alphanumeric
--------------------------------

# **DEFINITION:**

The term "unaccompanied youth" includes youth in homeless situations who are not in the physical custody of a parent or guardian. Unaccompanied youth include young people who have run away from home, been thrown out of their homes, and/or been abandoned by parents or guardians.

# Notes:

- If the <u>Homeless Indicator</u> field is not blank, then this Y/N flag is supplied by the LEA defining whether a homeless student is considered unaccompanied or not for a given enrollment.
- If the Homeless Indicator field is blank, then this Unaccompanied Youth field must be blank.
- Students flagged as homeless and unaccompanied for a particular enrollment should be flagged as such for the remainder of the school year for every subsequent enrollment even if they no longer meet the criteria for such designation.

RECORD LAYOUT(S) and POSITION(S): Enrollment/Exit (040), Position 94

DATA ELEMENT: Verbal Aggression Flag					
LENGTH: 1 FORMAT: Alphanumeric					
DEFINITION:					
This is a Y/N indicator allowing LEA to show if Event contained a Verbal component such as name- calling, taunting or ridiculing, mocking, making offensive comments, teasing, demeaning comments etc.					

# RECORD LAYOUT(S) and POSITION(S):

Student Perpetrator and Instance (091), Position 67; Non-Student Perpetrator and Instance (094), Position 67

DATA ELEMENT: Victim Type Code	
LENGTH: 2	FORMAT: Alphanumeric
DEFINITION:	

This is the code describing the type of Victim involved in the Event. You will need to use the Victim Type Code to identify if the victim is a student at the school or some other classification of victim.

# **Code Values:**

01 – Student Enrolled at this Site

02 – Student Enrolled at another Site in LEA than where Event transpired or where the Perpetrator attends (i.e., cyber bullying may take place with students from one school harassing other students electronically)

- 03 Student Enrolled at a nonpublic Site
- **10** Teacher or Instructor (includes coaches and band directors)
- **13** Non-Instructional Office Staff (Principal, Counselor, secretary, janitor, cafeteria workers, etc.)
- 15 Other LEA Employee not assigned to this Site, exclusively
- 17 Contractor or Vendor
- 20 Parent or legal guardian of enrolled student
- 21 Non-Custodial parent of enrolled student
- 23 Other Relative of staff or student other than parent of Victim
- 99 Other

# Notes:

Most Victims will be students; however, you can have visitors, relatives, and school personnel • that are the target of theft, vandalism and aggression.

RECORD LAYOUT(S) and POSITION(S): Victim (093), Position 44

DATA ELEMENT: Witness Count					
LENGTH: 2	FORMAT: Numeric				
DEFINITION:					
This is a count of witnesses interviewed in cor	nnection with an Event.				
<ul> <li>Notes:</li> <li>If LEAs are required or permitted to record the specific name(s), they would just send the count for a given Event.</li> <li>This field should be left padded with zero if count is less than 10. For example, a witness count of 2 would be sent as "02"</li> </ul>					
RECORD LAYOUT(S) and POSITION(S):					
Student Perpetrator and Instance (091), Position 68; Non-Student Perpetrator and Instance (094), Position 68					

DATA ELEMENT: Zip Code (Physical)				
LENGTH: 5	FORMAT: Alphanumeric			
DEFINITION:				
This is the 5-dit zip code of the student's legal r	esidence (i.e. guardian's residency).			
Example: 70578				
The Zip Code must be the same as exists for the student in the eScholar Louisiana Secure ID System.				
RECORD LAYOUT(S) and POSITION(S): Address (120), Position 111				

# **APPENDIX C – SIS Extract Files and Reports**

The following are a list of the SIS extract files and reports. Also listed are the run schedules for each. A description of each report and a sample layout can be found following this section.

Extract File/Report Number and Name	Run during: Oct. 1 and Feb. 1 MFP	Run during: Oct. 1 CLASS	Run during: EOY	Run As- Needed
SISF01 Student Extract File				Х
SISF04 Enrollment Derivation Extract				Х
SISF05 LRS Class Data Extract File		Х		Х
SISF06 Student Data Extract File		Х		Х
SISF07 Extract Files (Rosters)				Х
SISF10 Event Table (2012 and Later)				Х
DCF01 Direct Cert Match Files (download from eScholar FTP site)	Х	Х	Х	
SISR01 Membership Roster	Х		Х	
SISR03 Membership Roster Report	Х		Х	
SISR04 Enrollment Count Report	Х	Х	Х	
SISR06 Enrollment Roster Report	Х	Х	Х	
SISR07 Free/Reduced Lunch Enrollment Count	Х	Х	Х	
SISR09 Multiple Enrollment Report	Х	Х	Х	
SISR11 At Risk Count Report	Х	Х	Х	
SISR13 Free/Reduced Lunch Count Report	Х	Х	Х	
SISR19 Option Code Roster Report	Х	Х	Х	
SISR20 Class Detail Report		Х		
SISR21 Class Summary Report		Х		
SISR22 Aggregate Dropout Cleanup Roster	Х		Х	
SISR24 Potential Dropout Roster Report	Х		Х	
SISR25 Preliminary Graduate Roster Report	Х	Х	Х	
SISR26 Enrollment Data Verification Site Level Report	Х	Х	Х	
SISR27 Enrollment Data Verification and LEA Level Report	Х	Х	Х	
SISR31 Discipline Data Verification Site Level Report	Х	Х	Х	
SISR32 Discipline Data Verification LEA Level Reports	Х	Х	Х	
SISR36 LEP Roster Report	Х		Х	
SISR37 Homeless Roster Report	Х	Х	Х	
SISR38 Homeless Summary Report	Х	Х	Х	
SISR39 Truancy Count Roster	Х	Х	Х	
SISR40 Truancy Summary Count	Х	Х	Х	

Extract File/Report Number and Name	Run during: Oct. 1 and Feb. 1	Run during: Oct. 1 CLASS	Run during EOY	Run As- Needed
SISR41 Students Without Class Schedule Roster		Х		
SISR43 HOMELESS Students Not Flagged as Free	Х	Х	Х	
SISR43 Not Flagged as Free File (distributed via Data Management FTP site)	X	X	X	
SISR44 HOMELESS Not Flagged as Free LEA Summary Count	Х	Х	Х	
SISR46 Grade Level Does Not Match SPED Indicator Roster	Х	Х	Х	
SISR47 Grade Level Does Not Match SPED Indicator LEA Summary	Х	Х	Х	
SISR51 PreK Funding LA4 Roster	Х	Х	Х	
SISR52 Data Integrity by SITE		Х		
SISR53 Data Integrity by Class		Х		
SISR56 Grade Level Does Not Match SPED Indicator Roster LIVE	Х			
SISR57 Grade Level Does Not Match SPED Indicator LEA Summary LIVE	Х			
SISR65 Student Address Roster Report	Х	Х	Х	
SISR66 MFP School District Summary Count Report	Х			
SISR70 504 Student Roster	Х	Х	Х	
SISR71 504 Student Summary Count Report	Х	Х	Х	
SISR72 504 Compliance Report	Х	Х	Х	
SISR73 504 Evaluation Management Roster	Х	Х	Х	
SISR74 504 Status in Previous Enrollment Roster	Х	Х	Х	
SISR83 GED Completer's	Х	Х	Х	

# SIS Extract Files

SISF01 Stud	ent File		
	in CSV or fixed-width		record type selected (see below). The data
(1) <i>E</i> (2) <i>F</i>	Beginning School Sess Processing Period (e.g Record Type		
	Student Homeless Report File Even	it	
	D         File Name           SISF01         Student File           SISF04         Enrollment Derivation Extract	Beginning School Session Year: Processing Period:	2014 <b>•</b> Oct. 1 MFP <b>•</b>
	SISF05         LRS Class Data Extract File           SISF06         LRS Student Data Extract File           SISF07         Extract Files (Rosters)           SISF08         Students Exercising Scholarship Choice Extract	Sponsor:	032 Livingston Parish -
	1		<ul> <li>Export Enrollment Record</li> <li>Export Event Discipline Record (Type 091 &amp; 092 records)</li> </ul>
			<ul> <li>Export Class Schedule Record</li> <li>Export Address Record</li> </ul>
			Export 504 Student Record     Export Program Record
			Export All Records      Create Fixed-Width Records
			Create Comma Separated Value Records
		Select the de	Export Reset Page esired information and click 'Export' to create your text file

# SISF04 Enrollment Derivation Extract

**DESCRIPTION:** A file of the SIS Enrollment Derivation student records for the district is created Based on the format requested (CSV or Fixed-width).

To run, select the:

- (1) Beginning School Session Year (e.g., 2014)
- (2) Processing Period (e.g., Oct. 1 MFP)

Student	Homeless Report File Event		
View			
D	File Name		
SISF01	Student File	Beginning School Session Year:	2014 -
SISF04	Enrollment Derivation Extract		
SISF05	LRS Class Data Extract File	Processing Period:	Oct. 1 MFP 🔹
SISF06	LRS Student Data Extract File	<b>6</b>	
SISF07	Extract Files (Rosters)	Sponsor:	032 Livingston Parish 🔻
SISF08	Students Exercising Scholarship Choice Extract		✓ Create Fixed-Width Records
1			Create Fixed-Width Records
			Create Comma Separated Value Records
			Export Reset Page
		Select the de	sired information and click 'Export' to create your text file.

# SISF05 LRS Class Data Extract File

**DESCRIPTION:** A file of the student data represented on the SISR20 LEADS Class Detail Report and SISR21 LEADS Class Summary Report is created. Verify when last derivation was run.

- (1) Beginning School Session Year (e.g., 2014)
- (2) Processing Period (e.g., Oct. 1 MFP)
- (3) *Site*

Student	Homeless Report File Event		
View			
ID	File Name		
SISF01	Student File	Beginning School Session Year:	2014 -
SISF04	Enrollment Derivation Extract		2014
SISF05	LRS Class Data Extract File	Processing Period:	Oct. 1 LEADS
SISF06	LRS Student Data Extract File		
SISF07	Extract Files (Rosters)	Sponsor:	032 Livingston Parish 🔻
SISF08	Students Exercising Scholarship Choice Extract	Site:	All Sites
1			All olda
		Version Number:	1
			✓ Create Comma Separated Value Records
			Count Dave
			Export Reset Page
		Select the de	sired information and click 'Export' to create your text file.
		Select the de	shed mornation and onor Export to create your text me.

#### SISF06 LRS Student Data Extract File

**DESCRIPTION:** For Vocational Ed student rosters, you will have to import student data as well as SISF05 LRS Class Data Extract File and link to it in query. 1 is Version Number, 2 is collection period, V is Vocational for Academic Area Code.

- (1) Beginning School Session Year (e.g., 2014)
- (2) Processing Period (e.g., Oct. 1 MFP)
- (3) *Site*

• •				
ID	File Name			
SISC02	Cohort Student Extract File	Beginning School Session Year:	2013 🔻	
SISC03	Cohort Rates Extract			
SISF01	Student File	Processing Period:	Oct. 1 LEADS	
SISF02	Direct Certification Validation Extract File	Sponsor:	017 East Baton Rouge Parish	
SISF03	Direct Certification Match Extract File			
SISF04	Enrollment Derivation Extract File	Site:	017016 Broadmoor Senior High School	
SISF05	LRS Class Table Extract File			
SISF06	LRS Student Table Extract File	Version Number:	1	
SISF07	Extract Files (Rosters)	version number:		
SISF09	Dropout Extract Roster			
SISF10	Event Records (2012 and later)		Create Comma Separated Value Records	
1				
			Export Reset Page	
		Select the desired information and click 'Export' to create your text file.		
			,,,	

# SISF07 Extract Files (Rosters)

**DESCRIPTION:** A CSV file of student data is created based the record type requested (see below).

- (1) Beginning School Session Year (e.g., 2014)
- (2) Processing Period (e.g., Oct. 1 MFP)
- (3) *Site*
- (4) Record Type

Student	Homeless Report File Event			
View				
D	File Name	Beginning School Session Year:	2014 🔻	
SISF01	Student File			
ISF04	Enrollment Derivation Extract	Processing Period:	Oct. 1 MFP	•
ISF05	LRS Class Data Extract File	Sponsor:	032 Livingston P	arich w
ISF06	LRS Student Data Extract File		052 Livingston P	
SISF07	Extract Files (Rosters) Students Exercising Scholarship	Site:	All Sites	
SISF08	Choice Extract			
		As Of Date:	10/1/2014	
		Export Membership Text File (SISR03)	)	Export Truancy Text File (SISR39)
		Export Enrollment Text File (SISR06)		Export Students Without Class Schedule Text File (SISR41)
		Export Option Code Text File (SISR19	)	Export Not Flagged as Free Lunch Text File (SISR43)
		Export Aggregate Dropout Cleanup Te	xt File (SISR22)	Export Grade Level Does Not Match SPED Indicator Text File (SISR46)
		Export Potential Dropout Text File (SI: 		Export Student Address Text File (SISR65)
		Export Preliminary Graduate Text File	(SISR25)	Export 504 Student Text File (SISR70)
		Export LEP Text File (SISR36)		Export 504 Status In Previous Enrollment Text File (SISR74)
		Export Homeless Text File (SISR37)		Export Aggregated Homeless - Site Level Text File (HOMR25)
			Create Comma	Separated Value Records
			Export	Reset Page
		Select the desi	red information an	id click 'Export' to create your text file.

# SISF10 Event Records (2012 and later)

**DESCRIPTION:** A file of student discipline data is created (record types 007, 093, 094) based the format requested (CSV or Fixed-Width).

- (1) Beginning School Session Year (e.g., 2014)
- (2) Processing Period (e.g., Oct. 1 MFP)
- (3) Record Type
- (4) Format

D     File Name     Beginning School Session Year:     2014     (Must be greater than 2011)       SISC02     Cohort Rates Extract     Processing Period:     Oct. 1 MFP     Image: Control School Session Year:       SISF01     Student File     Direct Certification Validation Extract     Sponsor:     032 Livingston Parish
SISC02     Cohort Student Extract File     Extract       SISC03     Cohort Rates Extract     Processing Period:       Oct. 1 MFP     Student File       SISC04     Dred Certification Validation Extract       Sponsor:     032 Livingeton Parioh
SISF01 Student File  SISF01 Direct Certification Validation Extract Sponsor: 032 Livingston Parich
SISF01 Student File
SISF03 Direct Certification Match Extract File
SISF04 Enrollment Derivation Extract File
SISF05 LRS Class Table Extract File
SISTO EXCLOSING TABLE Extract Tile Export Victim Record (093)
SISF07 Extract Files (Rosters) Export Non Student Perpetrator Record (094)
SISF09 Dropout Extract Roster
SISF10 Event Records (2012 and later) Export All Records (007, 093, 094)
Create Fixed-Width Records
Create Comma Separated Value Records
Export Reset Page
Select the desired information and click 'Export' to create your text file

# DCF01 Direct Certification Match File (distributed via eScholar FTP site)

**DESCRIPTION:** Contains all students enrolled in your LEA for at least one day during the current school year that match the most recent (September, October, January, March, June) food stamp recipient file (SNAP). Any student with at least an 85% match score will be included in the file (matches SNAP data to student PII). This file should be provided to the Food Service Supervisor for importing into the food service software to identify the students who are directly certified for free meal benefits. The file is cumulative (for example the March file will include direct cert students identified from the June 30, September 30, October 31, January 31 or March 31 SNAP files). The file layout for the CSV file is shown below:

SponsorCd ParishCd RecipientSSN RecipientLastName RecipientFirstName RecipientMiddleName RecipientBirthDt HouseholdSsn **HouseholdName** PhysicalStAddr1 PhysicalStAddr2 *PhysicalCityAddr* **PhysicalZipAddr PhysicalStateAddr** MailingStAddr1 MailingStAddr2 MailingCityAddr MailingZipAddr MailingStateAddr *HispanicLatinoEthnicCd* RecipientSexCd *RecipientRaceCd* SiteCd LouisianaSecureID

#### **Food and Nutrition Extract Files and Reports**

# SISR07 Free/Reduced Lunch Enrollment Count

**DESCRIPTION:** By site, includes a count of enrolled students who have been reported as eligible for Free-or Reduced meal benefits.

REPORT: SISR07 RUN DATE: 4/16/2014 CHOREN AND ATE: 4/16/2014 CHOREN AN											/STEM RUN TIME: 1:34:22 PM MENT COUNT 2014										
LEA: 002 Allen Parish																					
		PRE	PRE														NON				
SITE CODE/NAME	INF	SCH	к	ĸ	1	2	3	4	5	6	7	8	9	10	11	12	GR	TOTAL			
002001 Elizabeth High School	0	0	13	18	20	11	21	8	15	12	9	17	15	4	13	8	0	184			
002002 Fairview High School	0	0	11	25	19	19	17	13	14	21	15	24	21	7	12	9	0	227			
002003 Kinder Elementary School	0	6	56	59	85	69	58	60	0	0	0	0	0	0	0	0	0	393			
002004 Kinder High School	0	0	0	0	0	0	0	0	0	0	0	0	63	44	33	28	0	168			
002005 Oakdale Elementary School	0	2	74	102	75	82	74	73	0	0	0	0	0	0	0	0	0	482			
002006 Oakdale High School	0	0	0	0	0	0	0	0	0	0	0	0	55	33	33	40	0	161			
002007 Oakdale Middle School	0	0	0	0	0	0	0	0	76	78	67	71	0	0	0	0	0	292			
002008 Oberlin Elementary School	0	4	12	33	33	34	26	26	19	40	0	0	0	0	0	0	0	227			
002009 Oberlin High School	0	0	0	0	0	0	0	0	0	0	33	36	33	37	24	20	0	183			
002010 Reeves High School	0	1	7	10	16	12	12	14	15	17	13	15	18	14	12	10	0	186			
002015 Kinder Middle School	0	0	0	0	0	0	0	0	49	56	51	66	0	0	0	0	0	222			
TOTAL	0	13	173	247	248	227	208	194	188	224	188	229	205	139	127	115	0	2725			

# SISR13 Free/Reduced Lunch Count Report

**DESCRIPTION:** By site, includes a count of MFP students who have been reported as eligible for Free or Reduced meal benefits.

REPORT: SISR13 RUN DATE: 4/16/2014		LOUISIANA DEPARTMENT OF EDUCATION STUDENT INFORMATION SYSTEM FREE/REDUCED LUNCH MEMBERSHIP COUNT SCHOOL SESSION 2013-2014 10/01/2013 LUNCH CODE(S) 1,2												PAGE: 1 of 1 RUN TIME: 1:41:40 PM							
LEA: 002 Allen Parish																					
		PRE																			
SITE CODE / NAME	INF	SCH	к	1	2	3	4	5	6	7	8	9	10	11	12	TOTAL					
002001 Elizabeth High School	0	0	18	20	11	21	8	15	12	9	17	15	4	13	8	171					
002002 Fairview High School	0	0	25	19	19	17	13	14	21	15	24	21	7	12	9	216					
002003 Kinder Elementary School	0	6	59	85	69	58	60	0	0	0	0	0	0	0	0	337					
002004 Kinder High School	0	0	0	0	0	0	0	0	0	0	0	63	44	33	28	168					
002005 Oakdale Elementary School	0	2	102	75	82	74	73	0	0	0	0	0	0	0	0	408					
002006 Oakdale High School	0	0	0	0	0	0	0	0	0	0	0	55	33	33	40	161					
002007 Oakdale Middle School	0	0	0	0	0	0	0	76	78	67	71	0	0	0	0	292					
002008 Oberlin Elementary School	0	4	33	33	34	26	26	19	40	0	0	0	0	0	0	215					
002009 Oberlin High School	0	0	0	0	0	0	0	0	0	33	36	33	37	24	20	183					
002010 Reeves High School	0	1	10	16	12	12	14	15	17	13	15	18	14	12	10	179					
002015 Kinder Middle School	0	0	0	0	0	0	0	49	56	51	66	0	0	0	0	222					
TOTAL	0	13	247	248	227	208	194	188	224	188	229	205	139	127	115	2552					

#### SISR43 Not Flagged as Free File (distributed via Data Management FTP site)

**DESCRIPTION:** This file will identify all students who have not been flagged in SIS as eligible for free meal benefits according to the most recent <u>DCF01 Direct Cert Match file</u>. The file layout is shown below:

Beginning School Session Year Sponsor Code Louisiana Secure ID Student Partial Last Name Student Partial First Name Student Local ID Site Code Entrv Date Exit Date Free/Reduced Lunch Eligibility Flag

#### SISR43 HOMELESS Not Flagged as Free Student Roster

**DESCRIPTION:** Provides a <u>list of students</u> for the LEA by Site who are Flagged as homeless according to <u>homeless code</u> but not flagged in SIS as eligible for free meal benefits.

REPORT: SISR43 RUN DATE: 11/21/20	14		STUD NOT FLAG	ENT INFOR GGED AS F 10/0	MENT OF EDUCAT RMATION SYSTEM FREE LUNCH ROS 1/2014 SION 2014-2015				RUN TI	PAGE: 1 of 10 ME: 2:33:36 PM	
LEA: 002 Allen Pa SITE: 002001 Eliza											
STUDENT NAME	STATE ID		BIRTH DATE	SEX	RACE/ ETHNICITY	GRADE	ENTRY DATE	FREE/RED CODE	DIRECT CERT	HOMELESS CODE	
TOTAL FOR H	omeless Not Flagged as F	ree Lunch			0						
P	aid, but Direct Certified fo	r Free Lunch			1						
P	educed, but Direct Certifie	d for Erec Lunch			0						

# SISR44 HOMELESS Not Flagged as Free LEA Summary Count

**DESCRIPTION:** Provides a <u>summary count</u> for the LEA of students who are Flagged as homeless according to <u>homeless code</u> but not flagged in SIS as eligible for free meal benefits.

REPORT: \$18844 RUN DATE: \$/\$1/2016	STUDENT INFOR NOT FLAGGED AS FRE 10/0	MENT OF EDUCATION MATION \$'\$TEM E LUNCH LEA SUMMARY 1/2014 SION 2014-2015	PAGE: 1 of 1 RUN TIME: 1:10:00 PM
LEA: 002 Allen Parish			
	Homeless, but not Flagged as Free Lunch	o	
	Paid, but Direct Certified as Free Lunch	11	
	Reduced, but Direct Certified for Free Lunch	9	
TOTAL FOR LEA		20	

L

# **MFP and Enrollment Reports**

# SISR01 Membership Count Report

**DESCRIPTION:** Lists a count of students who are not in grade 24 (PK) and not 22 years old the first day of school

REPORT: SISR01 RUN DATE: 4/16/2014		LOUISIANA DEPARTMENT OF EDUCATION STUDENT INFORMATION SYSTEM STUDENT MEMBERSHIP 10/01/2013 SCHOOL SESSION 2013-2014											PAGE: 1 of 1 RUN TIME: 1:26:15 PM							
LEA: 002 Allen Parish																				
			PRE																	
SITE CODE/NAME		INF	SCH	к	1	2	3	4	5	6	7	8	9	10	11	12	TOTAL			
002001 Elizabeth High School		0	2	29	40	23	38	23	37	30	22	34	28	21	26	17	370			
002002 Fairview High School		0	0	36	36	32	29	22	34	29	34	42	37	23	26	29	409			
002003 Kinder Elementary School		0	10	109	124	104	95	103	0	0	0	0	0	0	0	0	545			
002004 Kinder High School		0	0	0	0	0	0	0	0	0	0	0	111	74	71	62	318			
002005 Oakdale Elementary School		0	5	125	105	110	92	92	0	0	0	0	0	0	0	0	529			
002006 Oakdale High School		0	0	0	0	0	0	0	0	0	0	0	81	66	60	75	282			
002007 Oakdale Middle School		0	0	0	0	0	0	0	98	104	92	97	0	0	0	0	391			
002008 Oberlin Elementary School		0	8	41	48	43	51	43	36	49	0	0	0	0	0	0	319			
002009 Oberlin High School		0	0	0	0	0	0	0	0	0	39	57	47	53	41	43	280			
002010 Reeves High School		0	1	17	22	18	23	14	25	22	26	27	24	21	25	23	288			
002015 Kinder Middle School		0	0	0	0	0	0	0	87	97	80	107	0	0	0	0	371			
	TOTAL	0	26	357	375	330	328	297	317	331	293	364	328	258	249	249	4102			

# SISR03 Membership Roster Report

**DESCRIPTION:** Lists a roster of the students included in *SISR01 Membership Count Report* 

REPORT: SISR03 RUN DATE: 4/16/2014	ST ST	ANA DEPARTME UDENT INFORM/ UDENT MEMBER 10/01/20 SCHOOL SESSIO	SHIP ROSTER	ол			AGE: 1 of 233 TIME: 1:29:19 PM
LEA: 002 Allen Parish SITE: 002001 Elizabeth High School GRADE: 01 FIRST							
STUDENT NAME	ID NUMBER	LOCAL ID	BIRTH DATE	SEX	RACE/ETHNICITY	ENROLL DATE	EXIT DATE

# SISR04 Enrollment Count Report

# **DESCRIPTION:** Lists a count of all enrolled students

		LO	STUD	DENT IN	FORMA	ATION 9 MENT 013	EDUCA SYSTEM COUNT 3-2014	N				PAG RUN	E: Page TIME:	1 of 1 1:31:02	РМ		
LEA: 002 Allen Parish																	
SITE CODE/NAME	INF	PRE SCH	PRE K	к	1	2	3	4	5	6	7	8	9	10	11	12	TOTAL
002001 Elizabeth High School	0	2	23	29	40	23	38	23	37	30	22	34	28	21	26	17	393
002002 Fairview High School	0	0	27	36	36	32	29	22	34	29	34	42	37	23	26	29	436
002003 Kinder Elementary School	0	10	90	109	124	104	95	103	0	0	0	0	0	0	0	0	635
002004 Kinder High School	0	0	0	0	0	0	0	0	0	0	0	0	111	74	71	62	318
002005 Oakdale Elementary School	0	5	89	125	105	110	92	92	0	0	0	0	0	0	0	0	618
002006 Oakdale High School	0	0	0	0	0	0	0	0	0	0	0	0	81	66	60	75	282
002007 Oakdale Middle School	0	0	0	0	0	0	0	0	98	104	92	97	0	0	0	0	391
002008 Oberlin Elementary School	0	8	25	41	48	43	51	43	36	49	0	0	0	0	0	0	344
002009 Oberlin High School	0	0	0	0	0	0	0	0	0	0	39	57	47	53	41	43	280
002010 Reeves High School	0	1	12	17	22	18	23	14	25	22	26	27	24	21	25	23	300
002015 Kinder Middle School	0	0	0	0	0	0	0	0	87	97	80	107	0	0	0	0	371
TOTAL	0	26	266	357	375	330	328	297	317	331	293	364	328	258	249	249	4368
COG Enrollment Roste SCRIPTION: Lists a ro	-			SIANA TUDEN ENROL	DEPAR IT INFO LMENT 10/	TMEN DRMAT F ROST (01/201	T OF E	DUCA (STEM PORT	FION	Enro	ollm	ent	<i>Cοι</i>	int l		PAG	E: Page 1 of 231 NE: 1:33:18 PM

SISR09 Multiple Enrollment Report
-----------------------------------

**DESCRIPTION:** Lists students with overlapping dates of enrollment at more than one site.

- Use this report to fix warning message <u>901 "Student enrolled in another LEA"</u>
- A student cannot be in enrolled at more than one site on any given date (except for Sponsor 101).
- Students may appear on this report if:
  - One district has the student marked as absent when in fact the student has enrolled in another district
  - o A district did not enroll or exit a student on the correct date or in a timely manner
  - A student has been reported with more than 1 Secure ID. A student can only be reported with 1 Secure ID (the Active Secure ID). In this case one of the Secure IDs must be retired and the retired ID must be reassigned to the Active Secure ID.
- When "as of date' is set to **blank**, the report shows all students who are enrolled in two sites simultaneously.
- When the "as of date" is set to the **count date** (usually 10/1 or 2/1), the report shows students who are enrolled on the count date.
  - All students listed will be audited and no initial funding will be allocated for these students.
  - For funding purposes, ensure you are maintaining the proper documentation (attendance records, lunch records, etc.) as proof you can properly claim the student on the count date.

REPORT: SIS RUN DATE: 1			STUE MULT	ENT INF	RTMENT OF EDUCATION ORMATION SYSTEM ROLLMENT REPORT J/01/2014 ESSION 2014-2015			PAGE: Page 1 of 143 RUN TIME: 3:02:39 PM
	Ascension Parish 33 Spanish Lake Primary Sch	ool						
STATE ID	STUDENT NAME	BIRTH DATE	RACE/ ETHNICITY	SITE CD	SITE NAME	GRADE	ENROLL DATE	EXIT DATE

# SISR11 At Risk Count Report

**DESCRIPTION:** Lists a count of students who are Free-Lunch Eligible, Reduced-Lunch Eligible or LEP (Limited English Proficient)

RUN DATE: 4/16/2014			AT RIS	IFORM/ K MEM 10/01/20 SESSIO	BERSH 013	IIP	n						RUN TIM	E: 1:39	.44 FM	
LEA : 002 Allen Parish		PRE														
SITE CODE/NAME	INF	SCH	к	1	2	3	4	5	6	7	8	9	10	11	12	TOTAI
002001 Elizabeth High School	0	0	18	20	11	21	8	15	12	9	17	15	4	13	8	17
002002 Fairview High School	0	0	25	19	19	17	13	14	21	15	24	21	7	12	9	21
002003 Kinder Elementary School	0	6	59	85	69	58	60	0	0	0	0	0	0	0	0	33
002004 Kinder High School	0	0	0	0	0	0	0	0	0	0	0	63	44	33	28	16
002005 Oakdale Elementary School	0	2	102	75	82	74	73	0	0	0	0	0	0	0	0	408
002006 Oakdale High School	0	0	0	0	0	0	0	0	0	0	0	55	33	33	40	16
002007 Oakdale Middle School	0	0	0	0	0	0	0	76	78	67	72	0	0	0	0	293
002008 Oberlin Elementary School	0	4	33	33	34	26	26	19	40	0	0	0	0	0	0	21
002009 Oberlin High School	0	0	0	0	0	0	0	0	0	33	36	33	37	24	20	18
002010 Reeves High School	0	1	10	16	12	12	14	15	17	13	15	18	14	12	10	17
002015 Kinder Middle School	0	0	0	0	0	0	0	49	56	51	66	0	0	0	0	22
TOTAL	0	13	247	248	227	208	194	188	224	188	230	205	139	127	115	255

# **DESCRIPTION:** Lists a roster of students enrolled in the selected Option. • Option 1- 4<sup>th</sup>/8<sup>th</sup> Fail LEAP 21, • Option 3 – Pre-GED Skills Option, • Option 4 – Career Diploma Path, Option 5 - Student Enrolled in Non-Diploma Bound School or Program (not in Options Program), • Option 6 – Student Enrolled in Connections Process, Option 7 - Student Pursuing State-approved Skills Certificate after participation in **Connections Process and/or** • Option 8 – Student Pursuing GED after participation in Connections Process. SISR19 - Option Code Roster Report 2014 Beginning Schl Sess Yr: • Processing Period: Oct. 1 MFP • All Sponsors Sponsor: 10/1/2014 As Of Date: 1 4th/8th Fail LEAP21 Option Cd: 4 Career Diploma path ✓ 5 Non-Diploma Students 6 Connections Process 7 State Skills Cert. 8 GED after Connection Enter your selection criteria and click 'Request this Report' Request this Report LOUISIANA DEPARTMENT OF EDUCATION STUDENT INFORMATION SYSTEM REPORT: SISR19 RUN DATE: 4/16/2014 PAGE: 1 of 33 RUN TIME: 1:53:47 PM OPTION CODE ROSTER SCHOOL SESSION 2013-2014 10/01/2013 OPTION CODE 1,4,5,6,7 LEA: 003 Ascension Parish SITE: 003003 Donaldsonville High School

SISR19 Option Code Roster Report

# SISR26 Enrollment Data Verification Site Level Report SISR27 Enrollment Data Verification and LEA Level Report

**DESCRIPTION:** Reports by site/LEA, with Enrollment by grade at BOY, 10/1 and EOY; Net Gains and Losses; Cumulative Enrollment; Aggregate Days of Enrollment, Absence and Attendance; Average Daily Enrollment and Attendance; Dropouts (all grades); NCES Dropouts (grades 7-12); Graduates; Items at bottom that are marked with an "**X**" need to be reviewed for accuracy

REPORT: SIS DATA AS OF: 11/7/2013 6:4				EN	S	TUDENT INF	ORMATION	SITE LEVEL RE	PORT			R	PAGE: EPORT REQU 4/16/2014 2:	
LEA:														
SITE:		1												
		liment		Ne		Cumul		gregate Days			e Daily		NCES	
Grade	10/1/2013	Beg-Yr	End-Yr	Gain	Loss	Enroll	Enroll	Absence	Attend	Enroll	Attend	Drop	Drop	Grad
01	40	40	40	0	0	40	7,120.0	22.0	7,098.0	40.0	39.9	0.0		0.0
								0.3 %	99.7 %			0.0 %		
2	23	22	23	1	0	23	4,073.0	17.0	4,056.0	22.9	22.8	0.0		0.0
								0.4 %	99.6 %			0.0 %		
3	38	37	38	1	0	39	6,785.0	38.0	6,747.0	38.1	37.9	2.0		0.0
								0.6 %	99.4 %			4.9 %		
14	23	23	23	0	0	23	4,094.0	12.5	4,081.5	23.0	22.9	1.0		0.0
								0.3 %	99.7 %			4.2 %		
5	37	35	37	2	0	37	6,563.0	16.0	6,547.0	36.9	36.8	0.0		0.0
								0.2 %	99.8 %			0.0 %		
8	30	31	30	0	(1)	32	5,359.0	38.5	5,320.5	30.1	29.9	0.0		0.0
								0.7 %	99.3 %			0.0 %		

	TA AS OF: T/2013 6:47:55 AM STUDENT INFORMATION SYSTEM ENROLLMENT DATA VERIFICATION LEA LEVEL REPORT SCHOOL SESSION 2013-2014										PAGE: 1 of 1 REPORT REQUESTED: 4/16/2014 2:05:20 PM			
LEA:														
	Enr	oliment		Ne		Cumul	Ag	gregate Days		Ave	rage Daily		NCES	
Grade	10/01/2013	Beg-Yr	End-Yr	Gain	Loss	Enroll	Enroll	Absence	Attend	Enroll	Attend	Drop	Drop	Grad
01	375	372	375	3	0	383	66,724.0	416.5	66,307.5	374.9	372.5	0.0		0.
								0.6 %	99.4 %			0.0 %		
02	330	329	330	1	0	336	58,777.0	358.0	58,419.0	330.2	328.2	0.0		0.
								0.6 %	99.4 %			0.0 %		
03	328	329	328	0	(1)	339	58,511.0	393.5	58,117.5	328.7	326.5	2.0		0.
								0.7 %	99.3 %			0.6 %		
04	297	300	297	0	(3)	306	52,883.0	321.5	52,561.5	297.1	295.3	2.0		0.
								0.6 %	99.4 %			0.6 %		
05	317	311	317	6	0	323	56,416.0	318.5	56,097.5	316.9	315.2	0.0		0.
								0.6 %	99.4 %			0.0 %		
06	331	321	331	10	0	338	58,794.0	367.0	58,427.0	330.3	328.2	0.0		0.
								0.6 %	99.4 %			0.0 %		
07	293	281	293	12	0	299	52,083.0	394.0	51,689.0	292.6	290.4	1.0	1.0	0.
								0.8 %	99.2 %			0.3 %	0.3 %	
08	364	352	364	12	0	380	64,790.0	520.5	64,269.5	364.0	361.1	1.0	1.0	0.
								0.8 %	99.2 %			0.3 %	0.3 %	
09	328	324	328	4	0	340	58,368.0	620.0	57,748.0	327.9	324.4	2.0	2.0	0.
								1.1 %	98.9 %			0.6 %	0.6 %	
10	258	257	258	1	0	267	45,852.0	418.0	45,434.0	257.6	255.2	2.0	2.0	0.
								0.9 %	99.1 %			0.7 %	0.7 %	
11	249	253	249	0	(4)	255	44,307.0	419.5	43,887.5	248.9	246.6	2.0	2.0	0.
								0.9 %	99.1 %			0.8 %	0.8 %	
12	249	257	249	0	(8)	258	44,427.0	494.0	43,933.0	249.6	246.8	1.0	1.0	0.
								1.1 %	98.9 %			0.4 %	0.4 %	
20	26	25	26	1	0	28	4,612.0	20.5	4,591.5	25.9	25.8	0.0		0.
								0.4 %	99.6 %			0.0 %		
24	266	264	266	2	0	272	47,256.0	385.5	46,870.5	265.5	263.3	0.0		0.
								0.8 %	99.2 %			0.0 %		
25	357	360	357	0	(3)	366	63,675.0	545.5	63,129.5	357.7	354.7	1.0		0.
								0.9 %	99.1 %			0.3 %		
TOTAL	4,368	4,335	4,368	52	(19)	4,486	777,475.0	5,992.5	771,482.5	4,367.8	4,334.2	14.0	9.0	0.
								0.8 %	99.2 %			0.3 %	0.5 %	
TOTAL A	VERAGE DAIL	ENROLL	& ATTEND	EXCLU	E CPAR	ES 45 8 2	0 ===>			4.341.9	4,308.4			

# SISR36 LEP Roster Report

**DESCRIPTION:** Lists a roster of students that have a language background other than English, and the student's proficiency in English is such that the probability of the individual's success in an English-only environment is below that of a successful peer with an English language background.

REPORT: SISR36 RUN DATE: 4/16/2014										
LEA: 002 Allen Parish SITE: 002003 Kinder Elemen	tary School									
STUDENT NAME	STATE ID	BIRTH DATE	SEX	RACE/ ETHNICITY	ENTRY DATE	EXIT DATE	GRADE	LEP FUND	LANGUAGE	

# SISR46 Grade Level Does Not Match SPED Indicator Roster SISR47 Grade Level Does Not Match SPED Indicator & LEA Summary

**DESCRIPTION:** These reports show discrepancies between the two systems, SIS and SER. To be considered active in SPED, the student must meet the conditions on the as-of date:

- Have a current IEP (Do not include Interim IEPs) OR current Services Plan (student had a valid evaluation)
- Must be Receiving Services, No SPED Exit Record
- If students do not have the SPED indicator, you should put them in SIS as grade 24 and when they meet the conditions, then, you can do a grade reassignment entry in SIS as of the date they officially become SPED
- Students should be active in SPED (SER) if submitted in grade 15 or 20 on SIS
- Students should not be active in SPED (SER) if submitted in grade 24 on SIS

REPORT: SISR46 DATA AS OF: 11/7/2013 6:47:55 AM		PAGE: 1 of REPORT REQUESTED 4/16/2014 12:44:14 P						
LEA: 002 Allen Parish								
SITE: 002003 Kinder Eleme	entary School							
STUDENT NAME	STATE ID	LOCAL ID	BIRTH DATE	SEX	RACE/ETHNICITY	GRADE	ENTRY DATE	SPED IND
REPORT: SISR47 DATA AS OF: 11/4/2014 5:00:22 AM	GF	LO	UISIANA DEPARTME STUDENT INFORMA	ATION SYS CIAL ED INE	FEM DICATOR LEA SUMMAR	RY	PAGE: 1 of 1 REPORT REQU 11/20/2014 5:34	ESTED:
LEA: 009 Caddo Parish								
	ol not flagged as Specia	al Ed			14			
Infant / Pre-Scho								
	flagged as Special Ed				1			

# SISR56 Grade Level Does Not Match SPED Indicator Roster and SISR57 Grade Level Does Not Match SPED Indicator LEA Summary

#### **DESCRIPTION:** LIVE versions of SISR46 and SISR47

REPORT: SISR56 RUN DATE: 9/4/2014	STUDENT INFORMATION SYSTE						
LEA: 004 Assumption Parish							
SITE: 004004 Belle Rose Primary S	chool						
REPORT: SISR57 RUN DATE: 9/4/2014	LOUISIANA DEPARTMENT OF EDU STUDENT INFORMATION SYST GRADE LEVEL DOES NOT MATCH SPECIAL ED IND 10/01/2014 SCHOOL SESSION 2014-2019	CATION EM ICATOR LEA SUMMARY	PAGE: 1 of 1 RUN TIME: 12:00:39 PM				
LEA: 004 Assumption Parish							
Infant / Pre-School not flagged as Spe	ecial Ed	9					
Pre-Kindergarten flagged as Special 6	Ed	D					
TOTAL FOR DISTRICT 004 Assumption Par	ish	9					

# SISR31 Discipline Data Verification Site Level Report SISR32 Discipline Data Verification LEA Level Reports

**DESCRIPTION:** Reports that include by site/LEA, the number of students who have had suspensions by grade, Out-of-School and In-School (includes Alternate Site Code); the number of students who have had expulsions by grade, Out-of-School and In-School (includes Alternate Site Code); Items at bottom that are marked with an "**X**" need to be reviewed for accuracy

DATA AS OF: 4/16/2014 5:00:01 A	м		LOUISIANA DEPARTMENT OF EDUCATION STUDENT INFORMATION SYSTEM DISCIPLINE DATA VERIFICATION SITE LEVEL REPORT SCHOOL SESSION 2013-2014								
LEA:											
SITE:											
GRADE	SUSPE IN-SCHOOL	NSIONS OUT-OF-SCHOOL	IN-SCHOOL	OUT-OF-SCHOOL							
	IN-SCHOOL										
03	1	0	0	0.0%							
05	2.4 %	0.0 %	0.0 %	0.0%							
	2.6 %	2.6 %	0.0 %	0.0 %							
06	0	1	0	0							
07	0.0 %	2.8 %	0.0 %	0.0 %							
	4.0 %	0.0 %	0.0 %	0.0 %							
08	2	4	0	0							
09	5.0 %	10.0 %	0.0 %	0.0 %							
	6.9 %	0.0 %	0.0 %	0.0 %							
TOTAL	7	6	0	0							
	1.6 %	1.4 %	0.0 %	0.0 %							
IN-SCHL SUSPEN	ISION WARNING	3% OR MORE:									
IN-SCHL SUSPEN	SION WARNING	LESS THAN 1%:									
	ENSION WARNIN										
OUT-SCHL SUSP	ENSION WARNING	G LESS THAN 1%:									
OUT-SCHL EXPU		LESS THAN 0.5%: X G GREATER THAN 3%: G LESS THAN 0.5%: X									
OUT-SCHL EXPU	ULSIONS WARNING	G GREATER THAN 3%: G LESS THAN 0.5%: X	LOUISIANA DEPARTMENT STUDENT INFORMATIO	ON SYSTEM	PAGE: 1 of 1 REPORT REQUESTED 4/16/2014 2:09:34 PM						
OUT-SCHL EXPU OUT-SCHL EXPU REPORT: SISR DATA AS OF:	ULSIONS WARNING	G GREATER THAN 3%: G LESS THAN 0.5%: X	STUDENT INFORMATIC	ON SYSTEM	REPORT REQUESTED						
OUT-SCHL EXPU OUT-SCHL EXPU REPORT: SISR DATA AS OF: 11/7/2013 6:47:	ULSIONS WARNING	S GREATER THAN 3%: S LESS THAN 0.5%: X DISC	STUDENT INFORMATIO	DN SYSTEM I LEA LEVEL REPORT 0013-2014	REPORT REQUESTED 4/16/2014 2:09:34 PM						
OUT-SCHL EXPU OUT-SCHL EXPU REPORT: SISR DATA AS OF: 11/7/2013 6:47:	ILSIONS WARNING ILSIONS WARNING 132 55 AM	S GREATER THAN 3%: S LESS THAN 0.5%: X DISC SUSPENSIONS	STUDENT INFORMATIO	ON SYSTEM	REPORT REQUESTED 4/16/2014 2:09:34 PM						
OUT-SCHL EXPU OUT-SCHL EXPU REPORT: SISR DATA AS OF: 11/7/2013 6:47: LEA:	ILSIONS WARNING ILSIONS WARNING 132 55 AM	S GREATER THAN 3%: S LESS THAN 0.5%: X DISC SUSPENSIONS	STUDENT INFORMATIO IPLINE DATA VERIFICATION SCHOOL SESSION 2	DN SYSTEM I LEA LEVEL REPORT 1013-2014 EXPULSION	REPORT REQUESTED 4/16/2014 2:09:34 PM						
OUT-SCHL EXPU OUT-SCHL EXPU REPORT: SISR DATA AS OF: 11/7/2013 6:47: LEA: GRADE 02	ILSIONS WARNING ILSIONS WARNING 132 55 AM	S GREATER THAN 3%: G LESS THAN 0.5%: X DISC SUSPENSIONS IN-SCHOOL OUT	STUDENT INFORMATION IPLINE DATA VERIFICATION SCHOOL SESSION 2	DN SYSTEM ILEA LEVEL REPORT 0013-2014 EXPULSION IN-SCHOOL 0.0 %	REPORT REQUESTED 4/16/2014 2:09:34 PM IS OUT-OF-SCHOOL 0.0 %						
OUT-SCHL EXPU OUT-SCHL EXPU REPORT: SISR DATA AS OF: 11/7/2013 6:47: LEA: GRADE	ILSIONS WARNING ILSIONS WARNING 132 55 AM	S GREATER THAN 3%: G LESS THAN 0.5%: X DISC USPENSIONS IN-SCHOOL OUT 0	STUDENT INFORMATION IPLINE DATA VERIFICATION SCHOOL SESSION 2	DN SYSTEM I LEA LEVEL REPORT 0013-2014 EXPULSION IN-SCHOOL 0	REPORT REQUESTED 4/16/2014 2:09:34 PM						
OUT-SCHL EXPU OUT-SCHL EXPU REPORT: SISR DATA AS OF: 11/7/2013 6:47: LEA: GRADE 02	ILSIONS WARNING ILSIONS WARNING 132 55 AM	S GREATER THAN 3%: S LESS THAN 0.5%: X DISC USPENSIONS IN-SCHOOL 0 0 0 0 1 0 3 1	STUDENT INFORMATION IPLINE DATA VERIFICATION SCHOOL SESSION 2 T-OF-SCHOOL 1 0.3 % 1 0.3 % 1	DN SYSTEM I LEA LEVEL REPORT 013-2014 EXPULSION IN-SCHOOL 0 0.0 % 0 0.0 %	REPORT REQUESTED 4/16/2014 2:09:34 PM IS OUT-OF-SCHOOL 0 0.0 % 0 0 0						
OUT-SCHL EXPU OUT-SCHL EXPU REPORT: SISR DATA AS OF: 11/7/2013 6:47: LEA: GRADE 02 03 04	ILSIONS WARNING ILSIONS WARNING 132 55 AM	S GREATER THAN 3%: S LESS THAN 0.5%: X DISC USPENSIONS N-SCHOOL 0 0 0 0 0 1 0 3 % 1 0 3 %	STUDENT INFORMATION IPLINE DATA VERIFICATION SCHOOL SESSION 2 1-OF-SCHOOL 1 0.3 % 1 0.3 %	DN SYSTEM I LEA LEVEL REPORT 0013-2014 EXPULSION IN-SCHOOL 0.0 % 0.0 % 0.0 %	REPORT REQUESTEL 4/16/2014 2:09:34 PM IS OUT-OF-SCHOOL 0 0.0 % 0 0.0 %						
OUT-SCHL EXPU OUT-SCHL EXPU REPORT: SISR DATA AS OF: 11/7/2013 6:47: LEA: GRADE 02 03 04 05	ILSIONS WARNING ILSIONS WARNING 132 55 AM	S GREATER THAN 3%: S LESS THAN 0.5%: X DISC USPENSIONS N-SCHOOL 0 0 0 0 0 1 0 3 % 1 0 3 % 2 5 %	STUDENT INFORMATION SCHOOL SESSION 2 1-OF-SCHOOL 1 0.3 % 1 0.3 % 3 0.9 %	DN SYSTEM I LEA LEVEL REPORT 0013-2014 EXPULSION IN-SCHOOL 0 0.0 % 0 0.0 % 0 0.0 %	REPORT REQUESTEL 4/16/2014 2:09:34 PM OUT-OF-SCHOOL 0 0.0 % 0 0.0 % 0 0.0 %						
OUT-SCHL EXPU OUT-SCHL EXPU REPORT: SISR DATA AS OF: 11/7/2013 6:47: LEA: GRADE 02 03 04	ILSIONS WARNING ILSIONS WARNING 132 55 AM	S GREATER THAN 3%: S LESS THAN 0.5%: X DISC USPENSIONS IN-SCHOOL OUT 0.0% 1.0.3% 1.0.3% 8	STUDENT INFORMATION SCHOOL SESSION 2 T-OF-SCHOOL 1 0.3 % 1 0.3 % 1 0.3 % 3	DN SYSTEM I LEA LEVEL REPORT 013-2014 IN-SCHOOL 0 0.0 % 0.0 % 0.0 % 0.0 %	REPORT REQUESTEL 4/16/2014 2:09:34 PM IS OUT-OF-SCHOOL 0 0.0 % 0 0.0 % 0 0 0.0 %						
OUT-SCHL EXPU OUT-SCHL EXPU REPORT: SISF DATA AS OF: 11/7/2013 6:47: LEA: GRADE 02 03 04 05	ILSIONS WARNING ILSIONS WARNING 132 55 AM	S GREATER THAN 3%: S LESS THAN 0.5%: X DISC USPENSIONS IN-SCHOOL 0 0 0 0 0 0 0 0 0 0 0 0 0	STUDENT INFORMATIC IPLINE DATA VERIFICATION SCHOOL SESSION 2 1-OF-SCHOOL 1 0.3 % 1 0.3 % 1 0.3 % 1 0.3 % 1 0.3 % 1 0.3 % 1 0.9 % 16 4.8 %	DN SYSTEM ILEA LEVEL REPORT 0013-2014 EXPULSION IN-SCHOOL 0 0.0 % 0 0.0 % 0 0.0 % 0 0.0 % 0 0.0 % 0 0.0 % 0 0.0 % 0 0.0 % 0 0.0 %	REPORT REQUESTED 4/16/2014 2:09:34 PM IS OUT-OF-SCHOOL 0 0.0 % 0 0.0 % 0 0.0 % 0 0.0 % 0 0 0.0 % 0 0 0 0 0 0 0 0 0 0 0 0 0						
OUT-SCHL EXPU OUT-SCHL EXPU REPORT: SISR DATA AS OF: 11/7/2013 6:47: LEA: GRADE 02 03 04 05 06	ILSIONS WARNING ILSIONS WARNING 132 55 AM	S GREATER THAN 3%: S LESS THAN 0.5%: X DISC USPENSIONS N-SCHOOL 0 0 0 0 0 1 0 3 % 1 0 3 % 1 0 3 % 1 0 3 % 1 0 3 % 1 0 3 % 1 0 3 % 1 0 3 % 1 0 3 % 1 0 0 0 0 0 0 0 0 0 0 0 0 0	STUDENT INFORMATION SCHOOL SESSION 2 1-OF-SCHOOL 1 0.3 % 1 0.3 % 1 0.8 % 1 0.9 % 1 0.8 % 1 0.9 % 1 0	DN SYSTEM I LEA LEVEL REPORT 0013-2014 IN-SCHOOL 0 0.0 % 0.0 % 0.0 % 0.0 % 0.0 %	REPORT REQUESTEL 4/16/2014 2:09:34 PM IS OUT-OF-SCHOOL 0 0.0 % 0 0.0 % 0 0.0 % 0 0.0 %						
OUT-SCHL EXPU OUT-SCHL EXPU REPORT: SISR DATA AS OF: 11/7/2013 6:47: LEA: GRADE 02 03 04 05 06 07 08	ILSIONS WARNING ILSIONS WARNING 132 55 AM	S GREATER THAN 3%: G LESS THAN 0.5%: X DISC SUSPENSIONS IN-SCHOOL OUT 0 0.0% 1 0.3% 2.5% 12 3.6% 14 4.7% 16 4.2%	STUDENT INFORMATIC IPLINE DATA VERIFICATION SCHOOL SESSION 2 1 0.3 % 1 0.3 % 1 0.2 % 1 0.5 % 1.5 %% 1.5 %% 1.5 %% 1.5 %%1.5 %% 1.5 %%%%%%%%%%%%%%%%%%%%%%%%%%%%%%%%%%%%	DN SYSTEM I LEA LEVEL REPORT 0013-2014 IN-SCHOOL 0 0.0 % 0.0 % 0.0 % 0.0 % 0.0 % 0.0 % 0.0 % 0.0 % 0.0 %	REPORT REQUESTEL 4/16/2014 2:09:34 PM IS OUT-OF-SCHOOL 0 0.0 % 0 0.0 % 0 0 0 0 0 0 0 0 0 0 0 0 0						
OUT-SCHL EXPU OUT-SCHL EXPU REPORT: SISF DATA AS OF: 11/7/2013 6:47: LEA: GRADE 02 03 04 05 06 07	ILSIONS WARNING ILSIONS WARNING 132 55 AM	S GREATER THAN 3%: S LESS THAN 0.5%: X DISC USPENSIONS IN-SCHOOL OUT 0.0% 1 0.3% 1 0.3% 1 0.3% 8 2.5% 12 3.6% 14 4.7% 16 4.2% 23	STUDENT INFORMATIC IPLINE DATA VERIFICATION SCHOOL SESSION 2 1-OF-SCHOOL 1 0.3 % 1 0.3 % 1 0.5 % 1.5 %% 1.5 %% 1.5 %% 1.5 %%1.5 %% 1.5 %%%%%%%%%%%%%%%%%%%%%%%%%%%%%%%%%%%%	DN SYSTEM I LEA LEVEL REPORT 0013-2014 IN-SCHOOL 0 0.0 % 0 0.0 % 0 0 0.0 % 0 0.0 % 0 0 0.0 % 0 0.0 % 0.0 % 0.0 % 0.0 % 0.0 % 0 0.0 % 0.0 % 0 % 0.0 % 0 0.0	REPORT REQUESTEL 4/16/2014 2:09:34 PM IS OUT-OF-SCHOOL 0 0.0 % 0 0.0 % 0 0.0 % 0 0.0 % 0 0.0 % 0 0.0 % 0 0 0.0 % 0 0 0 0 0 0 0 0 0 0 0 0 0						
OUT-SCHL EXPU OUT-SCHL EXPU REPORT: SISR DATA AS OF: 11/7/2013 6:47: LEA: GRADE 02 03 04 05 06 07 08	ILSIONS WARNING ILSIONS WARNING 132 55 AM	S GREATER THAN 3%: S LESS THAN 0.5%: X DISC USPENSIONS IN-SCHOOL OUT 0.0% 1 0.3% 1 0.3% 8 2.5% 12 3.6% 14 4.7% 16 4.2% 23 6.8% 18	STUDENT INFORMATIC IPLINE DATA VERIFICATION SCHOOL SESSION 2 1-OF-SCHOOL 1 0.3 % 1 0.3 % 3 0.9 % 16 4.8 % 15 5.0 % 16 4.2 % 7 2.1 % 5	DN SYSTEM I LEA LEVEL REPORT 0013-2014 IN-SCHOOL 0 0.0 % 0 0.0 % 0.0 %	REPORT REQUESTEL 4/16/2014 2:09:34 PM IS OUT-OF-SCHOOL 0 0.0 % 0 0.0 % 0 0.0 % 0 0.0 % 0 0.0 % 0 0.0 % 0 0.0 % 0 0.0 % 0 0 0.0 % 0 0 0.0 % 0 0 0 0 0 0 0 0 0 0 0 0 0						
OUT-SCHL EXPU OUT-SCHL EXPU REPORT: SISR DATA AS OF: 11/7/2013 6:47: LEA: GRADE 02 03 04 05 06 07 08 09	ILSIONS WARNING ILSIONS WARNING 132 55 AM	S GREATER THAN 3%: G LESS THAN 0.5%: X DISC SUSPENSIONS IN-SCHOOL OUT 0 0.0% 1 0.3% 1 0.3% 1 0.3% 12 3.8% 14 4.7% 16 4.2% 23 0.8%	STUDENT INFORMATIC IPLINE DATA VERIFICATION SCHOOL SESSION 2 1 0.3 % 1 0.3 % 1 0.5 % 1.5 %% 1.5 %% 1.5 %% 1.5 %%1.5 %% 1.5 %%%%%%%%%%%%%%%%%%%%%%%%%%%%%%%%%%%%	DN SYSTEM I LEA LEVEL REPORT 0013-2014 IN-SCHOOL 0 0.0 % 0.0 % 0.0 % 0.0 % 0.0 % 0.0 % 0.0 % 0.0 % 0.0 % 0.0 %	REPORT REQUESTEL 4/16/2014 2:09:34 PM IS OUT-OF-SCHOOL 0 0.0 % 0 0.0 % 0 0 0 0 0 0 0 0 0 0 0 0 0						
OUT-SCHL EXPU OUT-SCHL EXPU REPORT: SISR DATA AS OF: 11/7/2013 6:47: LEA: 02 03 04 05 06 07 08 09 10 11	ILSIONS WARNING ILSIONS WARNING 132 55 AM	S GREATER THAN 3%: G LESS THAN 0.5%: X DISC USPENSIONS IN-SCHOOL 0 0.0% 1 0.3% 1 0.3% 2.5% 12 3.8% 12 3.8% 14 4.7% 18 4.7% 12 3.8% 14 4.7% 16 17 17 17 17 17 17 17 17 17 17	STUDENT INFORMATIC IPLINE DATA VERIFICATION SCHOOL SESSION 2 T-OF-SCHOOL 1 0.3 % 1 0.3 % 1 0.4 % 1 0 0 0 0 0 0 0 0 0 0 0 0 0	DN SYSTEM I LEA LEVEL REPORT (013-2014 IN-SCHOOL 0 0.0 % 0.0 %	REPORT REQUESTEE 4/16/2014 2:09:34 PM OUT-OF-SCHOOL 0 0.0% 0.0% 0.0% 0 0.0% 0 0.0% 0 0.0% 0 0.0% 0 0.0% 0 0.0% 0 0.0% 0 0.0% 0 0.0% 0 0 0 0 0 0 0 0 0 0 0 0 0						
OUT-SCHL EXPU OUT-SCHL EXPU REPORT: SISR DATA AS OF: 11/7/2013 6:47: LEA: 02 03 04 05 06 07 08 09 10	ILSIONS WARNING ILSIONS WARNING 132 55 AM	S GREATER THAN 3%: S LESS THAN 0.5%: X DISC USPENSIONS N-SCHOOL 0.0% 1 0.3% 1 0.3% 1 0.3% 1 0.3% 1 0.3% 1 0.3% 1 0.3% 1 0.3% 1 0.3% 1 0.3% 1 0.3% 1 0.3% 1 0.3% 1 0.3% 1 0.3% 1 0.3% 1 0.3% 1 0.3% 1 0.4% 1 0 0 0 0 0 0 0 0 0 0 0 0 0	STUDENT INFORMATIC IPLINE DATA VERIFICATION SCHOOL SESSION 2 1 0.3 % 1 0.3 % 1 0.5 % 1.5 %{1.5 %}{1	DN SYSTEM I LEA LEVEL REPORT 1013-2014 IN-SCHOOL 0 0.0 % 0 0.0 % 0.0 % 0 0.0 % 0.0 %% 0.0 %%%%%%%%%%	REPORT REQUESTED 4/16/2014 2:09:34 PM IS OUT-OF-SCHOOL 0 0.0 % 0 0.0 % 0 0.0 % 0 0.0 % 0 0.0 % 0 0.0 % 0 0.0 % 0 0.0 % 0 0.0 % 0 0.0 % 0 0 0.0 % 0 0 0 0 0 0 0 0 0 0 0 0 0						
OUT-SCHL EXPU OUT-SCHL EXPU REPORT: SISR DATA AS OF: 11/7/2013 6:47: LEA: 02 03 04 05 06 07 08 09 10 11	ILSIONS WARNING ILSIONS WARNING 132 55 AM	S GREATER THAN 3%: S LESS THAN 0.5%: X DISC USPENSIONS N-SCHOOL 0 0 0 0 0 0 0 0 0 0 0 0 0	STUDENT INFORMATIC IPLINE DATA VERIFICATION SCHOOL SESSION 2 1 0.3 % 1 0.3 % 1 0.2 % 1 0.3 % 1 0.2 % 1.2	DN SYSTEM I LEA LEVEL REPORT 1013-2014 IN-SCHOOL 0 0.0 % 0 0.0 % 0.0 % 0 0.0 % 0.0 %% 0.0 %%%%%%%%%%	REPORT REQUESTED 4/16/2014 2:09:34 PM OUT-OF-SCHOOL 0 0 0 0 0 0 0 0 0 0 0 0 0						
OUT-SCHL EXPU OUT-SCHL EXPU REPORT: SISE DATA AS OF: 11/7/2013 6:47: LEA: GRADE 02 03 04 05 06 07 08 09 10 11 12	ILSIONS WARNING ILSIONS WARNING 132 55 AM	S GREATER THAN 3%: S LESS THAN 0.5%: X DISC USPENSIONS IN-SCHOOL OUT 0 0 0 0 0 0 0 0 0 0 0 0 0	STUDENT INFORMATIC IPLINE DATA VERIFICATION SCHOOL SESSION 2 1 0.3 % 1 0.3 % 1 0.5 % 1.5 %{1.5 %{1.5 %}{1.5 %{1	DN SYSTEM ILEA LEVEL REPORT 1013-2014 IN-SCHOOL 0 0.0 % 0 0.0 %	REPORT REQUESTED 4/16/2014 2:09:34 PM IS OUT-OF-SCHOOL 0 0.0 % 0 0.0 % 0 0.0 % 0 0.0 % 0 0.0 % 0 0.0 % 0 0.0 % 0 0 0.0 % 0 0 0 0 0 0 0 0 0 0 0 0 0						

# SISR39 Truancy Count Roster SISR40 Truancy Summary Count

# **DESCRIPTION:** These reports show roster/count of students flagged as truant along with a truancy rate

REPORT: SISR39 RUN DATE: 4/16/2014		STU	ANA DEPARTME JDENT INFORM TRUANCY COU SCHOOL SESSIO	ATION SY NT ROSTE	STEM		PAGE: 1 RUN TIME:	of 60 12:32:10 PM
LEA: SITE:								
STUDENT NAME		STATE ID	BIRTH DATE	SEX	RACE/ ETHNICITY	ENTRY DATE	EXIT DATE	GRADE
REPORT: SISR40 RUN DATE: 4/16/2014			ISIANA DEPART STUDENT INFOR TRUANCY SU SCHOOL SES	MATION S		PAGE: 1 RUN TIME: 4	of 12 1:22:43 PM	
LEA :								
SITE:								
	GRADE CODE		TOUANT		NOT TRUANT	END	OLUMENT	
	01		TRUANT 3		37	ENK	40	% OF TRUAN 7.50%
	02		0		23		23	.00%
	03		5		34		39	12.82%
	04		2		21		23	8,70%
	05		1		36		37	2.70%
	06		4		28		32	12.50%
	07		0		24		24	.00%
	08		0		35		35	.00%
	09		1		28		29	3.45%
	10		1		20		21	4.76%
	11		4		23		27	14.81%
	12		0		17		17	.00%
	24		2		21		23	8.70%
	25		1		29		30	3.33%
TOTAL			24		376		400	6.00%

# **Class Schedule Reports**

# SISR20 LEADS Class Detail Report

**DESCRIPTION:** Report that lists the details of every class by site including Class data, Course data, Teacher data and student lists, counts by grade. These reports are extremely large. If you receive a timeout, you can try running the report by Site.

REPORT: SISR20 RUN DATE: 4/16/2014			STUDEN		SES			,	PAGE: RUN TIME: 1:	
LEA: 002 Allen	Parish		SITE O	F CLASS: 00	2001 Elizabeth High	School				
ACADEMIC AREA: A	All Grades (K-12)									
CLASS CD: 00	01127	COURSE CD		ENRICHMEN		: N		HQ: N		
COURSE TYPE: S	E	SPED PLACE		UT (NO CREDI	DIST LEARNING	TYPE CD:		STARTING S	EM NUM: 1	1
CLASS BEGIN DT: 0	- 8/06/2013	CLASS END		014	TOT CLASS TIM					12
COUNT BY	12 11	10 09	08 07 0			02 01	КР		INF	TOTAL
GRADE	(7) (3) (3)	1997 - 1997 - 1997 - 1997 - 1997 - 1997 - 1997 - 1997 - 1997 - 1997 - 1997 - 1997 - 1997 - 1997 - 1997 - 1997 -			10757A 1775A 6					
-	0 0	0 0		0 0	0 0	0 0	0	0 0	0	0
INSTRUCTOR:			SSN:							
	12 TEACHERS		FUNCTION:	1220 GIFTE	D AND TALENTED					
SPED CERT: 0.	00		CERT CD:			COURSE CER	TIFIED?	N		
							*******	*** SPED ***		
NAME		STUDENT ID	GRADE	BIRTH	SEX SITE	ENTRY DT	PRIME	EX CE	RTIFIED	
					002001	1				
TOTAL STUDENT CO										
21 LEADS CI SCRIPTION: REPORT: SISR21			of data lis		the SISR2		S Clas	s Detai	il Repo	Drt
SCRIPTION:			of data lis	ANA DEPAR UDENT INFO	RTMENT OF EDUC DRMATION SYSTE SUMMARY REPO COURSES	ATION	S Clas	s Detai	il Repo	
SCRIPTION: REPORT: SISR21 RUN DATE: 914/2014	Summary		of data lis	ANA DEPAR UDENT INFO ADS CLASS ALL SCHOOL SE	RTMENT OF EDUC DRMATION SYSTE SUMMARY REPO COURSES ESSION 2013-2014	ATION EM RT	S Clas	s Detai	il Repo	PAGE
SCRIPTION: REPORT: SISR21 RUN DATE: 9/4/2014	Summary	version	of data lis	ANA DEPAR UDENT INFO ADS CLASS ALL SCHOOL SE	RTMENT OF EDUC DRMATION SYSTE SUMMARY REPO COURSES	ATION EM RT	S Clas	s Detai	il Repc	PAGE
SCRIPTION: REPORT: SISR21 RUN DATE: 914/2014	Summary	version	of data lis	ANA DEPAR UDENT INFO ADS CLASS ALL SCHOOL SE SS: 002001	RTMENT OF EDUC DRMATION SYSTE SUMMARY REPO COURSES ESSION 2013-2014	ATION M RT ichool			il Repo	PAGE
SCRIPTION: REPORT: SISR21 RUN DATE: 9/4/2014 LEA: 002 Allen Paris ACADEMIC AREA:	Summary	version	of data lis Louisi STL LEA SITE OF CLA	ANA DEPAR UDENT INFO ADS CLASS ALL SCHOOL SE SS: 002001	RTMENT OF EDUC ORMATION SYSTE SUMMARY REPO COURSES ESSION 2013-2014 I Elizabeth High S	ATION EM RT ichool 1220 GIFTED /	AND TALEN	ITED	il Repo	PAGE
SCRIPTION: REPORT: SISR21 RUN DATE: 9/4/2014 LEA: 002 Allen Parit ACADEMIC AREA: INSTRUCTOR SSN:	Summary	version	I OF data lis Louisi ST LEA SITE OF CLA OBJECT-FUNC	ANA DEPAR UDENT INF( ADS CLASS ALL SCHOOL SE SS: 002001	RTMENT OF EDUC ORMATION SYSTE SUMMARY REPE COURSES ESSION 2013-2014 I Elizabeth High S 112 TEACHERS	ATION EM RT ichool 1220 GIFTED /	AND TALEN	ITED	·	PAGE
SCRIPTION: REPORT: SISR21 RUN DATE: 9/4/2014 LEA: 002 Allen Paris ACADEMIC AREA: INSTRUCTOR SN: INSTRUCTOR: CLASS CODE: COURSE TYPE:	Summary A All Grades (K-12 001127 SE SPECIAL EDU	version	of data lis Louisi STL LEA SITE OF CLA: OBJECT-FUNC COURSE CODE CERTIFICATE O SPED PLACEM	ANA DEPAR UDENT INFO NDS CLASS ALL SCHOOL SE SS: 002001 CTION: E / NAME: CODE: IENT CODE:	RTMENT OF EDUC ORMATION SYSTE SUMMARY REPO COURSES SSION 2013-2014 I Elizabeth High S 112 TEACHERS 600088 GIFTED EI 05 Resource Cente	ATION EM RT Ichool 1220 GIFTED / NRICHMENT PI	AND TALEN ULLOUT (N STU nted) DIST	ITED O CREDIT) DENT COUNT FANCE LEAR	T: NING TYPE (	PAGE RUN TIME: 11 0 CODE:
SCRIPTION: REPORT: SISR21 RUN DATE: 9/4/2014 LEA: 002 Allen Paris ACADEMIC AREA: INSTRUCTOR SSN: INSTRUCTOR: CLASS CODE: COURSE TYPE: CLASS BEGIN DATE:	Summary	version	of data lis Louisi STL EA SITE OF CLA: OBJECT-FUNC COURSE CODE CERTIFICATE O SPED PLACEM CLASS END DA	ANA DEPAF UDENT INFO NDS CLASS ALL SCHOOL SE SS: 002001 CTION: E / NAME: CODE: IENT CODE: ATE:	RTMENT OF EDUC ORMATION SYSTE SUMMARY REPO COURSES SSION 2013-2014 I Elizabeth High S 112 TEACHERS 600088 GIFTED EI 05 Resource Cente 5/23/2014	ATION EM RT Ichool 1220 GIFTED / NRICHMENT PI	AND TALEN ULLOUT (N STU nted) DIST	ITED O CREDIT) DENT COUNT	T: NING TYPE (	PAGE RUN TIME: 11 0 CODE:
SCRIPTION: REPORT: SISR21 RUN DATE: 9/4/2014 LEA: 002 Allen Paris ACADEMIC AREA: INSTRUCTOR SN: INSTRUCTOR: CLASS CODE: COURSE TYPE:	sh A All Grades (K-12 001127 SE SPECIAL EDU 8/9/2013 1	2) JCATION	of data lis Louisi STL EA SITE OF CLA: OBJECT-FUNC COURSE CODE CERTIFICATE O SPED PLACEM CLASS END D/ CLASS SETTIN	ANA DEPAR UDENT INFO ADS CLASS ALL SCHOOL SE SS: 002001 CTION: E / NAME: CODE: E / NAME: CODE: IENT CODE: ATE: IG NUM:	RTMENT OF EDUC ORMATION SYSTE SUMMARY REPO COURSES SSION 2013-2014 I Elizabeth High S 112 TEACHERS 600088 GIFTED EI 05 Resource Cente	ATION EM RT ichool 1220 GIFTED J NRICHMENT PI r (Gifted or Tale	AND TALEN ULLOUT (N STU nted) DIS1 CLA	ITED O CREDIT) DENT COUNT FANCE LEAR SS INSTRUC	T: NING TYPE ( TIONAL TIM	PAGE RUN TIME: 11 0 CODE: E: 0
SCRIPTION: REPORT: SISR21 RUN DATE: 9/4/2014 LEA: 002 Allen Paris ACADEMIC AREA: INSTRUCTOR SSN: INSTRUCTOR: CLASS CODE: COURSE TYPE: CLASS BEGIN DATE: STARTING SEM NUM:	sh A All Grades (K-12 001127 SE SPECIAL EDU 8/9/2013 1	2) JCATION	of data lis Louisi STL EA SITE OF CLA: OBJECT-FUNC COURSE CODE CERTIFICATE O SPED PLACEM CLASS SETTIN	ANA DEPAF UDENT INF (JDS CLASS ALL SCHOOL SE SS: 002001 TION: E/ NAME: CODE: IENT CODE: IENT CODE: IENT CODE: IENT CODE: IENT CODE:	RTMENT OF EDUC ORMATION SYSTE SUMMARY REPO COURSES SSION 2013-2014 I Elizabeth High S 112 TEACHERS 600088 GIFTED EI 05 Resource Cente 5/23/2014 02	ATION MR RT 1220 GIFTED / NRICHMENT PI r (Gifted or Tale	AND TALEN ULLOUT (N STU nted) DIS1 CLA	ITED O CREDIT) DENT COUNT FANCE LEAR SS INSTRUC	T: NING TYPE ( TIONAL TIM	PAGE RUN TIME: 11 0 CODE: E: 0
SCRIPTION: REPORT: SISR21 RUN DATE: 9/4/2014 LEA: 002 Allen Paris ACADEMIC AREA: INSTRUCTOR SSN: INSTRUCTOR: CLASS CODE: COURSE TYPE: CLASS BEGIN DATE: STARTING SEM NUM: INSTRUCTOR SSN:	sh A All Grades (K-12 001127 SE SPECIAL EDU 8/9/2013 1	2) JCATION	of data lis Louisi STL EA SITE OF CLA: OBJECT-FUNC COURSE CODE CERTIFICATE ( SPED PLACEM CLASS END DA CLASS SETTIN	ANA DEPAR UDENT INF( LDS CLASS ALL SCHOOL SE SCHOOL SE (NAME: CODE: IFION: IENT CODE: IENT C	RTMENT OF EDUC ORMATION SYSTE SUMMARY REPO COURSES ESSION 2013-2014 I Elizabeth High S 112 TEACHERS 600088 GIFTED El 05 Resource Cente 5/23/2014 02 112 TEACHERS	ATION EM RT 1220 GIFTED J NRICHMENT PI r (Gifted or Tale 1110 ELEMEN	AND TALEN ULLOUT (N STU nted) DIS1 CLA	ITED O CREDIT) DENT COUNT FANCE LEAR SS INSTRUC	T: NING TYPE ( TIONAL TIM	PAGE RUN TIME: 11 0 CODE: E: 0
SCRIPTION: REPORT: SISR21 RUN DATE: 9/4/2014 LEA: 002 Allen Paris ACADEMIC AREA: INSTRUCTOR SSN: INSTRUCTOR: CLASS CODE: COURSE TYPE: CLASS BEGIN DATE: STARTING SEM NUM:	sh A All Grades (K-12 001127 SE SPECIAL EDU 8/9/2013 1	2) JCATION	of data lis Louisi STL EA SITE OF CLA: OBJECT-FUNC COURSE CODE CERTIFICATE O SPED PLACEM CLASS SETTIN	ANA DEPAR UDENT INF( LDS CLASS ALL SCHOOL SE SS: 002001 TION: E/ NAME: IGNUM: TION: E/ NAME: CTION: E/ NAME:	RTMENT OF EDUC ORMATION SYSTE SUMMARY REPO COURSES SSION 2013-2014 I Elizabeth High S 112 TEACHERS 600088 GIFTED EI 05 Resource Cente 5/23/2014 02	ATION EM RT 1220 GIFTED J NRICHMENT PI r (Gifted or Tale 1110 ELEMEN	AND TALEN ULLOUT (N STU nted) DIST CLA TARY PROI VISION	ITED O CREDIT) DENT COUNT FANCE LEAR SS INSTRUC	T: NING TYPE TIONAL TIM	PAGE RUN TIME: 11 0 CODE: E: 0
SCRIPTION: REPORT: SISR21 RUN DATE: 9/4/2014 LEA: 002 Allen Paris ACADEMIC AREA: INSTRUCTOR SSN: INSTRUCTOR: CLASS BEGIN DATE: STARTING SEM NUM: INSTRUCTOR SSN: INSTRUCTOR:	Summary A All Grades (K-12 001127 SE SPECIAL EDU 8/9/2013 1	2) JCATION	of data lis Louisi STL LEA S SITE OF CLA OBJECT-FUNC COURSE CODE CENTIFICATE O CLASS SETTIN OBJECT-FUNC COURSE CODE	ANA DEPAF UDENT INF( JDS CLASS ALL SCHOOL SE SS: 002001 CTION: E / NAME: CODE: IENT CODE: ATE: IG NUM: CTION: E / NAME: CODE: C	RTMENT OF EDUC ORMATION SYSTE SUMMARY REPO COURSES ESSION 2013-2014 I Elizabeth High S 112 TEACHERS 600088 GIFTED El 05 Resource Cente 5/23/2014 02 112 TEACHERS	ATION EM RT 1220 GIFTED J NRICHMENT PI r (Gifted or Tale 1110 ELEMEN	AND TALEN ULLOUT (N STU nted) DIS1 CLA TARY PRO VISION STU	ITED O CREDIT) DENT COUNT FANCE LEAR SS INSTRUC GRAM	T: NING TYPE ( TIONAL TIM	PAGE RUN TIME: 11 0 CODE: E: 0
SCRIPTION: REPORT: SISR21 RUN DATE: 9/4/2014 LEA: 002 Allen Parie ACADEMIC AREA: INSTRUCTOR SSN: INSTRUCTOR: CLASS CODE: CLASS BEGIN DATE: STARTING SEM NUM: INSTRUCTOR SSN: INSTRUCTOR: CLASS CODE:	Summary A All Grades (K-12 001127 SE SPECIAL EDU 8/9/2013 1	2) JCATION	of data lis LOUISIA ST LEA SITE OF CLA OBJECT-FUNC COURSE CODE CERTIFICATE OBJECT-FUNC CLASS SETTIN OBJECT-FUNC CLASS SETTIN	ANA DEPAF UDENT INF( JDS CLASS ALL SCHOOL SE SS: 002001 CTION: E / NAME: CODE: IG NUM: CTION: E / NAME: CODE: I IGN: E / NAME: CODE: E / NAME: CODE: CODE: C / NAME: C	RTMENT OF EDUC ORMATION SYSTE SUMMARY REPO COURSES ESSION 2013-2014 I Elizabeth High S 112 TEACHERS 600088 GIFTED El 05 Resource Cente 5/23/2014 02 112 TEACHERS	ATION EM RT 1220 GIFTED J NRICHMENT PI r (Gifted or Tale 1110 ELEMEN	AND TALEN ULLOUT (N STU nted) DIST CLA TARY PRO VISION STU DIST	ITED O CREDIT) DENT COUNT FANCE LEAR SS INSTRUC GRAM DENT COUNT	T: NING TYPE ( TIONAL TIM	PAGG RUN TIME: 11 0 CODE: E: 0 0 CODE:
SCRIPTION: REPORT: SISR21 RUN DATE: 9/4/2014 LEA: 002 Allen Paris ACADEMIC AREA: INSTRUCTOR SSN: INSTRUCTOR: CLASS CODE: COURSE TYPE: CLASS BEGIN DATE: STARTING SEM NUM: INSTRUCTOR: CLASS CODE: COURSE TYPE: CLASS BEGIN DATE: STARTING SEM NUM:	Summary A All Grades (K-12 001127 SE SPECIAL EDU 8/9/2013 1 001214 RG REGULAR 8/9/2013 1	version	of data lis Louisia STL Louisia STL STL STTL OBJECT-FUNC COURSE CODE CERTIFICATE ( SPED PLACEM CLASS SETTIN OBJECT-FUNC COURSE CODE CERTIFICATE ( SPED PLACEM CLASS END D/ CLASS SETTIN	ANA DEPAR UDENT INF( LDS CLASS ALL SCHOOL SE SS: 002001 TION: E/ NAME: CODE: IENT CODE: IENT CODE: E/ NAME: CODE: IENT CODE: IENT CODE:	ATMENT OF EDUC ORMATION SYSTE SUMMARY REPO COURSES ESSION 2013-2014 I Elizabeth High S 112 TEACHERS 600088 GIFTED EI 05 Resource Cente 5/23/2014 02 112 TEACHERS 000010 COORDIN 5/23/2014 04	ATION EM RT ichool 1220 GIFTED / NRICHMENT PI r (Gifted or Tale (Gifted or Tale 1110 ELEMEN ATION/SUPER	AND TALEN ULLOUT (N STU nted) DIST CLA TARY PRO VISION STU DIST CLA	TED O CREDIT) DENT COUNT SS INSTRUC GRAM DENT COUNT FANCE LEAR SS INSTRUC	T: NING TYPE ( TIONAL TIM T: NING TYPE ( TIONAL TIM	PAGE RUN TIME: 11 0 CODE: E: 0 0 CODE: E: 10011
SCRIPTION: REPORT: SISR21 RUN DATE: SI4/2014 LEA: 002 Allen Paris ACADEMIC AREA: INSTRUCTOR SSN: INSTRUCTOR SSN: INSTRUCTOR: CLASS CODE: COURSE TYPE: CLASS BEGIN DATE: INSTRUCTOR SSN: INSTRUCTOR SSN: INSTRUCTOR: CLASS CODE: COURSE TYPE: CLASS BEGIN DATE: CLASS BEGIN DATE:	Summary A All Grades (K-12 001127 SE SPECIAL EDU 8/9/2013 1 001214 RG REGULAR 8/9/2013 1	version	of data lis Louisia STL Louisia STL STL STTL OBJECT-FUNC COURSE CODE CERTIFICATE ( SPED PLACEM CLASS SETTIN OBJECT-FUNC COURSE CODE CERTIFICATE ( SPED PLACEM CLASS END D/ CLASS SETTIN	ANA DEPAR UDENT INF( LDS CLASS ALL SCHOOL SE SS: 002001 TION: E/ NAME: CODE: IENT CODE: IENT CODE: E/ NAME: CODE: IENT CODE: IENT CODE:	RTMENT OF EDUC ORMATION SYSTE SUMMARY REPO COURSES SSION 2013-2014 I Elizabeth High S 112 TEACHERS 600088 GIFTED EI 05 Resource Cente 5/23/2014 02 112 TEACHERS 000010 COORDIN 5/23/2014	ATION EM RT ichool 1220 GIFTED / NRICHMENT PI r (Gifted or Tale (Gifted or Tale 1110 ELEMEN ATION/SUPER	AND TALEN ULLOUT (N STU nted) DIST CLA TARY PRO VISION STU DIST CLA	TED O CREDIT) DENT COUNT SS INSTRUC GRAM DENT COUNT FANCE LEAR SS INSTRUC	T: NING TYPE ( TIONAL TIM T: NING TYPE ( TIONAL TIM	PAGE RUN TIME: 11 0 CODE: E: 0 0 CODE: E: 10011
SCRIPTION: REPORT: SISR21 RUN DATE: 9/4/2014 LEA: 002 Allen Paris ACADEMIC AREA: INSTRUCTOR SSN: INSTRUCTOR: CLASS CODE: COURSE TYPE: CLASS BEGIN DATE: STARTING SEM NUM: INSTRUCTOR: CLASS CODE: COURSE TYPE: CLASS BEGIN DATE: STARTING SEM NUM: INSTRUCTOR SSN: INSTRUCTOR SSN:	Summary A All Grades (K-12 001127 SE SPECIAL EDU 8/9/2013 1 001214 RG REGULAR 8/9/2013 1	version	of data lis Louisia ST Louisia ST LEA S SITE OF CLA: OBJECT-FUNC COURSE CODE CERTIFICATE ( SPED PLACEM CLASS SETTIN OBJECT-FUNC COURSE CODE CERTIFICATE ( SPED PLACEM CLASS SETTIN	ANA DEPAR UDENT INF( LDS CLASS ALL SCHOOL SE SS: 002001 TION: E/ NAME: CODE: IENT CODE: IENT	ATMENT OF EDUC ORMATION SYSTE SUMMARY REPO COURSES ESSION 2013-2014 I Elizabeth High S 112 TEACHERS 600088 GIFTED EI 05 Resource Cente 5/23/2014 02 112 TEACHERS 000010 COORDIN 5/23/2014 04	ATION MRT ichool 1220 GIFTED J NRICHMENT PI r (Gifted or Tale 1110 ELEMEN ATION/SUPER 1110 ELEMEN	AND TALEN ULLOUT (N STU nted) DIST CLA TARY PRO VISION STU DIST CLA	TED O CREDIT) DENT COUNT FANCE LEAR GRAM DENT COUNT FANCE LEAR SS INSTRUC	T: NING TYPE ( TIONAL TIM T: NING TYPE ( TIONAL TIM	PAGE RUN TIME: 11 0 CODE: E: 0 0 CODE: E: 10011
SCRIPTION: REPORT: SISR21 RUN DATE: 9/4/2014 LEA: 002 Allen Paris ACADEMIC AREA: INSTRUCTOR SSN: INSTRUCTOR: CLASS CODE: COURSE TYPE: CLASS CODE: CLASS CODE: CLASS CODE: CLASS CODE: CLASS CODE: CLASS CODE: CLASS CODE: CLASS CODE: CLASS BEGIN DATE: STARTING SEM NUM: INSTRUCTOR: STARTING SEM NUM: INSTRUCTOR SSN: INSTRUCTOR SSN: INSTRUCTOR:	sh A All Grades (K-12 001127 SE SPECIAL EDU 8/9/2013 1 001214 RG REGULAR 8/9/2013 1	version	of data lis Louisi ST Louisi ST LEA S SITE OF CLA: OBJECT-FUNC COURSE CODE CERTIFICATE ( SPED PLACEM CLASS SETTIN OBJECT-FUNC COURSE CODE CERTIFICATE ( SPED PLACEM CLASS SETTIN CLASS SEND D/ CLASS SEND D/ CLASS SENTIN	ANA DEPAR UDENT INF( LDS CLASS ALL SCHOOL SE SS: 002001 TION: E / NAME: CODE: IENT CODE: IENT CODE: IENT CODE: IENT CODE: IENT CODE: ATE: IENT CODE: IENT CODE: ATE: IENT CODE: IENT CODE: TION: E / NAME: CODE: IENT CODE: IENT CODE: IE	RTMENT OF EDUC ORMATION SYSTE SUMMARY REPO COURSES SSION 2013-2014 I Elizabeth High S 112 TEACHERS 600088 GIFTED EI 05 Resource Cente 5/23/2014 02 112 TEACHERS 000010 COORDIN 5/23/2014 04	ATION MRT ichool 1220 GIFTED J NRICHMENT PI r (Gifted or Tale 1110 ELEMEN ATION/SUPER 1110 ELEMEN	AND TALEN ULLOUT (N STU nted) DIST CLA TARY PROI VISION STU DIST CLA TARY PROI (NO CRED	TED O CREDIT) DENT COUNT FANCE LEAR GRAM DENT COUNT FANCE LEAR SS INSTRUC GRAM	T: NING TYPE ( TIONAL TIM T: NING TYPE ( TIONAL TIM	PAGE RUN TIME: 11 0 CODE: E: 0 CODE: E: 10011
SCRIPTION: REPORT: SISR21 RUN DATE: 9/4/2014 LEA: 002 Allen Paris ACADEMIC AREA: INSTRUCTOR SSN: INSTRUCTOR: CLASS CODE: COURSE TYPE: CLASS BEGIN DATE: STARTING SEM NUM: INSTRUCTOR: CLASS CODE: COURSE TYPE: CLASS BEGIN DATE: STARTING SEM NUM: INSTRUCTOR: STARTING SEM NUM: INSTRUCTOR SSN: INSTRUCTOR SSN: INSTRUCTOR SSN: INSTRUCTOR: CLASS CODE: CLASS CODE: INSTRUCTOR: CLASS CODE: INSTRUCTOR: CLASS CODE: INSTRUCTOR: CLASS CODE: INSTRUCTOR: CLASS CODE: INSTRUCTOR: CLASS CODE: INSTRUCTOR: CLASS CODE: INSTRUCTOR: CLASS CODE: INSTRUCTOR: I	Summary A All Grades (K-12 001127 SE SPECIAL EDU 8/9/2013 1 001214 RG REGULAR 8/9/2013 1	version	of data lis Louisi STL LEA STL COURSE CODE CERTIFICATE C OBJECT-FUNC CLASS SETTIN OBJECT-FUNC COURSE CODE CERTIFICATE C SPED PLACEM CLASS SETTIN OBJECT-FUNC CLASS SETTIN OBJECT-FUNC COURSE CODE CERTIFICATE C	ANA DEPAF UDENT INF( DDS CLASS ALL SCHOOL SE SS: 002001 TION: E / NAME: CODE: IENT CODE: ATE: IG NUM: TION: E / NAME: CODE: IG NUM: TION: E / NAME: CODE: IG NUM: TION: E / NAME: CODE: CODE: IG NUM: TION: E / NAME: CODE:	RTMENT OF EDUC ORMATION SYSTE SUMMARY REPO COURSES ESSION 2013-2014 I Elizabeth High S 112 TEACHERS 600088 GIFTED EI 05 Resource Cente 5/23/2014 02 112 TEACHERS 000010 COORDIN 5/23/2014 04 112 TEACHERS 500090 ACADEMI	ATION MRT ichool 1220 GIFTED / NRICHMENT PI r (Gifted or Tale (Gifted or Tale 1110 ELEMEN ATION/SUPER) 1110 ELEMEN CASSISTANCE	AND TALEN ULLOUT (N STU nted) DISI CLA TARY PROV VISION STU DISI CLA TARY PROV (NO CRED STU	ITED O CREDIT) DENT COUNT FANCE LEAR SS INSTRUC GRAM DENT COUNT GRAM IT) DENT COUNT	T: NING TYPE ( TIONAL TIM T: NING TYPE ( TIONAL TIM	PAGE RUN TIME: 11 0 CODE: E: 0 0 CODE: E: 10011
SCRIPTION: REPORT: SISR21 RUN DATE: 9/4/2014 LEA: 002 Allen Paris ACADEMIC AREA: INSTRUCTOR SSN: INSTRUCTOR: CLASS CODE: COURSE TYPE: CLASS CODE: CLASS CODE: CLASS CODE: CLASS CODE: CLASS CODE: CLASS CODE: CLASS CODE: CLASS CODE: CLASS BEGIN DATE: STARTING SEM NUM: INSTRUCTOR: STARTING SEM NUM: INSTRUCTOR SSN: INSTRUCTOR SSN: INSTRUCTOR:	sh A All Grades (K-12 001127 SE SPECIAL EDU 8/9/2013 1 001214 RG REGULAR 8/9/2013 1	version	of data lis Louisi STL LEA STL COURSE CODE CERTIFICATE C OBJECT-FUNC CLASS SETTIN OBJECT-FUNC COURSE CODE CERTIFICATE C SPED PLACEM CLASS SETTIN OBJECT-FUNC CLASS SETTIN OBJECT-FUNC COURSE CODE CERTIFICATE C	ANA DEPAF UDENT INF( JDS CLASS ALL SCHOOL SE SS: 002001 TION: E / NAME: CODE: IENT CODE: IENT CODE: IG NUM: TION: E / NAME: CODE: IG NUM: CODE: IG NUM: CODE: CO	ATMENT OF EDUC ORMATION SYSTE SUMMARY REPO COURSES ESSION 2013-2014 I Elizabeth High S 112 TEACHERS 600088 GIFTED EI 05 Resource Cente 5/23/2014 02 112 TEACHERS 000010 COORDIN 5/23/2014 04	ATION MRT ichool 1220 GIFTED / NRICHMENT PI r (Gifted or Tale (Gifted or Tale 1110 ELEMEN ATION/SUPER) 1110 ELEMEN CASSISTANCE	AND TALEN ULLOUT (N STU nted) DISI CLA TARY PRO VISION STU DISI CLA TARY PRO CLA TARY PRO STU d DISI	TED O CREDIT) DENT COUNT FANCE LEAR GRAM DENT COUNT FANCE LEAR SS INSTRUC GRAM	T: NING TYPE ( TIONAL TIM NING TYPE ( TIONAL TIM TIONAL TIM	PAGE RUN TIME: 11 0 CODE: 0 E: 0 0 CODE: 0 E: 10010

# SISR41 Students Without Class Schedule Roster

**DESCRIPTION:** Lists any student enrolled as of 10/1 who does not have any Class Schedules. All students in grades PK - 12 and enrolled as of 10/1 must have at least one <u>Class Schedule (110)</u> record

REPORT: SISR41 RUN DATE: 9/4/2014		PA	GE: 1 of 25 NE: 11:43:30 Al					
LEA : 059 Washington Parish SITE: 059002 Enon Elementary School								
STUDENT NAME	STATE ID	LOCAL ID	BIRTH DATE	SEX	RACE/ ETHNICITY	ENTRY DATE	EXIT DATE	GRADE

# SISR52 Data Integrity by Site

**DESCRIPTION:** Cross-check between the Sponsor Site, School Calendar, SIS, PEP, and CUR databases

Report: SISR52	Louisiana Department o	f Education		Page: 1 of 1				
Run Date: 09/04/2014	Student Information S	ystem		Run Time: 11:51				
	Data Integrity Re	Data Integrity Report						
	School Session 2014-2015, Pro	ocessing Period 2						
Sponsor: 059 Washington Parish								
Site	Calendar	SIS	PEP	Curriculum				
059002 Enon Elementary School			NO STAFF NO PRINCIPAL/ADM					
059003 Franklinton Elementary School			NO STAFF NO PRINCIPAL/ADM					
059004 Franklinton Junior High School			NO STAFF NO PRINCIPAL/ADM					
059005 Franklinton Primary School			NO STAFF NO PRINCIPAL/ADM					
059006 Franklinton High School			NO STAFF NO PRINCIPAL/ADM					
		GRADE 08 MISSING						
	GRADE T9 MISSING							
059007 Mt. Hermon School			NO STAFF NO PRINCIPAL/ADM					
	GRADE T9 MISSING	GRADE T9 MISSING						
059008 Pine School			NO STAFF NO PRINCIPAL/ADM					
	GRADE T9 MISSING							
059009 Thomas Elementary School			NO STAFF NO PRINCIPAL/ADM					
059011 Varnado High School			NO STAFF NO PRINCIPAL/ADM					
	GRADE T9 MISSING	GRADE T9 MISSING						
059013 Wesley Ray Elementary School			NO STAFF NO PRINCIPAL/ADM					
059014 Adult Education			NO STAFF NO PRINCIPAL/ADM					
059015 Franklinton Resource Center			NO STAFF					

# SISR53 Data Integrity by Class

**DESCRIPTION:** Shows Curriculum (CUR) records (classes) that are:

- Missing an Instructor, but has students on SIS
- Missing Students, but has an instructor on PEP
- Orphaned (missing both)
- All CUR records (classes) should be linked to an instructor
- All CUR records (classes) should be linked to students unless course's "zero student count flag" is set to yes

**Note:** Remember, any core class with students enrolled and without an instructor will lower your HQ percentage for any impacted school and your district.

Run Date: 09/04/2014	ł	Student Information System Class Data Integrity Report School Session 2014-2015. Processing Period 2	Run Time: 11:56
ponsor: 059			
Site Code: 059002			
Class Code	Course Code	Course Description	Error Message
002001	700000	KINDERGARTEN	ORPHANED CUR RECORD
002003	400010	ELEMENTARY ENRICHMENT CLASS (K-8 ONLY) NO CREDIT	ORPHANED CUR RECORD
002005	700000	KINDERGARTEN	ORPHANED CUR RECORD
002006	400010	ELEMENTARY ENRICHMENT CLASS (K-8 ONLY) NO CREDIT	ORPHANED CUR RECORD
002007	500099	ACADEMIC ASSISTANCE (NO CREDIT)	ORPHANED CUR RECORD
002008	120300	LANGUAGE ARTS; ELEMENTARY GRADES	ORPHANED CUR RECORD
002009	400010	ELEMENTARY ENRICHMENT CLASS (K-8 ONLY) NO CREDIT	ORPHANED CUR RECORD
002010	160300	MATHEMATICS; ELEMENTARY GRADES	ORPHANED CUR RECORD
002012	400010	ELEMENTARY ENRICHMENT CLASS (K-8 ONLY) NO CREDIT	ORPHANED CUR RECORD
002013	500099	ACADEMIC ASSISTANCE (NO CREDIT)	ORPHANED CUR RECORD
002015	190178	HEALTH AND PHYSICAL EDUCATION; ELEMENTARY GRADES	ORPHANED CUR RECORD
002016	120300	LANGUAGE ARTS; ELEMENTARY GRADES	ORPHANED CUR RECORD
002017	400010	ELEMENTARY ENRICHMENT CLASS (K-8 ONLY) NO CREDIT	ORPHANED CUR RECORD

#### **Graduate Reports**

# SISR25 Preliminary Graduate Roster Report

**DESCRIPTION:** List of students reported who have graduated with a diploma (EXIT REASON CODE="04") during the current school year. This will include any students graduating on September 1 or later.

REPORT: SISR25 DATA AS OF: 11/21/2014 7:50:36 AM		LOUISIANA DEF STUDENT II PRELIMINARY G	PARTMENT OF	F EDUCA SYSTEM				RE	PAGE: 1 of 19 PORT REQUESTED 1/21/2014 3:15:16 P	74 ):
LEA: 001 Acadia Parish SITE: 001005 Church Point Higi	n School									
NAME	STATE ID	LOCAL ID	BIRTH DATE	SEX	RACE/ ETHNICITY	ENTRY DATE	ENTRY CODE	EXIT DATE	EXIT REASON	

#### **Dropout Reports**

# SISR22 Aggregate Dropout Cleanup Roster

#### **DESCRIPTION:**

- Displays student enrollment records for the 3 years relevant to a dropout record. For example for the 2015-16 Dropout Correction Period (begins in July 2016) the report will list:
  - Previous year EOY enrollments (e.g. 2014 EOY)
  - Current year Oct. 1 MFP enrollments (e.g. 2015 Oct. 1)
  - Current year EOY enrollments (e.g. 2015 EOY)
- Can be used to spot check for differing State IDs for the same student.
- Multiple IDs entered for the same student can be corrected by using the Reassignment feature of SIS.
- May be generated for all grade levels; however, grades pertaining to dropouts are 7 12
- Performs 3 matching tests to locate students
  - State ID
  - First + Last Name + DOB
- To run during End Of Year, select current year EOY
- To run during the Dropout Correction Period, select previous year EOY.

REPORT: SISR22 DATA AS OF: 10/02/15 9:00:40 AM				STU	JDENT INF	RTMENT FORMATIC POUT CLI ESSION 2	ON SYS	TEM ROSTER			REPC 10/02			
	ommunity Scho ligh School	ool Di	strict RACE/	GRD	BIRTH	SITE	LEA	SCHL	ENTRY	ENTRY	EXIT	EXIT	DRP	
STUDENT NAME	STATE ID		ETH	CD	DATE	CD	CD	SESS	DATE	CD	DATE	CD	TYP	
XXX.X	000000000		В	09	11	069004	069	2015	42229	E1	42229	09	1	2015 EOY Enrollment
XXX,X	000000000	F	в	09	11	069004	069	2015	42229	E1	42229	09		2015 Oct 1 MFP Enrollment
XXX,X 000000000 F		в	B 08 11 005016 005 2014					41862	62 E1 41862 09				2014 EOY Enrollment	

# SISR24 Potential Dropout Roster Report

#### **DESCRIPTION:**

- Lists students identified as potential dropouts along with the dropout type.
- Can be used to verify entry date, exit date and exit reason code.
- To run during the school year, select <u>current year</u> Oct 1 MFP, Feb 1 MFP, EOY.
- To run during the Dropout Correction period, select previous year EOY.

EPORT: SISR24       LOUISIANA DEPARTMENT OF EDUCATION         ATA AS OF:       STUDENT INFORMATION SYSTEM         W02/15 9:00:40 AM       POTENTIAL DROPOUT ROSTER REPORT         SCHOOL SESSION 2015-2016       SCHOOL SESSION 2015-2016									REPOR	PAGE: 1 of T REQUESTEE 2015 4:02:02 PI	6	
LEA: 069 Central Community Scho SITE: 069004 Central High School												
STUDENT NAME XXX, X	STATE ID	BIRTH DATE 11	SEX CD F	RACE/ ETHNICITY B	ENTRY DATE 08/13/2015	ENTRY CODE E1	EXIT DATE 08/13/2015	EXIT CODE 09	GRADE 09	DROP TYPE 1	<b>4</b> 2015 Oc	t 1 MFP Enrollment

#### **Special Reports**

*....* 

#### SISR51 PreK Funding LA4 Roster

**DESCRIPTION:** Lists students in Grades 20 and 24 who have been identified with LA 4 (09) Pre-K Funding source code.

REPORT: SISR51 RUN DATE: 4/16/2014			TUDENT IN PRE-K FUN	FORMAT IDING LA 0/01/201		<b>N</b>				AGE: 1 of 10 ME: 4:25:11 PM	
LEA: 002 Allen Parish SITE: 002001 Elizabeth High School											
STUDENT NAME	STATE ID	LOCAL ID	BIRTH DATE	SEX	RACE/ ETHNICITY	ENTRY DATE	EXIT DATE	GRADE	PRE K CODE	FREE/RED LUNCH CD	

#### SISR65 Student Address Roster Report

**DESCRIPTION:** Roster of students by Site and by Grade level showing the Residing Parish and Zip Code for districts required to submit student address information to the eScholar Louisiana Secure ID System.

REPORT: SISR65 RUN DATE: 4/16/2014			STU ST	DENT INFO UDENT AL 10	RTMENT OF EDUCATIO DRMATION SYSTEM DDRESS ROSTER 10/1/2013 SSION 2013-2014	N		RU	PAGE: 1 of 18 IN TIME: 1:03:53 PM
LEA: 302 Louisiana School Fo SITE: 302006 Louisiana Schoo Arts GRADE: 10 TENTH									
STUDENT NAME	STATE ID	BIRTH DATE	ENROLL DATE	EXIT DATE	PHYSICAL STREET ADDRESS	CITY, STATE	ZIP CODE	PARISH CODE	RESIDE FLG

1

#### SISR66 MFP School District Summary Count Report

**DESCRIPTION:** Count of students by grade and by Residing parish code for districts required to submit student address information to the eScholar Louisiana Secure ID System.

REPORT: SISR66 RUN DATE: 11/21/2014		LO	UISIAN STUD P SCHO	A DEPA	ARTMEI FORMA STRICT 0/01/20	NT OF E TION S SUMM	EDUCA YSTEM ARY CO	1						RUN T	PAGE: IME: 3:	1 of 36:22 PM	
LEA: 334 New Orleans Center for Cre SCHOOL DISTRICT CODE / NAME	ative Arts INF	PRE SCH	к	1	2	3	4	5	6	7	8	9	тэ	10	11	12	TOTAL
3 ASCENSION	0	0	0	0	0	0	0	0	0	0	0	0	0	1	0	0	1
26 JEFFERSON	0	0	0	0	0	0	0	0	0	0	0	19	0	18	15	17	69
29 LAFOURCHE	0	0	0	0	0	0	0	0	0	0	0	0	0	0	1	0	1
32 LIVINGSTON	0	0	0	0	0	0	0	0	0	0	0	0	0	0	1	0	1
36 ORLEANS	0	0	0	0	0	0	0	0	0	0	0	26	0	27	29	19	10
38 PLAQUEMINES	0	0	0	0	0	0	0	0	0	0	0	1	0	1	0	0	:
14 ST. BERNARD	0	0	0	0	0	0	0	0	0	0	0	1	0	2	1	4	4
15 ST. CHARLES	0	0	0	0	0	0	0	0	0	0	0	2	0	3	3	3	1
48 ST. JOHN	0	0	0	0	0	0	0	0	0	0	0	0	0	0	0	1	
52 ST. TAMMANY	0	0	0	0	0	0	0	0	0	0	0	21	0	10	11	1	4
53 TANGIPAHOA	0	0	0	0	0	0	0	0	0	0	0	2	0	2	0	0	
т	DTAL 0	0	0	0	0	0	0	0	0	0	0	72	0	64	61	45	24

#### SISR70 504 Student Roster

**DESCRIPTION:** Roster report of 504 students grouped by site code for each LEA and sorted by last name. This report is not static and names may be added or deleted each day you run the report

REPORT: SISR70 RUN DATE: 11/21/2014												PAGE RUN TIME	: 1 of 78 E: 3:27:19 PM
LEA: 009 Caddo Parish													
SITE: 009002 Arthur Circle	Elementary Sch	ool											
				IAP									
STUDENT NAME	STATE ID	BIRTH DT	LAST GRAD F	REVIEW DT	LAST 504 EVAL DT	DISAB CD #1*	DISAB CD #2*	DISAB CD #3*	DISAB CD #4*	DISAB CD #5*	DISAB CD #6*	DISAB CD #7*	504 EXIT DATE

#### SISR71 504 Student Summary Count Report

**DESCRIPTION:** Shows a list of counts by Disability Category Code (horizontally) and by Grade (vertically). The "by disability category" totals are a true total of the numbers represented on this report, whereas the "by grade" totals represent student totals. For example, if you see one count of 03 ADHD and one count 04 Academic/Learning under the Grade K column, but the total at the bottom is 1, this means that one student in kindergarten had those two Disability Category Codes. This report is not static and numbers may be added or deleted each day you run the report

REPORT: SISR71 RUN DATE: 4/16/2014					ST 50	UDENT I 4 STUDE	NFORMA INT SUM	NT OF E ATION SY MARY C 013 N 2013-2	OUNT	514					RUN TI	AGE: ME: 1:10	1 of 1 17 PM
LEA:																	
DISABILITY CD & DESC	INF	PRE SCH	PRE K	к	01	02	03	04	05	06	07	08	09	10	11		DISAB
01 Dyslexia	0	0	0	0	0	0	1	1	1	0	1	0	0	0	0	2	6
02 Dysgraphia	0	0	0	0	0	0	0	0	0	0	0	0	0	0	0	0	0
03 ADHD	0	0	0	0	0	1	9	5	8	2	3	6	2	4	2	1	43
04 Academic/Learning	0	0	0	0	0	0	0	0	0	4	1	2	1	1	0	0	9
05 Behavior Disorder	0	0	0	0	0	0	0	0	0	0	0	0	0	0	0	0	0
06 Opp. Def. Disorder	0	0	0	0	0	0	0	0	0	0	0	0	0	0	0	0	0
07 Anxiety Disorder	0	0	0	0	0	0	0	0	0	0	0	0	0	0	0	0	0
08 Bipolar Disorder	0	0	0	0	0	0	0	0	0	0	0	0	0	0	0	0	0
09 Aspergers/Tourettes	0	0	0	0	0	0	0	0	0	0	0	0	1	0	0	0	1
10 Diabetes/Hypoglycem.	0	0	0	0	0	0	0	0	1	0	0	0	0	0	0	0	1
11 Severe Asthma/Resp.	0	0	0	0	0	0	0	0	0	0	0	0	0	0	0	0	0
12 Severe Allergies	0	0	0	0	0	0	0	0	0	0	0	0	0	0	0	0	0
13 Chronic Fatigue	0	0	0	0	0	0	0	0	0	0	0	0	0	0	0	0	0
14 Migraine Headaches	0	0	0	0	0	0	0	0	0	0	0	0	0	0	0	0	0
15 Missing Body Part	0	0	0	0	0	0	0	0	0	0	0	0	0	0	0	0	0
16 Eye Abnormality	0	0	0	0	0	1	0	0	0	0	0	0	0	0	0	0	1
17 Ear Abnormality	0	0	0	0	0	0	0	0	0	0	0	0	0	0	0	0	0
18 Eating Disorder	0	0	0	0	0	0	0	0	0	0	0	0	0	0	0	0	0
19 Bladder Disorder	0	0	0	0	0	0	0	0	0	0	0	0	0	0	0	0	0
20 Neurologic. Disorder	0	0	0	0	0	0	0	0	0	0	0	0	0	0	0	1	1
21 Circulatory/Endo.	0	0	0	0	0	0	0	0	0	0	0	0	0	0	0	0	0
22 Rare Disease	0	0	0	0	0	0	0	0	0	0	0	1	0	0	0	0	1
23 Drug-Related	0	0	0	0	0	0	0	0	0	0	0	0	0	0	0	0	0
24 Other Soc./Emotional	0	0	0	0	0	0	0	0	0	0	0	0	0	0	0	0	0
25 Other Medical	0	0	0	0	0	0	0	1	1	0	0	1	0	0	0	0	3
STUDENT TOTAL	0	0	0	0	0	2	9	7	11	5	4	9	3	4	2	3	

# SISR72 504 Compliance Report

**DESCRIPTION:** Listing of 504 students, grouped by Site Code and sorted by Last Name, whose last IAP Review date is over a year old according to the last IAP Review date submitted to SIS. This report is not static and new names may be added each day you run the report according to their last IAP Review date.

REPORT: SISR72 RUN DATE: 9/4/2014		STUDE 504	DEPARTMEN NT INFORMAT COMPLIANCE 10/01/201 DOL SESSION	FION SYSTEREPORT	TEM						AGE: 1 of 8 IE: 12:10:31 PM	
LEA: 022 Grant Parish												
SITE: 022002 Grant Junior High School												
STUDENT NAME	STATE ID	REVIEW DT	LAST 504 EVAL DT	DISAB CD #1*	DISAB CD #2*	DISAB CD #3*	DISAB CD #4*	DISAB CD #5*	DISAB CD #6*	DISAB CD #7*	504 EXIT DATE	

#### SISR73 504 Evaluation Management Roster

**DESCRIPTION:** Listing of 504 students, grouped by Site Code and sorted by Last Name, whose next IAP Review is coming due (based on a 1-year review increment) per the last IAP Review date submitted to SIS. Also, shows 504 students whose next 504 Evaluation Date is coming due (based on a 3-year review increment) per the last 504 Evaluation date submitted to SIS. This report is not static and names may be added or deleted each day you run the report

REPORT: SISR73 RUN DATE: 9/4/2014			ST	UDENT	INFORM	ATION S	SYSTEM					RUN TIME:	
				SCHOO	L SESSI	ON 2014	-2015						
LEA: 022 Grant Parish													
SITE: 022002 Grant Junio	or High School												
				*DISA	*DISA	*DISA	*DISA	*DISA	*DISA	*DISA	*DAYS		
	STATE	LAST IAP	LAST 504	B	в	B	в	B	B	B	UNTIL	*DAYS UNTIL	<b>504 EXIT</b>
STUDENT NAME	ID	REVIEW DT	EVAL DT	CD #1	CD #2	CD #3	CD #4	CD #5	CD #6	CD #7	IAP REV DT	NEXT EVAL DT	DT

#### SISR74 504 Status in Previous Enrollment Roster

**DESCRIPTION:** Listing of 504 students, grouped by Site Code and sorted by Last Name, whose previous enrollment had a 504 record. Also, shows which students were previously enrolled with a 504 record, but are currently enrolled with no 504 record. This report is not static and names may be added or deleted each day you run the report

REPORT: SISR74 RUN DATE: 9/4/2014			504	STUE	DENT INFO	ORMATION	LLMENT RO					RU	PAGE: N TIME: 12	1 of 4 :13:53 PM	
LEA: 022 Grant Parish															
SITE: 022002 Grant Junior	High Schoo														
STUDENT NAME	STATE ID	BIRTH DT	SITE CD	ENTRY DT	EXIT DT	IAP REV DT	LAST 504 EVAL DT	DISAB CD #1*	DISAB CD #2*	DISAB CD #3*	DISAB CD #4*	DISAB CD #5*	DISAB CD #6*	DISAB CD #7*	

# **APPENDIX D – ERROR CODES & MESSAGES**

The following error code definitions describe error messages that may be received after processing data for the Student Information System (SIS). These messages are designed to facilitate the correction of errors before data are resubmitted.

Errors beginning with the noted number relate to the particular type of SIS data being submitted. For batch uploads, this includes the record type being submitted in the upload file. For online updates, this includes the record type being submitted on the update screens:

Error Code begins with	SIS Data Type	SIS Batch Upload Record Type	SIS Online TAB and Screen
0	All data types	Administrative Error	Student: Update or Upload Screens
1	All data types	All record types	Student: Update or Upload Screens
2	Demographic Data	010	Student: Profile Screen
3	Enrollment Data	040	Student: Enrollment Screen
5	Class Schedule	110	Student: Class Schedule
6	Address Data	120	N/A
7	Section 504 Data	130	Student: 504 Screen
	Program	050	Student: Program Screen
8	Event Data	007, 093, 094	Event: Update or Upload Screens
	Discipline Data	091, 092	Student: Discipline or Event Desc
9	Warnings	Upload Error Report	N/A
U	eScholar Validations	All record types	Student: Update or Upload Screens

ERROR CODE	ERROR MESSAGE	CAUSE	SOLUTION
001 002	Student Profile ADD or UPDATE not allowed	Function is restricted by administrative settings.	You cannot ADD OR UPDATE a student at this time.
003 004 005	Enrollment Add, Update, or Delete not allowed	Function is restricted by administrative settings.	You cannot ADD, UPDATE or DELETE an enrollment for a student at this time.
009 010	Class Schedule ADD or DELETE not allowed	Function is restricted by administrative settings.	You cannot ADD or DELETE Class Schedules at this time.
011 012 013	Address ADD, UPDATE or DELETE not allowed	Function is restricted by administrative settings.	You cannot ADD, UPDATE or DELETE student address data at this time.
014 015 016	504 Student ADD, UPDATE or DELETE not allowed	Function is restricted by administrative settings.	You cannot ADD, UPDATE or DELETE 504 student data at this time.

ERROR CODE	ERROR MESSAGE	CAUSE	SOLUTION
017 018 019	Event ADD, UPDATE or DELETE not allowed	Function is restricted by administrative settings.	You cannot ADD, UPDATE or DELETE Event data at this time.
020 021 022	Perpetrator ADD, UPDATE or DELETE not allowed	Function is restricted by administrative settings.	You cannot ADD, UPDATE or DELETE Perpetrator data at this time.
023 024 025	Action ADD, UPDATE or DELETE not allowed	Function is restricted by administrative settings.	You cannot ADD, UPDATE or DELETE Actions and Interventions data at this time.
026 027 028	Victim ADD, UPDATE or DELETE not allowed	Function is restricted by administrative settings.	You cannot ADD, UPDATE or DELETE Victim data at this time.
029 030 031	Program ADD, UPDATE or DELETE not allowed	Function is restricted by administrative settings.	You cannot ADD, UPDATE or DELETE Program data at this time.
100	Invalid record length	One or more records in the upload file are not the correct length.	Verify and correct the record layouts within the upload file. Beginning 2015- 16, ensures the record conforms to the non-PII format.
101	Invalid Record Type	A record in the upload file contains an invalid <u>Record Type</u> <u>Code</u> .	For each record type within the upload file, verify and correct the <u>Record Type</u> <u>Code</u> .
102	Invalid System Indicator	A record in the upload file contains an invalid <u>System</u> <u>Indicator</u> code.	For each record type within the upload file, verify the <u>System Indicator</u> is "SIS", then correct and resubmit as necessary.
103	Invalid LEA Code	A record in the upload file contains an invalid three-digit <u>LEA code</u> .	Verify and correct the three-digit <u>LEA</u> <u>code</u> .
104	Invalid School Session Year	A record in the upload file contains an invalid <u>School</u> <u>Session</u> .	Verify the <u>School Session</u> is expressed in two valid, consecutive years (Example: 20152016), then, correct and then resubmit as necessary.
U01	Invalid Secure ID	An attempt was made to process a student's record that contained an invalid Secure ID.	Verify a valid 10-digit numeric Secure ID has been entered and exists for the student in the eScholar Louisiana Secure ID system.
U02	Secure ID does not exist	For the LEA and/or Site Code, an attempt was made to submit record(s) for a student who has not been assigned a <u>Secure ID</u> .	For the LEA and Site Code, ensure the student has been submitted and assigned a Secure ID by the eScholar Louisiana Secure ID system.

ERROR CODE	ERROR MESSAGE	CAUSE	SOLUTION
U03	Student's First Name not matched	An attempt was made to process a student's record with a <u>Partial</u> <u>First Name</u> that does not match the student's Partial First Name in the eScholar Louisiana Secure ID System.	Verify the student's <u>Partial First Name</u> is the same as submitted to the eScholar Louisiana Secure ID system.
U04	Student's Last Name not matched	An attempt was made to process a student's record with a <u>Partial</u> <u>Last Name</u> that does not match the student's Partial Last Name in the eScholar Louisiana Secure ID System.	Verify the student's <u>Partial Last Name</u> is the same as submitted to the eScholar Louisiana Secure ID system.
U05	Student's Local ID not matched	An attempt was made to process a student's record with a Local ID that does not match the student's Local ID in the eScholar Louisiana Secure ID System.	Verify the student's <u>Local ID</u> is the same as submitted to the eScholar Louisiana Secure ID system.
U06	Student's Day of Birth not matched	An attempt was made to process a student's record which contained a <u>Day of Birth</u> that does not match the student's Day of Birth in the eScholar Louisiana Secure ID System.	Verify the student's <u>Day of Birth</u> is valid and is the same as submitted to the eScholar Louisiana Secure ID system.
U07	Student's Ethnicity not matched	An attempt was made to process a student's record that contained an <u>Ethnic Code</u> that does not match the student's Ethnic Code in the eScholar Louisiana Secure ID System.	Verify the student's <u>Ethnic Code</u> is correct and is the same as submitted to the eScholar Louisiana Secure ID System.
U08	Student's Gender not matched	An attempt was made to process a student's record that contained a <u>Sex Code</u> that does not match the student's gender in the eScholar Louisiana Secure ID System.	Verify the student's <u>Sex Code</u> is correct and is the same as submitted for the student to the eScholar Louisiana Secure ID System.
U09	Residing Parish of Student's Address not matched	An attempt was made to process a student's record that contained a Residing Parish that does not match the student's Residing Parish in the eScholar Louisiana Secure ID System.	Verify the student's 2-digit Residing Parish is correct and is the same as submitted for the student to the eScholar Louisiana Secure ID System.

ERROR CODE	ERROR MESSAGE	CAUSE	SOLUTION
U10	Zip code of Student's Address not matched	An attempt was made to process a student's record that contained a Zip Code that does not match the student's Zip Code in the eScholar Louisiana Secure ID System.	Verify the student's 5-digit Zip Code is correct and is the same as submitted for the student to the eScholar Louisiana Secure ID System.
200	Secure ID exists for another student in LEA	Upload: More than one <u>Demographic Record (010)</u> using the same Secure ID was found in your upload file. Online: The Secure ID already exists in eScholar Louisiana Secure ID System.	Verify the student's Secure ID is correct
201	Another student with same Reassign Secure ID exists	Online: The Secure ID already exists in the eScholar Louisiana Secure ID System.	Verify the student's Secure ID is correct
212	Reassign Secure ID equal to Secure ID	Online: The Secure ID and the Reassignment Secure ID contain the same number.	Verify the student's Secure ID is correct
213	Matching Secure ID required for Matching Sponsor	Matching Sponsor cannot be entered without Matching ID	Enter a valid Secure ID in Matching ID field
214	Matching Sponsor required for Matching Secure ID	ONLINE: An attempt was made to enter Matching Secure ID without a Matching Sponsor	Enter a valid LEA Code in Matching Sponsor field.
216	Matching Secure ID equal to Secure ID	ONLINE: An attempt was made to enter a Matching Secure ID that equals the Secure ID	Verify the Matching Secure ID and reenter
217	Matching Sponsor cannot be your own	An attempt was made to enter a matching Sponsor Code that equals your own Sponsor Code	Verify the Matching Sponsor Code and reenter
220	Invalid Partial Last Name	First 3 characters of student's Last name are required.	Verify the student's <u>Partial Last Name</u> and resubmit as necessary
221	Invalid Partial First Name	First character of student's First name is required.	Verify the student's correct <u>Partial First</u> <u>Name</u> and resubmit as necessary
240	Invalid Day of Birth	Must be a valid day and month combination	Verify the student's correct Day of Birth and resubmit as necessary
250	Invalid Sex Code	A <u>Demographic Record (010)</u> contained an invalid value in the <u>Sex Code</u> field.	Verify and correct the student's <u>Sex</u> <u>Code</u> ("Y" or "N").
261	Only 'Y' or 'N' is	A Demographic Record (010)	Verify and correct the student's

ERROR CODE	ERROR MESSAGE	CAUSE	SOLUTION
	acceptable for Ethnicity/Race	contained an invalid value in the <u>Ethnicity/Race Flag</u> field.	Ethnicity/Race Flag ("Y" or "N").
262	At least one Ethnicity/Race Flag must be a 'Y'	A <u>Demographic Record (010)</u> does not contain a "y" in at least one of the <u>Ethnicity/Race Flag</u> fields.	Verify and correct the student's <u>Ethnicity/Race Flag</u> At least one of the fields must contain a 'Y'
266	Invalid Birth Country	A <u>Demographic Record (010)</u> contained an invalid <u>Country of</u> <u>Birth Code</u> .	Verify and correct the student's <u>Country</u> of <u>Birth Code</u> .
268	First Entry Date into U.S. is missing	A <u>Demographic Record (010)</u> contained an invalid <u>First Entry</u> <u>Into U.S</u> date since the student's Country of birth is not "US".	Verify and submit the student's <u>First</u> <u>Entry Into U.S.</u> date if not a naturally born U.S. citizen or change student's <u>country of birth code</u> to "US" NOTE: When not in use, this field must be filled with spaces (not zeros).
269	First Entry Date into U.S. not allowed	A <u>Demographic Record (010)</u> contained the student's <u>Country</u> <u>of Birth</u> as "US". If born in U.S., then, a <u>First Entry Date</u> is not allowed.	Verify and correct the student's <u>Country</u> of <u>Birth</u> .
270	First Entry Date into U.S. > Entry Date	A <u>Demographic Record (010)</u> contained the student's <u>First</u> <u>Entry Date</u> in US after the <u>enrollment date</u> .	Verify and correct the student's <u>First</u> <u>Entry Date</u> .
300	No Enrollments for Student Secure ID	No <u>Enrollment Record (040)</u> was transmitted for the Secure ID indicated, but there was a <u>Demographic Record (010)</u> and/or Discipline Record(s) included.	Add the student's <u>Enrollment/Exit</u> <u>Record (040)</u> and resubmit the entire upload file. Each student must have one <u>Demographic (010)</u> and at least one <u>Enrollment/Exit Record (040)</u> .
302	Overlapping Enrollments	An attempt was made to process an <u>Enrollment/Exit Record (040)</u> with two active Enrollment records; that is, the student appears to be actively enrolled in more than one school at the same time.	Verify the correct entry and exit dates for each <u>Enrollment/Exit Record (040)</u> and then resubmit as necessary. <b>Note:</b> Entry date of record with overlapping date will be displayed in error message.
303	Calendar Code required	An <u>Enrollment/Exit Record (040)</u> contains a blank <u>Calendar Code</u> .	Verify and correct <u>Calendar Code</u> for the student.
304	Invalid Calendar Code	An <u>Enrollment/Exit Record (040)</u> contains an invalid <u>Calendar</u> <u>Code</u> for the LEA.	Verify the <u>Calendar Code</u> exists in the School Calendar System for the LEA and the particular site at which the student is enrolled.

ERROR CODE	ERROR MESSAGE	CAUSE	SOLUTION
310	Invalid Entry Date	An <u>Enrollment/Exit Record (040)</u> contains an invalid <u>Entry Date</u> .	Verify the Entry Date.is correct for this student (i.e., Month > 0 and < 13, Day > 0 and < the maximum number of days in the month entered, and Year > 1900).
311	Entry Date greater than Current date	Entry Date cannot be greater than "run date" as noted at the top of the Error Report.	Correct the student's Date. On the <u>Enrollment/Exit Record (040)</u> .
312	Entry Date less than Beginning of School Year	An <u>Enrollment/Exit Record (040)</u> for a student contains an <u>Entry</u> <u>Date</u> which is prior to the first day of school for the specified <u>School Session</u> .	Verify that the <u>LEA Code</u> , <u>School/Site</u> <u>Code</u> , <u>School Session</u> year and <u>Entry</u> <u>Date</u> are correct. In addition, verify that the school calendar has been entered correctly for this school. <u>Entry Date</u> cannot be prior to the first day of school as entered on school calendar.
313	Entry Date greater than End of School Year	An <u>Enrollment/Exit Record (040)</u> for a student contains an <u>Entry</u> <u>Date</u> which is after the last day of school.	Verify that the <u>LEA code</u> , <u>School/Site</u> <u>Code</u> , <u>School Session</u> and <u>Entry Date</u> are correct for this file. Entry Date cannot exceed date of the last day of school as entered on school calendar.
314	Entry Date less than Date School was opened	An <u>Enrollment/Exit Record (040)</u> for a student contains a <u>School/Site Code</u> which, when compared against the Sponsor Site Database, was found to be a site which was not yet opened as of the <u>Entry Date</u> entered on the student record.	Verify the correct <u>Entry Date</u> . (Direct questions to <u>SystemSupport@la.gov</u> ).
315	Entry Date greater than Date School was closed	An attempt was made to process an <u>Enrollment/Exit Record (040)</u> for a student whose school has permanently closed, and this closing date precedes the student's <u>Entry Date</u> .	Verify that the <u>LEA code</u> , <u>School/Site</u> <u>Code</u> , <u>School Session</u> and <u>Entry Date</u> are correct. The School Closing Date as entered on the Sponsor Site Database cannot precede the <u>Entry Date</u> . (Direct questions to <u>SystemSupport@la.gov</u> ).
316	Entry Date not equal first day of school	An attempt was made to process and <u>Enrollment/Exit Record</u> (040) with an <u>Entry Reason Code</u> of E1 (Original Enrollment) and an <u>Entry Date</u> > or < the first day of school. (Applies to grades 1- 12,T9.)	Verify the Entry Reason Code and Entry Date and resubmit. If the Entry Reason Code is E1, then the Entry Date must equal the first day of school for grades 1-12, T9.

ERROR CODE	ERROR MESSAGE	CAUSE	SOLUTION
317	Entry Date Prior to Student's Birth Date	The student's <u>Entry Date</u> is prior to the students Birth Date.	Verify the correct <u>Entry Date</u> . If correct, verify and correct the student's Date of Birth in the Secure ID System.
319	Entry Date does not fall on instructional day	The <u>Entry Date</u> on an <u>Enrollment/Exit Record (040)</u> does not occur on an instructional day as submitted on the calendar(s) provided by the district.	Verify and correct <u>Entry Date</u> .
320	Invalid Entry Reason	An <u>Enrollment/Exit Record (040)</u> has an invalid school <u>Entry</u> <u>Reason Code</u> .	Verify and correct the school <u>Entry</u> <u>Reason Code</u> .
321	E1 Entry Reason Required for Exit Reason 18	An <u>Enrollment/Exit record (040)</u> has an <u>Exit Reason Code</u> 18 (No Show) with an <u>Entry Reason</u> <u>Code</u> other than E1.	Verify and correct the <u>Entry Reason</u> <u>Code</u> or <u>Exit reason Code</u> .
322	Improper Entry Reason: Prior Year Enrollment	Entry Reason Code A1 or A2 was not used on a rollover student who was enrolled with A1 or A2 during the prior year in the same school.	Verify and correct the <u>Entry Reason</u> <u>Code</u> .
323	Incorrect Entry Reason: Prior Year Enrollment	Entry Reason Code other than E1, A1, or A2 was used on a rollover student. This student was enrolled during the prior year in same LEA, and did not exit. Only applies to entry dates on first day of school, grades 1 – 12.	Verify and correct the <u>Entry Reason</u> <u>Code</u> .
324	Entry Reason E1 used on student not a Rollover	Entry Reason Code E1 was used for a student with no prior year enrollment. E1 is reserved for rollover students (prior year enrollment in same LEA without exiting).	Verify and correct the <u>Entry Reason</u> <u>Code</u> .
325	Invalid Grade Placement	An <u>Enrollment/Exit record (040)</u> has an invalid <u>Grade Placement</u> code.	Verify and correct the <u>Grade Placement</u> code.

ERROR CODE	ERROR MESSAGE	CAUSE	SOLUTION
326	Grade is not offered in School/Site indicated	An attempt was made to process an <u>Enrollment/Exit record (040)</u> in which the <u>Grade Placement</u> did not match the grade configuration noted on the Sponsor Site database.	Verify the correct <u>Grade Placement</u> and <u>School/Site Code</u> . (Direct questions to <u>SystemSupport@la.gov</u> ) and to verify the grade configuration for the site indicated on the Sponsor Site database.
327	Incorrect Institution Type for Grade	An attempt was made to process an Enrollment/Exit record (040) in which the Grade Placement (PK-12, T9) is not allowed for school/site code with Institution Type other than 01(school) or 07 (education site—not a school) on Sponsor Site Database.	Verify the correct <u>Grade Placement</u> of student. (Direct questions to <u>SystemSupport@la.gov</u> ) to verify the Institution Type for the site indicated on the Sponsor Site database. You cannot report students in grades PK-12, T9 at Central Office Sites (XXX700 or XXX000.)
330	Invalid Enrollment School/Site	An attempt was made to process a Record with an incorrect Sponsor Site Database school/site code.	Verify the correct <u>school/site code</u> . (Direct questions about the school/site codes to <u>SystemSupport@la.gov</u> ).
331	Enrollment School/Site not allowed on SIS	An attempt was made to process an Enrollment/Exit record (040) with a <u>School/Site</u> that is not included on the Sponsor Site Database (SPS), or the SIS 'flag' is not 'yes' in SPS.	Verify that the <u>LEA code</u> , <u>School/Site</u> <u>Code</u> and <u>School Session</u> are correct for this file. The School/Site Code on the file must correspond to a school listed on the Sponsor Site Database. (Direct questions about the school/site codes to <u>SystemSupport@la.gov</u> ).
332	First 3 positions of Enrollment Site not = LEA	An attempt was made to process an <u>Enrollment/Exit record (040)</u> in which the first three positions of the <u>School/Site Code</u> did not match the LEA Code.	Verify that the correct School/Site Code has been entered. The first three digits of the School/Site Code must match the LEA Code.
345	Invalid Free/Reduced Lunch	An attempt was made to process a Record with an incorrect <u>Free</u> <u>or Reduced Price</u> <u>Lunch/Breakfast Eligibility code</u>	Verify that the correct <u>Free or Reduced</u> <u>Price Lunch/Breakfast Eligibility code</u> code is used.
351	Days Absent must be whole or half days	A number other than "0" or "5" was sent in the last field of the <u>absences</u> field.	Verify that the correct number was entered in the Absences field. An implied decimal exists; for example, if a student is absent five and a half days, this field should contain 0055.
352	Days Absent must be numeric	An attempt was made to process a Record with a combination of numeric and non-numeric data in the <u>absences</u> field.	If no absences exist, this field must be filled with zeros (0000). If absences exist, the data must be entirely numeric

ERROR CODE	ERROR MESSAGE	CAUSE	SOLUTION
353	Days Absent exceeds enrollment days	An attempt was made to process a Record with more <u>absences</u> than possible days enrolled at that site.	Verify the number of absences at that site and resubmit.
354	Days Absent less than Days Suspended	The total number of <u>absences</u> for this enrollment is less than the number of days student was suspended out of school.	Correct the number of absences so they are at least equal to number of school days student was suspended out-of- school. Note: If student was suspended out-of-school more than once, the total must equal combined number of days suspended.
355	Invalid Pre-Kindergarten Funding Source	An attempt was made to process a Record with an invalid <u>Pre-</u> <u>Kindergarten Funding Source</u> <u>Code</u> .	Verify that the Pre-Kindergarten Funding Source Code is correct.
356	Pre-K Funding Source Required for Grade	An attempt was made to process a Record that did not contain a <u>Pre-K Funding Source Code</u> for a student with a <u>grade code</u> of 24 (Pre-Kindergarten).	Verify the correct grade code for the student. If grade code 24 is correct, provide an appropriate Pre-K Funding Source Code for that student.
357	Pre-K Funding Source not allowed for Grade	An attempt was made to process a Record that contained a <u>Pre-K</u> <u>Funding Source code</u> for a student whose <u>Grade Placement</u> is not coded 24 (Pre- Kindergarten) or 20 (Preschool).	Verify the correct <u>Grade Placement</u> code for the student's record.
358	Grade Placement Invalid for Exit Reason 35	An Exit Reason Code 35 (Transferred to LEA-monitored Adult Ed) was transmitted with a Grade Placement than grade placement represented in a previous enrollment record with the exit reason code 35.	Verify that the Exit Reason Code and Grade Placement codes are correct. If a student has been exited with exit reason code 35 in a previous enrollment record, the Grade Placement code of current enrollment record must be equal to the grade level represented in that previous enrollment record. Districts must keep the student enrolled in the same grade level when reporting him as still enrolled across the years.
360	Invalid Exit Date	An attempt was made to process an Enrollment/Exit record (040) that contained an invalid date in the Exit Date field.	Verify that the <u>Exit Date</u> is correct for this student. Verify that the Exit Date is a valid date (Month > 0 and < 13, Day > 0 and < the maximum number of days in the month entered, and Year > 1900). In addition, verify that the Exit Date is greater than or equal to the student's <u>Entry Date</u> .

ERROR CODE	ERROR MESSAGE	CAUSE	SOLUTION
361	Exit Date Prior to Entry Date	An attempt was made to process an <u>Enrollment/Exit record (040)</u> with an invalid <u>Exit Date</u> .	Verify that the <u>Student ID</u> , <u>LEA Code</u> , <u>Site Code</u> , <u>School Session</u> , and <u>Exit Date</u> are correct for this student. Also, verify that the student has been successfully enrolled in this school. If not, resubmit the student's entire file. Exit Date cannot precede the student's <u>Enrollment Date</u> .
362	Exit Date greater than Current Date	The <u>Exit Date</u> cannot be greater than "run date" as noted at the top of the Error Report.	Correct the student's Exit Date on the Enrollment/Exit Record (040) and resubmit
363	Exit Date less than Beginning of School Year	An attempt was made to process an <u>Enrollment/Exit record (040)</u> for a student whose <u>Exit Date</u> is prior to the first day of school for the specified session.	Verify that the <u>LEA Code</u> , <u>School/Site</u> <u>Code</u> , <u>School Session year</u> , and <u>Exit Date</u> are correct for this record. In addition, verify that the <u>school calendar</u> has been entered correctly for this school. Exit Date cannot be prior to date of first day of school as entered on the school calendar.
364	Exit Date greater than End of School Year	An attempt was made to process an <u>Enrollment/Exit record (040)</u> for a student who's <u>Exit Date</u> exceeds the date of the last day of school.	Verify that the <u>LEA code</u> , <u>School/Site</u> <u>Code</u> , <u>School Session</u> and <u>Exit Date</u> are correct for this record. Exit Date cannot exceed date of the last day of school as entered on school calendar.
365	Exit Date less than Date School was Opened	An <u>Enrollment/Exit record (040)</u> has an <u>Exit Date</u> less than the date the school was opened, as noted on the Sponsor Site Database.	Verify the correct Exit Date and resubmit.
366	Exit Date greater than Date School was Closed	An <u>Enrollment/Exit record (040)</u> has an <u>Exit Date</u> after the permanently closed date for the School/Site Code.	Verify that the <u>LEA Code</u> , <u>School/Site</u> <u>Code</u> , <u>School Session</u> , and <u>Exit Date</u> are correct for this <u>Record</u> . The School Closing Date as entered on the Sponsor Site Database cannot precede the Exit Date.
367	Exit Date invalid for Exit Reason code 18	An <u>Enrollment/Exit record (040)</u> has an invalid <u>Exit Date</u> for <u>Exit</u> <u>Reason Code</u> 18.	Determine whether the correct Exit Reason Code was submitted. If Exit Reason 18 is used correctly, the Exit Date must be on or before October 1 (or September 30, or October 2, depending on which day of the week October 1 falls).

ERROR CODE	ERROR MESSAGE	CAUSE	SOLUTION
368	Exit Date required for Closed School/Site	An <u>Enrollment/Exit record (040)</u> contains a <u>School/Site</u> that has a closed date on the Sponsor Site database.	Confirm the correct a <u>School/Site</u> and its closing date. If the school/site is closed, resubmit the student records with an <u>Exit Date</u> and appropriate <u>Exit</u> <u>Reason Code</u> . (Direct questions about the school/site codes to <u>SystemSupport@la.gov</u> ).for questions regarding school/site codes.
369	Exit Date does not fall on Instructional Day	The Exit Date on an Enrollment/Exit record (040) does not occur on an instructional day as submitted on the calendar(s) provided by the district.	Verify and correct the <u>Exit date</u> .
370	Invalid Exit Reason	An <u>Enrollment/Exit record (040)</u> contains an invalid <u>Exit Reason</u> <u>Code</u> .	Verify and correct the Exit Reason Code.
371	Absences not allowed with Exit Reason 18	An <u>Enrollment/Exit record (040)</u> with <u>Exit Reason Code</u> 18 (No show) has absences recorded .	Make sure the absences field is blank for a student exited with <u>Exit Reason</u> <u>Code</u> 18 (No Show).
373	No valid Discipline Type for Exit Reason 01	If <u>Exit Reason Code</u> is 01 (Expelled) on the <u>Enrollment/Exit record (040)</u> , then the corresponding <u>Disciplinary Type</u> on the Discipline record must be 3 (Expulsion/Out-of-School).	If a student has been exited with <u>Exit</u> <u>Reason Code</u> is 01 (Expelled), ensure the submitted Discipline record contains a Disciplinary Type Code of 3 (Expulsion/Out-of-School).
374	Grade Placement Invalid for Exit Reason 04	An <u>Exit Reason Code</u> 04 (Graduated) on the <u>Enrollment/Exit record (040)</u> , was submitted with a <u>Grade</u> <u>Placement Code</u> other than 12.	Verify that the <u>Exit Reason Code</u> and <u>Grade Placement Code</u> are correct. If a student has graduated, the Grade Placement code must be 12.
375	Invalid Dropout Reason	An <u>Enrollment/Exit record (040)</u> contains an invalid value for the <u>Dropout Reason Code</u> .	<ul> <li>A <u>Dropout Reason Code</u> should only be provided for:</li> <li><u>Exit Reason Code</u>=02 (Dropped Out), or</li> <li><u>Exit Reason Code</u>=11 (Transferred to Adult Education), or</li> <li><u>Exit Reason Code</u>=13 (Transferred to Vocational Technical School).</li> <li>Verify that <u>Dropout Reason Code</u> is correct for this student. Otherwise leave blank.</li> </ul>

ERROR CODE	ERROR MESSAGE	CAUSE	SOLUTION
376	Dropout Reason required for Exit Reason 02	An <u>Enrollment/Exit record (040)</u> that contains an <u>Exit Reason</u> <u>Code</u> of 02 (Dropped Out) without the accompanying <u>Dropout Reason Code</u> .	If <u>Exit Reason Code</u> 02 (Dropped Out) is valid, submit a valid <u>Dropout Reason</u> <u>Code</u> .
377	Dropout Reason Not Allowed for Exit Reason	An <u>Enrollment/Exit record (040)</u> contains an invalid value for the <u>Dropout Reason Code</u>	<ul> <li>A <u>Dropout Reason Code</u> should only be provided for:</li> <li><u>Exit Reason Code</u>=02 (Dropped Out), or</li> <li><u>Exit Reason Code</u>=11 (Transferred to Adult Education), or</li> <li><u>Exit Reason Code</u>=13 (Transferred to Vocational Technical School).</li> <li>Verify the <u>Student ID</u>, <u>LEA Code</u>, <u>Site</u> <u>Code</u>, <u>School Session</u>, and <u>Exit Reason</u> <u>Code</u>_are correct</li> </ul>
378	Entry & Exit Date Must = 1 <sup>st</sup> day School for Exit Reason	An Enrollment/Exit record (040) with Exit Reason Code 18 (No Show) contains an entry date and exit date not which are not both the first day of school.	Verify and correct <u>Entry Date</u> and <u>Exit</u> <u>Date</u> .
379	No matching Enrollment with Grade Reassignment	An attempt was made to process an Enrollment/Exit record (040) with Exit reason Code 15 (exit from one grade for reassignment to another grade) without a corresponding Enrollment/Exit Record (040) to re-enroll the student.	Verify that a corresponding <u>Enrollment/Exit Record (040)</u> is submitted with <u>Entry date</u> equal to the same day or next day as the Exit Date on the <u>Enrollment/Exit Record (040)</u> with <u>Exit reason Code</u> 15.
380	Language required	An <u>Enrollment/Exit record (040)</u> contains a blank <u>Language Code</u> .	Verify and correct the Language Code.
381	English Proficiency required	An <u>Enrollment/Exit record (040)</u> contains a blank <u>English</u> <u>Proficiency Code</u> .	Verify and include the <u>English</u> <u>Proficiency Code.</u>
382	LEP Funding Source required	An attempt was made to process an Enrollment/Exit record (040) for a student with no LEP Funding Source Code when the Limited English Proficiency code is set to 02. The LEP Funding Source Code is required if the English Proficiency Code is 02.	Include the <u>LEP Funding Source Code</u> in all records for which English Proficiency Code is 02.

ERROR CODE	ERROR MESSAGE	CAUSE	SOLUTION
383	Invalid Language	An <u>Enrollment/Exit record (040)</u> contains an invalid <u>Language</u> <u>Code</u> .	Verify and correct the <u>Language Code</u> .
384	Invalid English Proficiency	An <u>Enrollment/Exit record (040)</u> contains an invalid <u>English</u> <u>Proficiency Code</u> .	Verify and correct the <u>English</u> <u>Proficiency Code</u> and resubmit.
385	Invalid LEP Funding	An <u>Enrollment/Exit record (040)</u> contains an invalid <u>LEP Funding</u> <u>Source Code</u> .	Verify and correct the <u>LEP Funding</u> <u>Source Code</u> .
386	Invalid Option	An <u>Enrollment/Exit record (040)</u> contains an invalid <u>Option Code</u> .	Verify and correct the Option Code.
389	Grade Disagrees with Option	An <u>Enrollment/Exit record (040)</u> contains a Code that is not valid for the <u>Grade Placement</u> .	Verify <u>Option Code</u> and <u>Grade</u> <u>Placement</u> for this student's enrollment.
392	LEP Funding invalid if fully English proficient	An attempt was made to process an <u>Enrollment/Exit record (040)</u> with a <u>LEP Funding Source Code</u> when the English Proficiency code is set to 01. The LEP Funding Source Code must be blank if student is fully English proficient.	Change the LEP Funding Source Code to blank or change the English Proficiency code to 02.
393	Invalid Truancy Flag	An <u>Enrollment/Exit record (040)</u> contains a <u>Truancy Flag</u> with a value other than a 'Y' or 'N'.	Determine whether the child is truant for the given enrollment record and send either a 'Y' or 'N'
394	Invalid Homeless Indicator	An <u>Enrollment/Exit record (040)</u> contains an invalid <u>Homeless</u> <u>Indicator Code</u> . Must be 1, 2, 3, or 4 if a student is homeless, otherwise blank.	Verify and correct the <u>Homeless</u> <u>Indicator Code</u> .
395	English Proficiency not = 01, Language = English	For a student to be considered (LEP) Limited English proficient (English Proficiency code of 02) their primary language code cannot be 034, English.	If a student has qualified for LEP determine what their true primary language code is and send this. If the student is not LEP then send in an English Proficiency code of 01.
396	Home Base Site required for alternative sites	A student attends an alternative school (based on this school's classification in SPS) and you must supply a <u>Home Based Site</u> <u>Code</u> to route the student's information to their home based school.	Send a Home Based Site Code to route the student's information to the school that actually sent a student to the alternative school or Options 3 program (prior to 2011/2012). If your school was incorrectly flagged as an alternative school you may have the school designation changed on SPS.

ERROR CODE	ERROR MESSAGE	CAUSE	SOLUTION
398	Invalid Home Base Site	A <u>Home Based Site Code</u> was sent to route a student's information to an invalid or ineligible site. School may not be flagged to allow SIS data on SPS.	If data in error is Site Code, then, home based school is closed or is an alternative school (based on this school's classification in SPS). You may have to get the school designations changed on SPS.
399	Home Base Site not allowed	The student is not eligible to be routed using the <u>Home Based</u> <u>Site Code</u> because he does not attend an alternative school (based on this school's classification in SPS) or because he is not enrolled in an Options 3 Pre-GED/Skills program (prior to 2011/2012).	Remove the Home Based Site Code from this student's record if not enrolled in an Options 3 Pre-GED/Skills program (prior to 2011/2012) or alternative school. If he should be listed in an Options 3 Pre-GED/Skills program (prior to 2011/2012), you will need to make sure this code is being sent on the enrollment record. If the school they attend should be classified as an alternative school, the school's classification must be changed on Sponsor Site (SPS).
39A	Home Base Site is an alternative site	A <u>Home Based Site Code</u> was sent to route a student's information to an alternative site based on the school's classification on SPS.	Verify the correct Home Based Site Code or ask to have the school designation changed on SPS and resubmit.
39B	Home Base Site is closed	A <u>Home Based Site Code</u> was sent to route a student's information to a school that is closed on the Sponsor Site Database.	Verify the Home Based Site Code or route the student to the LEA level routing site code of xxx999 where the "xxx" represents your 3-digit LEA code.
39E	Unaccompanied Youth Flag is required	<u>Unaccompanied Youth Flag</u> is required if Homeless code is not blank.	Verify the correct <u>Homeless code</u> designation or add the appropriate Unaccompanied Youth Flag and resubmit.
39F	Unaccompanied Youth Flag not allowed	Unaccompanied Youth Flag not allowed if Homeless code is blank.	Verify the correct <u>Homeless code</u> designation or remove the Unaccompanied Youth Flag and resubmit.
39G	Homeless Reason Code is required	<u>Homeless Reason Code</u> is required if Homeless code is not blank.	Verify the correct <u>Homeless code</u> designation or add the appropriate Homeless Reason code and resubmit.
39H	Homeless Reason Code not allowed	Homeless Reason Code not allowed if Homeless code is blank.	Verify the correct <u>Homeless code</u> designation or remove the Homeless Reason code and resubmit.

ERROR CODE	ERROR MESSAGE	CAUSE	SOLUTION
391	Invalid Homeless Reason Code	The <u>Homeless Reason Code</u> must 01 – 07, 99, or blank if a student is homeless for a given enrollment.	Send a valid code value or leave field blank if student was not homeless.
39J	Services Provided Flag is required	Services Provided Flag is required if Homeless code is not blank.	Verify the correct <u>Homeless code</u> designation or add the appropriate Services Provided Flag and resubmit.
39К	Services Provided Flag not allowed	Services Provided Flag not allowed if Homeless code is blank.	Verify the correct <u>Homeless code</u> designation or remove the Services Provided Flag and resubmit.
39L	Invalid Services Provided Flag	The <u>Services Provided Flag</u> contains something other than a 'Y' or 'N'.	Send either a 'Y' or 'N' for the <u>Services</u> <u>Provided Flag</u> field.
39M	Invalid Prior Education Experience to Kindergarten Code	The <u>Prior Education Experience</u> <u>to Kindergarten Code</u> must be 01 – 07 or blank if a student is not in Kindergarten for a given enrollment.	Send a valid code value or leave field blank if student was not a Kindergartner.
39N	Grade not = Kindergarten for Prior Experience to Kindergarten Code	An attempt was made to process an <u>Enrollment/Exit Record (040)</u> with <u>Prior Education Experience</u> to <u>Kindergarten Code</u> and grade not Kindergarten.	Verify <u>grade</u> , send a valid code value or leave field blank if student was not a Kindergartner, and resubmit.
395	Awaiting Foster Care Placement Flag required	Awaiting Foster Care Placement Flag required if Homeless Indicator is not blank.	Verify the correct <u>Homeless Indicator</u> designation or add the appropriate Awaiting Foster Care Placement Flag and resubmit.
39Т	Awaiting Foster Care Placement Flag not allowed	On an <u>Enrollment/Exit Record</u> (040) the <u>Awaiting Foster Care</u> <u>Placement Flag</u> not allowed if Homeless Indicator is blank.	Verify the correct <u>Homeless Indicator</u> designation or remove the Awaiting Foster Care Placement Flag and resubmit.
501	Invalid Class Code	<u>Class Code</u> does not exist on the CUR database or Class Code = Spaces.	Modify Class Code on SIS <u>Class Schedule</u> <u>Record (110)</u> as needed. Modify Class Code on CUR if needed.
502	Class Data is required	Student was enrolled as of Oct. 1 and no <u>Class Schedule Record</u> ( <u>110</u> ) were submitted. If 'Class Schedules Only' selected, then Class Schedule data must not match database.	Submit at least one <u>Class Schedule</u> <u>Record (110)</u> for any student enrolled as of Oct. 1.

ERROR CODE	ERROR MESSAGE	CAUSE	SOLUTION
504	SIS Entry Date > Class End Date	The entry date on an <u>Enrollment</u> <u>Record (040)</u> was later than the Class End Date on a corresponding CUR Class Schedule Record associated with this student. This association is based on the Class Code on the student's <u>Class Schedule Record</u> (110) and Class Code on the CUR record.	Either modify the <u>Enrollment Date</u> or Class End Date on the CUR Class Schedule Record or remove the SIS <u>Class Schedule Record (110)</u> from this student's record set.
505	Duplicate Class Records	Duplicate SIS <u>Class Schedule</u> <u>Record (110)</u> records were submitted.	Send only one <u>Class Schedule Record</u> ( <u>110</u> ) record for each class taken.
507	Class Schedule records are not allowed	Class Schedule Record (110) records were submitted during an invalid data collection period.	Only submit <u>Class Schedule Record</u> ( <u>110</u> )_records during the Oct. 1 CLASS data collection (Processing Period 2).
509	No open enrollment exists for class record	Class Schedule Record (110) records were sent in for a student that had an enrollment entry date = to the enrollment exit date on the SIS database.	You must resubmit file with a valid open enrollment for student or remove <u>Class</u> <u>Schedule Record (110)</u> from file.
530	Invalid Class School/Site	An attempt was made to process a <u>Class Schedule Record (110)</u> with a site code not found on the Sponsor Site Database.	Verify the correct <u>school/site code</u> . (Direct questions about the school/site codes to <u>SystemSupport@la.gov</u> ).
612	Physical Zip Code Address missing	Physical Zip Code Address is required for these students and this record is not complete.	Submit a complete <u>Address Record</u> ( <u>120)</u> for the student
613	State missing	State Address is required for these students and this record is not complete.	Submit a completed <u>Address Record</u> ( <u>120)</u> for the student.
614	State Code not entered in upper case	An Address Record was submitted for the student in which the <u>State Code</u> was not in upper case.	Submit a complete <u>Address Record</u> (120) for the student with the State Code in upper case.
616	Residing Parish Code missing	Residing Parish Code is required for these students and this record is not complete.	Submit a complete <u>Address Record</u> ( <u>120)</u> for the student.
617	Invalid Residing Parish Code	An attempt was made to process a Record with an invalid <u>Residing</u> <u>Parish Code.</u>	Verify and correct the <u>Residing Parish</u> <u>Code</u> and resubmit.

ERROR CODE	ERROR MESSAGE	CAUSE	SOLUTION
620	Address Record Type 120 required	An attempt was made to process student's records and an <u>Address Record (120)</u> was not submitted.	Submit the required <u>Address Record</u> ( <u>120)</u> .
621	Address Record Type 120 not allowed	An attempt was made to process a Record that contained an Address Record (120).	Address Record (120) type not allowed for this LEA. Verify, correct file, and resubmit as necessary.
622	Zip Code must be numeric	An <u>Address Record (120)</u> was submitted for the student in which the zip code was not numeric.	Submit an <u>Address Record (120)</u> for the student with a numeric zip code.
623	Residing Parish Code not valid for non-LA address	An <u>Address Record (120)</u> was submitted for the student in which the address was located outside LA.	Submit an <u>Address Record (120)</u> for the student with <u>Residing Parish Code</u> set to spaces.
624	Invalid Military Base Reside Flag	An <u>Address Record (120)</u> was submitted for the student in which the Military Base Reside Flag was something other than 'Y' or 'N' which is the only 2 valid options for this required field.	Determine whether the student resides on a military base for the given record and send either a 'Y' or "N'.
625	Zip Code is not a valid length	An <u>Address Record (120)</u> was submitted for the student in which the zip code was invalid.	Submit an <u>Address Record (120)</u> for the student with a valid zip code.
626	Zip Code is Invalid For The Current District Code	An <u>Address Record (120)</u> was submitted for the student in which the zip code was invalid for the current district.	Verify the Zip Code on the <u>Address</u> <u>Record (120)</u> . If the Zip Code is correct, direct questions regarding the zip code to <u>SystemSupport@la.gov</u> .
628	Invalid Non-District Funding Site Flag	An <u>Address Record (120)</u> was submitted for the student in which the non-district building flag was invalid	Correct the <u>non-district funding site flag</u> and resubmit.
710	Invalid Disability	An attempt was made to process a Record with an invalid Section 504 <u>Disability Category Code</u> .	Verify and correct the <u>Disability</u> <u>Category Code</u> and resubmit.
711	First Disability required	An attempt was made to process a Record without <u>Disability</u> <u>Category Code</u> .	Verify and submit <u>Section 504 Record</u> ( <u>130</u> ) with the Disability Category Code. At least one disability is required for 504 student.
712	Disabilities must be entered sequentially	An attempt was made to process a Record with <u>Disability Category</u> <u>Codes</u> in non-sequential fields.	Verify and submit <u>Section 504 Record</u> ( <u>130</u> ) with the Disability Category Codes in sequential field order.

ERROR CODE	ERROR MESSAGE	CAUSE	SOLUTION
713	Invalid IAP Review Date	An attempt was made to process a Record that contained an invalid value in the student's <u>IAP</u> <u>Review Date</u> field.	Verify that the IAP Review Date provided is a valid date (i.e., Month > 0 and < 13, Day > 0 and < the maximum number of days in the month entered, and Year > 1900). In addition, verify that the IAP Review Date provided is before the current date. IAP Review Date should be in the format MMDDYYYY.
714	Invalid Last 504 Evaluation Date	An attempt was made to process a Record that contained an invalid value in the student's <u>Last 504 Evaluation Date</u> field.	Verify that the Last 504 Evaluation Date provided is a valid date (i.e., Month > 0 and < 13, Day > 0 and < the maximum number of days in the month entered, and Year > 1900). In addition, verify that the Last 504 Evaluation Date provided is before the current date. Last 504 Evaluation Date should be in the format MMDDYYYY.
715	Last 504 Evaluation Date is missing	The student's <u>Section 504</u> <u>Record (130)</u> does not include <u>Last 504 Evaluation Date</u> . This is a required field for 504 students.	Fill in the student's <u>Last 504 Evaluation</u> <u>Date</u> and resubmit file.
716	IAP Review Date Prior to Student's Birth Date	An attempt was made to process a Record that contained a <u>birth</u> <u>date</u> after the student's <u>IAP</u> <u>Review Date</u> .	Verify the student's birth date in the eScholar Louisiana Secure ID System and/or IAP Review Date and resubmit if needed.
717	Last 504 Evaluation Date prior to Student's Birth Date	An attempt was made to process a Record that contained a <u>birth</u> <u>date</u> after the student's <u>Last 504</u> <u>Evaluation Date</u> .	Verify the student's birth date in eScholar Louisiana Secure ID System and/or Last 504 Evaluation Date and resubmit if needed.
719	Duplicated Disability not allowed	An attempt was made to process a Record that contained duplicate <u>Disability Category</u> <u>Codes</u> . Disability cannot be duplicated within the 7 occurrences.	Verify Disability Category Codes, correct file and resubmit as necessary.
720	Disabilities must be entered in numeric order	An attempt was made to process a Record that contained <u>Disability Category Codes</u> that were not in numeric order. Disability Category Codes must be entered in numeric order (least to greatest).	Verify Disability Category Codes, correct file and resubmit as necessary.

ERROR CODE	ERROR MESSAGE	CAUSE	SOLUTION
721	Invalid 504 Services Exit Date	An attempt was made to process a Record that contained an invalid value in the student's <u>504</u> <u>Services Exit Date</u> field.	Verify that the 504 Services Exit Date is correct for this student (i.e., Month > 0 and < 13, Day > 0 and < the maximum number of days in the month entered, and Year > 1900).
722	504 Services Exit Date prior to Student's Birth Date	An attempt was made to process a Record that contained a <u>birth</u> <u>date</u> after the student's <u>504</u> <u>Services Exit Date</u> .	Verify the student's birth date in the eScholar Louisiana Secure ID System and/or 504 Services Exit Date and resubmit if needed.
723	504 Services Exit Date greater than Current Date	The 504 Services Exit Date cannot be greater than "run date" as noted at the top of the Error Report.	Correct the student's 504 Services Exit Date on the <u>Section 504 Record (130)</u> and resubmit
724	504 Services Exit Date prior to Last 504 Evaluation Date	An attempt was made to process a Record that contained a <u>Last</u> <u>504 Evaluation Date</u> after the student's <u>504 Services Exit Date</u> .	Verify the correct Last 504 Evaluation Date and/or 504 Services Exit Date and resubmit.
725	504 Services Exit Date prior to IAP Review Date	An attempt was made to process a Record that contained an <u>IAP</u> <u>Review Date</u> after the student's <u>504 Services Exit Date</u> .	Verify the correct IAP Review Date and/or 504 Services Exit Date and resubmit.
726	Invalid Section 504 Services Exit Reason Code	An attempt was made to process a <u>Section 504 Record (130)</u> that contained an invalid value in the <u>504 Services Exit Reason Code</u> field.	Verify that the 504 Services Exit Reason Code is correct for this student. 504 Services Exit Reason Code must be a valid code.
750	Invalid Program Code	An attempt was made to process a <u>Program Record (050)</u> that contained an invalid value in the <u>Program Code</u> field.	Verify that the Program Code is correct for this student. Program Code must be a valid code.
751	Invalid Program School/Site	An attempt was made to process a <u>Program Record (050)</u> that contained an incorrect Sponsor Site Database <u>school/site code</u> .	Verify the correct school/site code. (Direct questions about the school/site codes to <u>SystemSupport@la.gov)</u> .
752	Invalid Grade for Program Code	An attempt was made to process a <u>Program Record (050)</u> that contained an invalid Grade for the Program	The Connections Program Code only applies to grade 8. Other Program Codes apply to grades 9-12.
753	Invalid Program Start Date	An attempt was made to process a <u>Program Record (050)</u> that contained an invalid Start Date for the Program.	Verify the Program Start Date for this record (i.e., Month > 0 and < 13, Day > 0 and < the maximum number of days in the month entered, and Year > 1900) in MMDDYYYY format. Correct the <u>Program Start Date</u> for this record and resubmit.

ERROR CODE	ERROR MESSAGE	CAUSE	SOLUTION
754	No Open Enrollment Exists for Program	An attempt was made to process a <u>Program Record (050)</u> for a student that contained an invalid Start Date for the Program Code.	Verify the Program Start Date for this record falls between the student's enrollment entry date and exit date. Correct the <u>Program Start Date</u> for this record and resubmit.
755	Duplicate Program Records not allowed	An attempt was made to process a <u>Program Record (050)</u> that contains the same Program Code as an existing record for a specific student.	Send only one <u>Program Record (050)</u> for each Program Code in which the student is enrolled. Remove duplicate Program Records.
756	Entry Reason 'C9' Required for Program 'DRP001'	An attempt was made to process a Record that contained an invalid Program Entry Reason.	For Program 'DRP001", the Entry Reason should be 'C9'.
800	Perpetrator/Action data not allowed for Exit Reason 18	An attempt was made to process a student Perpetrator/Action Record for <u>Exit Reason Code</u> 18 (No Show).	Verify the correct Exit Reason Code and resubmit.
801	Event ID required	An attempt was made to process a Record with spaces in the <u>Event ID</u> field.	Event ID is required on all Event; Perpetrator and Instance; Actions and Interventions; and Victim records. Include the correct Event ID and resubmit.
802	Invalid Event Site Code	An attempt was made to process an <u>Event Record (007)</u> with an incorrect Sponsor Site Database <u>school/site code</u> .	Verify the correct school/site code. (Direct questions about the school/site codes to <u>SystemSupport@la.gov)</u> .
803	Invalid Event Date	An attempt was made to process an <u>Event Record (007)</u> that contained an invalid value in the <u>Event DateFirst_Entry</u> field.	Verify that the Event Date is correct for this record (i.e., Month > 0 and < 13, Day > 0 and < the maximum number of days in the month entered, and Year > 1900) in MMDDYYYY format and correct Event Date.
804	Event Date greater than current date	Event Date cannot be greater than "run date" as noted at the top of the Error Report.	Correct the Event Date on the <u>Event</u> <u>Record (007)</u> and resubmit.
805	Event Date less than Beginning of Event Reporting Year	An attempt was made to process an <u>Event Record (007)</u> for an Event where the <u>Event Date</u> is prior to the first day of the Event Reporting Year for the specified <u>School Session Year</u> . Event Reporting Year begins on July 1 of a given <u>School Session Year</u> and ends on June 30 of the next	Verify that the <u>LEA Code</u> , <u>School/Site</u> <u>Code</u> , <u>School Session</u> year and <u>Event</u> <u>Date</u> are correct for this file.

ERROR CODE	ERROR MESSAGE	CAUSE	SOLUTION
		calendar year.	
806	Event Date greater than Event Reporting Year	An attempt was made to process an <u>Event Record (007)</u> for an Event where the <u>Event Date</u> exceeds the last day of the Event Reporting Year for the specified <u>School Session Year</u> . Event Reporting Year begins on July 1 of a given <u>School Session Year</u> and ends on June 30 of the next calendar year.	Verify that the <u>LEA Code</u> , <u>School/Site</u> <u>Code</u> , <u>School Session</u> year and <u>Event</u> <u>Date</u> are correct for this file.
807	Event Date less than date the school was opened	An attempt was made to process an <u>Event Record (007)</u> where the <u>Event Date</u> was before the date the school was opened.	Correct the Event Date and resubmit.
808	Event Date greater than date the school was closed	An attempt was made to process an <u>Event Record (007)</u> where the <u>Event Date</u> was after the date the school was closed.	Correct the Event Date and resubmit.
809	Invalid Time Code	An attempt was made to process an <u>Event Record (007)</u> that contained an invalid value in the <u>Time Code</u> field.	Verify that the Time Code is correct for this Event. Time Code must be a valid code.
810	Invalid Location Code	An attempt was made to process an <u>Event Record (007)</u> that contained an invalid value in the <u>Location Code</u> field.	Verify that the Location Code is correct for this Event. Location Code must be a valid code
811	Invalid Event Primary Reason Code	An attempt was made to process an <u>Event Record (007)</u> that contained an invalid value in the <u>Event Primary Reason Code</u> field.	Verify that the Primary Reason Code is correct for this Event. Primary Reason Code must be a valid code.
812	Invalid Perpetrator ID	An attempt was made to process a Perpetrator and Instance Record_that did not contain a valid <u>Perpetrator ID Number</u> according to <u>Perpetrator Type</u> <u>Code</u> .	Enter a valid Perpetrator ID Number for the Perpetrator and Instance Record. If Perpetrator is a student enrolled in your LEA, you must send the Student ID. If Perpetrator is a non-student or a student not enrolled in your LEA, you must send a P******* number and must be tracked by LEA.

ERROR CODE	ERROR MESSAGE	CAUSE	SOLUTION
813	Invalid Perpetrator Site Code	An attempt was made to process a Perpetrator and Instance Record with an incorrect Sponsor Site Database <u>school/site code</u> .	Verify the correct school/site code. If you feel the data is correct, direct questions to <u>SystemSupport@la.gov</u> to verify the school/site code.
814	Invalid Perpetrator Site Code for Perpetrator Type	An attempt was made to process a Perpetrator and Instance Record with an incorrect Sponsor Site Database <u>school/site code</u> for a perpetrator who is not an employee and not a student.	Verify the correct <u>Perpetrator Type</u> <u>Code</u> or correct site code. You will use the XXX999 site code to indicate incident took place in your LEA but that the perpetrator was not associated with a specific site as an employee or a student.
815	Invalid Perpetrator Type Code	An attempt was made to process a Perpetrator and Instance Record that contained an invalid value in the <u>Perpetrator Type</u> <u>Code</u> field. An attempt was made to process a Perpetrator and Instance Record that contained an invalid value in the <u>Perpetrator Type Code</u> field. An attempt was made to process a Perpetrator and Instance Record that contained an invalid value in the <u>Perpetrator Type</u> <u>Code</u> field.	Verify that the Perpetrator Type Code is correct for this Perpetrator. Perpetrator Type Code must be a valid code.
816	Invalid Perpetrator Primary Reason Code	An attempt was made to process a Perpetrator and Instance Record that contained an invalid value in the <u>Perpetrator Primary</u> <u>Reason Code</u> field.	Verify that the Perpetrator Primary Reason Code is correct for this Perpetrator. Perpetrator Primary Reason Code must be a valid code.
817	Invalid Firearms and Explosives Weapons Code	An attempt was made to process a Perpetrator and Instance Record with an invalid <u>Firearms</u> <u>and Explosives Weapons Code</u> .	Verify and correct the Firearms and Explosives Weapons Code and resubmit. Verify and correct the Firearms and Explosives Weapons Code and resubmit.
818	Firearms and Explosives Weapons Code required	Perpetrator Primary Reason Code 13 or 30 was submitted without including a <u>Firearms and</u> Explosives Weapon Code.	Include the correct Firearms and Explosives Weapons Code and resubmit.

ERROR CODE	ERROR MESSAGE	CAUSE	SOLUTION
819	Firearms and Explosives Weapons Code not allowed	An attempt was made to process a Perpetrator and Instance Record with a <u>Firearms and</u> <u>Explosives Weapon Code</u> included with a <u>Perpetrator</u> <u>Primary Reason Code</u> other than 13 or 30.	Firearms and Explosives Weapons Code may be included only when Perpetrator Primary Reason Code 13 or 30 is submitted. Verify the correct Perpetrator Primary Reason Code and resubmit.
820	Invalid Other Weapons Code	An attempt was made to process a Perpetrator and Instance Record with an invalid <u>Other</u> <u>Weapons Code</u> .	Verify and correct the Other Weapons Code and resubmit.
821	Other Weapons Code required	Perpetrator Primary Reason Code 14, 15 or 31 was submitted without including an <u>Other</u> <u>Weapons Code</u> .	Include the correct Other Weapons Code and resubmit.
822	Other Weapons Code not allowed	An attempt was made to process a Perpetrator and Instance Record with an <u>Other Weapons</u> <u>Code</u> included with a <u>Perpetrator Primary Reason</u> <u>Code</u> other than 14, 15, or 31.	Other Weapons Code may be included only when Perpetrator Primary Reason Code 14, 15or 31 is submitted. Verify the correct Perpetrator Primary Reason Code and resubmit.
827	Invalid Bullying Code	An attempt was made to process a Perpetrator and Instance Record that contained an invalid value in the <u>Bullying Code</u> field. Current codes are 01-04 and this field may be blank, but may not be anything else.	Verify that the Bullying Code is correct for this Perpetrator. Bullying Code must be a valid code or leave field blank if <u>Perpetrator Primary Reason Code</u> is not 35Bullying or 36 Cyberbullying.
828	Bullying Code 04 is required	Bullying Code 04 – Cyberbullying is required if <u>Perpetrator</u> <u>Primary Reason Code</u> is 36 Cyberbullying	Verify the correct <u>Perpetrator Primary</u> <u>Reason Code</u> designation or add the appropriate Bullying Code and resubmit.
829	Bullying Code 04 not allowed	Bullying Code of 04 not allowed if <u>Perpetrator Primary Reason</u> <u>Code</u> is not 36 Cyberbullying.	Verify the correct <u>Perpetrator Primary</u> <u>Reason Code</u> designation or add the appropriate Bullying Code and resubmit.
830	Bullying Code 01-03 is required	Bullying Code is required if Perpetrator Primary Reason Code is 35 Bullying.	Verify the correct <u>Perpetrator Primary</u> <u>Reason Code</u> designation or add the appropriate Bullying Code and resubmit.
831	Bullying Code 01-03 not allowed	Bullying Code of 01 – Harassment, 02 – Intimidation or 03 – Bullying not allowed if <u>Perpetrator Primary Reason</u> <u>Code</u> is not 35 Bullying.	Verify the correct <u>Perpetrator Primary</u> <u>Reason Code</u> designation or add the appropriate Bullying Code and resubmit.

ERROR CODE	ERROR MESSAGE	CAUSE	SOLUTION
832	Invalid Aggression Flag	Aggression Flag of 'Y' or 'N' is required if Perpetrator Primary Reason Code is 35Bullying or 36 Cyberbullying.	Verify the correct <u>Perpetrator Primary</u> <u>Reason Code</u> designation or add the appropriate Aggression Flag and resubmit.
833	Aggression Flag not allowed	Aggression Flag not allowed if Perpetrator Primary Reason Code is not 35Bullying or 36 Cyberbullying.	Verify the correct <u>Perpetrator Primary</u> <u>Reason Code</u> designation or remove the Aggression Flag and resubmit.
834	Electronic Aggression Flag is required	Electronic Aggression Flag of 'Y' is required if Perpetrator Primary Reason Code is 36 [Cyberbullying].	Verify the correct <u>Perpetrator Primary</u> <u>Reason Code</u> designation or submit Electronic Aggression Flag of 'Y' and resubmit.
835	Electronic Aggression Flag not allowed	Electronic Aggression Flag is not allowed if <u>Perpetrator Primary</u> <u>Reason Code</u> is not 36 Cyberbullying.	Verify the correct <u>Perpetrator Primary</u> <u>Reason Code</u> designation or submit Electronic Aggression Flag of 'N' and resubmit.
836	At least one Aggression Flag must be a 'Y'	An attempt was made to process a Perpetrator and Instance Record that contained all 'N's in the <u>Aggression Flag</u> fields for record with Perpetrator Primary Reason Code of 35 Bullying or 36 Cyberbullying.	Verify the correct Aggression Flags, 'Y' or 'N'. At least one of the 4 new aggression flag fields must contain a 'Y'.
837	Witness Count must be numeric	An attempt was made to process a Perpetrator and Instance Record with a combination of numeric and non-numeric data in the <u>Witness Count</u> field.	If no witnesses exist, this field must be filled with zeros (00). Witness Count must be numeric (00 or greater).
838	Invalid Physical Evidence Code	An attempt was made to process a Perpetrator and Instance Record that contained an invalid value in the <u>Physical Evidence</u> <u>Code</u> field.	Verify that the Physical Evidence Code is correct for this Perpetrator. Physical Evidence Code must be a valid code.
844	Invalid Perpetrator Parent Contacted Flag	The <u>Perpetrator Parent</u> <u>Contacted Flag</u> field in your submission file contains something other than a 'Y' or 'N' which is the only two valid options for this required field.	Determine whether the parent was contacted regarding Event for the given record and send either a 'Y' or 'N'.
845	Invalid Reported to Law Enforcement Flag	The <u>Reported to Law</u> <u>Enforcement Flag</u> field in your submission file contains something other than a 'Y' or 'N' which is the only two valid options for this required field.	Determine whether the Event was reported to Law Enforcement for the given record and send either a 'Y' or 'N'.

ERROR CODE	ERROR MESSAGE	CAUSE	SOLUTION
846	Invalid Arrest Resulted Flag	The <u>Arrest Resulted Flag</u> field in your submission file contains something other than a 'Y' or 'N' which is the only two valid options for this required field.	Determine whether the Event resulted in arrest of Perpetrator for the given record and send either a 'Y' or 'N'.
847	Invalid Serious Injury Resulted Flag	The <u>Serious Injury Resulted Flag</u> field in your submission file contains something other than a 'Y' or 'N' which is the only two valid options for this required field.	Determine whether the Event resulted in Serious Injury to Perpetrator for the given record and send either a 'Y' or 'N'.
848	Invalid Perpetrator Medical Treatment Flag	The <u>Perpetrator Medical</u> <u>Treatment Flag</u> field in your submission file contains something other than a 'Y' or 'N' which is the only two valid options for this required field.	Determine whether the Perpetrator required offsite medical treatment for the given record and send either a 'Y' or 'N'.
850	Action = No action, other data not allowed	An attempt was made to process an <u>Actions and Interventions</u> <u>Record (092)</u> with Action/Intervention Code of 000 – No Action with data entered at position(s) 49 through 120	Verify <u>Action/Intervention Code</u> and remove data. Other data not allowed for Action/Intervention Code of 000 – No Action.
851	Action Record had no matching Enrollment Record	An attempt was made to process an <u>Actions and Interventions</u> <u>Record (092)</u> for a student who had an <u>Entry Date</u> on the <u>Enrollment/Exit Record (040)</u> that occurs after the <u>Discipline</u> <u>Start Date</u> and/or an <u>Exit Date</u> that occurs before the Discipline Start Date. Entry/exit dates and <u>site codes</u> must correspond on enrollment, exit, and Action and Intervention records. For example, if a student has an Entry Date of 9/16, yet a Disciplinary Start Date is stated to be 9/2, there is an error because the student was not enrolled on that date.	Confirm and correct the dates as necessary and resubmit.
852	Invalid Action/Intervention Code	An attempt was made to process an <u>Actions and Interventions</u> <u>Record (092)</u> that contained an	Verify that the <u>Action/Intervention</u> <u>Code</u> is correct for this Event. Action/Intervention Code must be a

ERROR CODE	ERROR MESSAGE	CAUSE	SOLUTION
		invalid value in the <u>Action/Intervention Code</u> field.	valid code.
853	No valid Action/Intervention Code for Exit Reason 01 (expelled)	If Exit Reason Code is 01 (Expelled) on the Enrollment/Exit record (040), then the corresponding Action/Intervention Code on the Actions and Interventions record must be 003 (Expulsion/Out-of- School).	If a student has been exited as expelled, ensure that the submitted Actions and Interventions record contains an Action/Intervention Code of 003.
854	No Exit Reason of 01 (Expelled) for Action Expulsion	An attempt was made to process an <u>Actions and Interventions</u> <u>Record (092)</u> with an <u>Action/Intervention Code =003</u> [Expulsion-Out-of-School] without an accompanying <u>Enrollment/Exit Record (040)</u> with an <u>Exit Reason Code</u> of 01 (Expelled).	Confirm and correct the Exit Reason and/or Action/Intervention Codes and resubmit. <u>Note</u> : For an Out-of-School Expulsion ( <u>Action/Intervention Code</u> 003), the Discipline Start Date must be the same date as the Exit Date.
855	Overlapping Suspension/Expulsion Records	An attempt was made to process a file with more than one <u>Action</u> and Intervention Record (092) with <u>Discipline Start Dates</u> that overlap. <u>Exceptions:</u>	An Action/Intervention Code 002, suspension or 003, expulsion ( <i>Out-of-School</i> ) can overlap with a 004, 005, 006, or 007 <u>Note:</u> Should occur on or after the start date if it overlaps another suspension or expulsion. An Action/Intervention Code 004, suspension or 005, expulsion ( <i>In-School</i> ) can overlap with a 002, 003, 006, or 007 <u>Note:</u> Must occur on or before the start date of the Action/Intervention Code 002 or 003 discipline it overlaps An Action/Intervention Code 006, suspension or 007, expulsion ( <i>Alternate</i> <i>Site</i> ) can overlap with a 002, 003, 004, or 005 <u>Note:</u> Must occur on or before the start date of the Action/Intervention Code 002 or 003 discipline it overlaps

ERROR CODE	ERROR MESSAGE	CAUSE	SOLUTION
856	Invalid Discipline Start Date	An attempt was made to process an <u>Actions and Interventions</u> <u>Record (092)</u> that contained an invalid value in the <u>Discipline</u> <u>Start DateFirst_Entry</u> field.	Verify that the Discipline Start Date is correct for this record (i.e., Month > 0 and < 13, Day > 0 and < the maximum number of days in the month entered, and Year > 1900) in MMDDYYYY format and correct Discipline Start Date.
857	Discipline Start Date greater than current date + 1 month	Discipline Start Date cannot be greater than "run date" as noted at the top of the Error Report + 1 month.	Correct the Discipline Start Date on the <u>Actions and Interventions Record (092)</u> and resubmit.
858	Discipline Start Date less than Beginning of School Year	An attempt was made to process an <u>Actions and Interventions</u> <u>Record (092)</u> for an Action/Intervention where the <u>Discipline Start Date</u> is prior to the first day of school for the specified <u>School Session Year</u> .	Verify that the <u>LEA Code</u> , <u>School/Site</u> <u>Code</u> , <u>School Session</u> year and <u>Discipline</u> <u>Start Date</u> are correct for this file. In addition, verify that the school calendar has been entered correctly for this school. Discipline Start Date cannot be prior to date of first day of school as entered on school calendar table. (Direct questions about the dates recorded on the school calendar to <u>SystemSupport@la.gov</u> ).
859	Discipline Start Date greater than End of School Year	An attempt was made to process an <u>Actions and Interventions</u> <u>Record (092)</u> for an Action/Intervention where the <u>Discipline Start Date</u> exceeds the date of the last day of school.	Verify that the <u>LEA code</u> , <u>School/Site</u> <u>Code</u> , <u>School Session</u> year and <u>Discipline</u> <u>Start Date</u> are correct for this file. <u>Discipline Start Date</u> cannot exceed date of the last day of school as entered on school calendar table.
860	Discipline Start Date less than Date School was opened	An attempt was made to process an <u>Actions and Interventions</u> <u>Record (092)</u> with a <u>School/Site</u> <u>Code</u> which, when compared against the Sponsor Site Database, was found to be a site which was not yet opened as of the <u>Discipline Start Date</u> entered on the student record.	Verify the correct <u>Discipline Start Date</u> . (Direct questions about the opening date for the school/site to <u>SystemSupport@la.gov</u> ).
861	Discipline Start Date greater than Date School was closed	An attempt was made to process an <u>Actions and Interventions</u> <u>Record (092)</u> with a School/Site Code which, when compared against the Sponsor Site database, was found to be a site	Verify that the <u>LEA code</u> , <u>School/Site</u> <u>Code</u> , <u>School Session</u> year and <u>Discipline</u> <u>Start Date</u> are correct for this file. The School Closing Date as entered on the Sponsor Site Database cannot precede the <u>Discipline Start Date</u> . (Direct

ERROR CODE	ERROR MESSAGE	CAUSE	SOLUTION
		which has permanently closed; and this closing date precedes the student's <u>Discipline Start</u> <u>Date</u> .	questions regarding closing dates to <u>SystemSupport@la.gov</u> .)
862	Invalid Discipline Return Date	An attempt was made to process an <u>Actions and Interventions</u> <u>Record (092)</u> that contained an invalid value in the <u>Discipline</u> <u>Return Date</u> field.	Verify that the <u>Discipline Return Date</u> is correct for this record (i.e., Month > 0 and < 13, Day > 0 and < the maximum number of days in the month entered, and Year > 1900) in MMDDYYYY format and correct Discipline Return Date.
863	Discipline Return Date <= Disc Start Date	An attempt was made to process an <u>Actions and Interventions</u> <u>Record (092)</u> with a <u>Discipline</u> <u>Return Date</u> that is before or the same as the <u>Discipline Start</u> <u>Date</u> .	A <u>Discipline Return Date</u> cannot occur before the Discipline Start Date or on the same day. Confirm the correct dates and resubmit
864	Discipline Return Date < Begin School Date	An attempt was made to process an <u>Actions and Interventions</u> <u>Record (092)</u> with a <u>Discipline</u> <u>Return Date</u> that is before the beginning of the school year.	Confirm the correct dates and resubmit.
865	Discipline Return Date < Open School Date	An attempt was made to process an <u>Actions and Interventions</u> <u>Record (092)</u> with a <u>Discipline</u> <u>Return Date</u> less than the date the school was opened, as noted on the Sponsor Site database.	Confirm the correct <u>Discipline Return</u> <u>Date</u> . If the date the school was opened appears to be incorrect on the Sponsor Site database, direct questions to <u>SystemSupport@la.gov</u> ).
866	Discipline Return Date > End School Date + 1	An attempt was made to process an <u>Actions and Interventions</u> <u>Record (092)</u> (Action/Intervention Code 002, 004, or 006) with a <u>Discipline</u> <u>Return Date</u> greater than the last day of school +1.	Confirm the correct <u>Discipline Return</u> <u>Date</u> and resubmit.
867	Discipline Return Date > Discipline Start Date + 3 years	An attempt was made to process an <u>Actions and Interventions</u> <u>Record (092)</u> (Action/Intervention Code 003, 005, or 007) with a <u>Discipline</u> <u>Return Date</u> greater than the Discipline Start Date + 3 years.	Confirm the correct <u>Discipline Return</u> <u>Date</u> and resubmit.

ERROR CODE	ERROR MESSAGE	CAUSE	SOLUTION
868	Invalid Discipline Administered Date	An attempt was made to process an <u>Actions and Interventions</u> <u>Record (092)</u> that contained an invalid value in the <u>Discipline</u> <u>Administered Date</u> field.	Verify that the Discipline Administered Date is correct for this record (i.e., Month > 0 and < 13, Day > 0 and < the maximum number of days in the month entered, and Year > 1900) in MMDDYYYY format and correct Discipline Administered Date.
869	Discipline Administered Date greater than current date	Discipline Administered Date cannot be greater than "run date" as noted at the top of the Error Report.	Correct the Discipline Administered Date on the <u>Actions and Interventions</u> <u>Record (092)</u> and resubmit.
870	Alternate Site Code is Required	An attempt was made to process an <u>Actions and Interventions</u> <u>Record (092)</u> for an Action/Intervention with no Alternate Site Code	Alternate Site Code is required for Action Type = "006', "007", "010.
871	Alternate Site Code not allowed	An attempt was made to process an <u>Actions and Interventions</u> <u>Record (092)</u> for an Action/Intervention with an Alternate Site Code.	Alternate Site Code not allowed if Action Type is not = "006', "007", "010. Alternate Site Code must be blank.
872	Discipline Administered Date less than Beginning of School Year	An attempt was made to process an <u>Actions and Interventions</u> <u>Record (092)</u> for an Action/Intervention where the <u>Discipline Administered Date</u> is prior to the first day of school for the specified <u>School Session</u> .	Verify that the <u>LEA Code</u> , <u>School/Site</u> <u>Code</u> , <u>School Session</u> year and <u>Discipline</u> <u>Administered Date</u> are correct for this file. In addition, verify that the school calendar has been entered correctly for this school. <u>Discipline Administered</u> <u>Date</u> cannot be prior to date of first day of school as entered on school calendar table. To verify whether the correct dates are recorded on the school calendar direct questions to <u>SystemSupport@la.gov</u> ).
873	Discipline Administered Date greater than End of School Year	An attempt was made to process an <u>Actions and Interventions</u> <u>Record (092)</u> for an Action/Intervention where the <u>Discipline Administered Date</u> exceeds the date of the last day of school.	Verify that the <u>LEA code</u> , <u>School/Site</u> <u>Code</u> , <u>School Session</u> year and <u>Discipline</u> <u>Administered Date</u> are correct for this file. <u>Discipline Administered Date</u> cannot exceed date of the last day of school as entered on school calendar table

ERROR CODE	ERROR MESSAGE	CAUSE	SOLUTION
874	Discipline Administered Date less than Date School was opened	An attempt was made to process an <u>Actions and Interventions</u> <u>Record (092)</u> with a <u>School/Site</u> <u>Code</u> which, when compared against the Sponsor Site Database, was found to be a site which was not yet opened as of the <u>Discipline Administered</u> <u>Date</u> entered on the student record.	Verify the correct <u>Discipline</u> <u>Administered Date</u> . (Direct questions about the opening date for a school/site to <u>SystemSupport@la.gov.)</u>
875	Discipline Administered Date greater than Date School was closed	An attempt was made to process an <u>Actions and Interventions</u> <u>Record (092)</u> with a School/Site Code which, when compared against the Sponsor Site database, was found to be a site which has permanently closed, and this closing date precedes the student's <u>Discipline</u> <u>Administered Date</u> .	Verify that the <u>LEA code</u> , <u>School/Site</u> <u>Code</u> , <u>School Session</u> year and <u>Discipline</u> <u>Administered Date</u> are correct for this file. The School Closing Date as entered on the Sponsor Site Database cannot precede the <u>Discipline Administered</u> <u>Date</u> . (Direct questions about the school/site codes closing date to <u>SystemSupport@la.gov</u> ).
876	Corporal Punishment Directly Authorized by Uninvolved Third Party Flag is required	Corporal Punishment Directly Authorized by Uninvolved Third Party Flag of 'Y' or 'N' is required if Action/Intervention Code is 180 Corporal Punishment.	Verify the correct <u>Action/Intervention</u> <u>Code</u> designation or add the appropriate Corporal Punishment Directly Authorized by Uninvolved Third Party Flag and resubmit.
877	Corporal Punishment Directly Authorized by Uninvolved Third Party not allowed	Corporal Punishment Directly Authorized by Uninvolved Third Party Flag not allowed if Action/Intervention Code is not 180 Corporal Punishment.	Verify the correct <u>Action/Intervention</u> <u>Code</u> designation or remove the Corporal Punishment Directly Authorized by Uninvolved Third Party Flag and resubmit.
878	Invalid Administrator Type Code	An attempt was made to process an <u>Actions and Interventions</u> <u>Record (092)</u> that contained an invalid value in the <u>Administrator Type Code</u> field. Current codes are 01-10, 99 and this field may be blank but may not be anything else.	Verify that the Administrator Type Code is correct for this Event. Administrator Type Code must be a valid code or leave field blank if <u>Action/Intervention Code</u> is not 090 Physical Restraint, 095 Mechanical Restraints, 100 Confinement with seclusion or 180 Corporal Punishment.

ERROR CODE	ERROR MESSAGE	CAUSE	SOLUTION
879	Administrator Type Code is required	Administrator Type Code is required if Action/Intervention Code is 090 Physical Restraint, 095 Mechanical Restraints, 100 Confinement with seclusion or 180 Corporal Punishment.	Verify the correct <u>Action/Intervention</u> <u>Code</u> designation or add the appropriate Administrator Type Code and resubmit.
880	Administrator Type Code not allowed	Administrator Type Code not allowed if Action/Intervention Code is not 090 Physical Restraint, 095 Mechanical Restraints, 100 Confinement with seclusion or 180 Corporal Punishment.	Verify the correct <u>Action/Intervention</u> <u>Code</u> designation or remove the Administrator Type Code and resubmit.
881	Invalid Administrator's Last Name	An attempt was made to process an <u>Actions and Interventions</u> <u>Record (092)</u> with an invalid Administrator <u>Last Name</u> . The first character the Last Name must not be blank and positions 2-16 must be A-Z, dash, period, apostrophe or space. Any name ending with space will result in an error. Last Name has to be at least characters and not greater than 20 characters. For example, if administrator's name is X, data has to be entered as X	Verify the Administrator's correct Last Name and resubmit as necessary.
882	Administrator's Last Name is required	Administrator's Last Name is required if Action/Intervention Code is 090 Physical Restraint, 095 Mechanical Restraints, 100 Confinement with seclusion or 180 Corporal Punishment.	Verify the correct <u>Action/Intervention</u> <u>Code</u> designation or add the appropriate Administrator's Last Name and resubmit.
883	Administrator's Last Name is not allowed	Administrator's Last Name is not allowed if Action/Intervention Code is not 090 Physical Restraint, 095 Mechanical Restraints, 100 Confinement with seclusion or 180 Corporal Punishment.	Solution: Verify the correct <u>Action/Intervention</u> <u>Code</u> designation or remove the Administrator's Last Name and resubmit.

ERROR CODE	ERROR MESSAGE	CAUSE	SOLUTION
884	Invalid Administrator's First Name	An attempt was made to process an <u>Actions and Interventions</u> <u>Record (092)</u> with an invalid Administrator <u>First Name</u> . The first character of the First Name must not be a space and each character in positions 2-16 must be A-Z, dash, period, apostrophe or space. Any name ending with space will result in an error.	Verify the Administrator's correct First Name and resubmit as necessary.
885	Administrator's First Name is required	Administrator's First Name is required if Action/Intervention Code is 090 Physical Restraint, 095 Mechanical Restraints, 100 Confinement with seclusion or 180 Corporal Punishment.	Verify the correct <u>Action/Intervention</u> <u>Code</u> designation or add the appropriate Administrator's First Name and resubmit.
886	Administrator's First Name is not allowed	Administrator's First Name is not allowed if Action/Intervention Code is not 090 Physical Restraint, 095 Mechanical Restraints, 100 Confinement with seclusion or 180 Corporal Punishment.	Verify the correct <u>Action/Intervention</u> <u>Code</u> designation or remove the Administrator's First Name and resubmit.
887	Invalid Manifestation Hearing Date	An attempt was made to process an <u>Actions and Interventions</u> <u>Record (092)</u> that contained an invalid value in the <u>Manifestation Hearing Date</u> <u>First_Entry</u> field.	Verify that the Manifestation Hearing Date is correct for this record (i.e., Month > 0 and < 13, Day > 0 and < the maximum number of days in the month entered, and Year > 1900) in MMDDYYYY format and correct Manifestation Hearing Date.
888	Manifestation Hearing Date greater than current date	Manifestation Hearing Date cannot be greater than "run date" as noted at the top of the Error Report.	Correct the Manifestation Hearing Date on the <u>Actions and Interventions</u> <u>Record (092)</u> and resubmit.
889	Manifestation Hearing Date less than Beginning of School Year	An attempt was made to process an <u>Actions and Interventions</u> <u>Record (092)</u> for an Action/Intervention where the <u>Manifestation Hearing Date</u> is prior to the first day of school for the specified School Session.	Verify that the <u>LEA Code</u> , <u>School/Site</u> <u>Code</u> , <u>School Session</u> year and <u>Manifestation Hearing Date</u> are correct for this file. In addition, verify that the school calendar has been entered correctly for this school. <u>Manifestation</u> <u>Hearing Date</u> cannot be prior to date of first day of school as entered on school

ERROR CODE	ERROR MESSAGE	CAUSE	SOLUTION
			calendar table. (To verify whether the correct dates are recorded on the school calendar, direct questions to <u>SystemSupport@la.gov</u> .)
890	Manifestation Hearing Date greater than End of School Year	An attempt was made to process an <u>Actions and Interventions</u> <u>Record (092)</u> for an Action/Intervention where the <u>Manifestation Hearing Date</u> exceeds the date of the last day of school.	Verify that the <u>LEA code</u> , <u>School/Site</u> <u>Code</u> , <u>School Session</u> year and <u>Manifestation Hearing Date</u> are correct for this file. <u>Manifestation Hearing Date</u> cannot exceed date of the last day of school as entered on school calendar table.
891	Manifestation Hearing Date less than Date School was opened	An attempt was made to process an <u>Actions and Interventions</u> <u>Record (092)</u> with a <u>School/Site</u> <u>Code</u> which, when compared against the Sponsor Site Database, was found to be a site which was not yet opened as of the <u>Manifestation Hearing Date</u> entered on the student record.	Verify the correct <u>Manifestation</u> <u>Hearing Date</u> . Questions about the opening date for a school/site may be directed to <u>SystemSupport@la.gov</u> .
892	Manifestation Hearing Date greater than Date School was closed	An attempt was made to process an <u>Actions and Interventions</u> <u>Record (092)</u> with a School/Site Code which, when compared against the Sponsor Site database, was found to be a site which has permanently closed, and this closing date precedes the student's <u>Manifestation</u> <u>Hearing Date</u> .	Verify that the <u>LEA code</u> , <u>School/Site</u> <u>Code</u> , <u>School Session</u> year and <u>Manifestation Hearing Date</u> are correct for this file. The School Closing Date as entered on the Sponsor Site Database cannot precede the <u>Manifestation</u> <u>Hearing Date</u> . (Direct questions about the school/site codes closing date to <u>SystemSupport@la.gov</u> ).
893	Invalid Disability-Related Flag	An attempt was made to process an <u>Actions and Interventions</u> <u>Record (092)</u> that contained an invalid value in the <u>Disability-</u> <u>Related Flag</u> field.	Verify the correct Disability-Related Flag. Current values are 'Y' or 'N'.
894	Disability-Related Flag of 'Y' is not allowed	An attempt was made to process an <u>Actions and Interventions</u> <u>Record (092)</u> with a Disability- Related Flag of 'Y' and no Manifestation Hearing Date.	Verify Manifestation Hearing Date and Disability-Related Flag. Disability- Related Flag can only be "Y" if Manifestation Hearing Date is supplied.

ERROR CODE	ERROR MESSAGE	CAUSE	SOLUTION
895	Minutes Removed must be numeric	An attempt was made to process an <u>Actions and Interventions</u> <u>Record (092)</u> with a combination of numeric and non-numeric data in the <u>Minutes Removed</u> field.	If student was not removed from class from their regular setting, this field must be filled with zeros (000000). If student was removed, the data must be entirely numeric.
896	Invalid Anonymous ID (Victim)	An attempt was made to process a <u>Victim Record (093)</u> with an incorrect Anonymous ID.	Verify the Anonymous ID. The Anonymous ID cannot include the student's/employee's State ID or SSN.
897	Invalid Victim Site Code	An attempt was made to process a <u>Victim Record (093)</u> with an incorrect Sponsor Site Database <u>school/site code</u> .	Verify the correct school/site code. If the data appear to be correct, direct questions to <u>SystemSupport@la.gov</u> ).
898	Victim Site Code invalid for non-student\non- employee	An attempt was made to process a <u>Victim Record (093)</u> with an incorrect Sponsor Site Database <u>school/site code</u> for a victim who is not an employee or is not a student.	Verify the correct <u>Victim Type Code</u> or correct site code. You will use the XXX999 site code to indicate incident took place in your LEA but that the victim was not associated with a specific site as an employee or student. If the data appear to be correct direct questions to <u>SystemSupport@la.gov</u> ).
899	Invalid Victim Type Code	An attempt was made to process a <u>Victim Record (093)</u> that contained an invalid value in the <u>Victim Type Code</u> field.	Verify that the Victim Type Code is correct for this Victim. Victim Type Code must be a valid code.
89A	Age at Incident Date must be numeric	An attempt was made to process a <u>Victim Record (093)</u> with a combination of numeric and non-numeric data in the <u>Age at</u> <u>Incident Date</u> field.	Verify the correct Age at Incident Date and resubmit. The data must be entirely numeric. If victim was less than one, round up to 001.
89B	Invalid Victim Gender	An attempt was made to process a <u>Victim Record (093)</u> that contained an invalid value in the <u>Gender</u> (Victim) field.	Verify the correct Gender Code for the victim. Gender Code must be either 'M' or 'F'.
89C	Invalid Grade Level at Incident Date	An attempt was made to process a <u>Victim Record (093)</u> that contained an invalid value in the current <u>Grade Level at Incident</u> <u>Date</u> field.	Verify the correct Grade Level at Incident Date and resubmit. Also, you must enter 00 if Victim was not a student.

ERROR CODE	ERROR MESSAGE	CAUSE	SOLUTION
89D	Invalid Ethnicity Flag	An attempt was made to process a <u>Victim Record (093)</u> that contained an invalid value in the <u>Ethnicity/Race Flag</u> fields.	Verify the correct Ethnicity/Race Flags, 'Y' or 'N'.
89E	Invalid Race Flag	An attempt was made to process a <u>Victim Record (093)</u> that contained an invalid value in the <u>Ethnicity/Race Flag</u> fields.	Verify the correct Ethnicity/Race Flags, and submit 'Y' or 'N'.
89F	At least one Ethnicity/Race Flag must be a 'Y'	An attempt was made to process a <u>Victim Record (093)</u> that contained all 'N's in the <u>Ethnicity/Race Flag</u> fields.	Verify the correct Ethnicity/Race Flags, 'Y' or 'N'. At least one of the 6 new ethnicity/race flag fields must contain a 'Y'.
89G	Invalid Parent Contacted Flag (Victim) Flag	The <u>Parent Contacted Flag</u> (Victim) field in your submission file contains something other than a 'Y' or 'N' which is the only two valid options for this required field.	Determine whether the parent was contacted regarding Event for the given record and send either a 'Y' or 'N'.
89H	Invalid Counseling Flag (Victim)	The <u>Counseling Flag (Victim)</u> field in your submission file contains something other than a 'Y' or 'N' which is the only two valid options for this required field.	Determine whether the Victim was provided counseling by the LEA to cope with the Event for the given record and send either a 'Y' or 'N'.
891	Invalid Other Support Flag	The <u>Other Support Flag</u> field in your submission file contains something other than a 'Y' or 'N' which is the only two valid options for this required field.	Determine whether the Victim received some other measure of support from the LEA to cope with or address the Event for the given record and send either a 'Y' or 'N'.
89J	Invalid Injury Code	An attempt was made to process a <u>Victim Record (093)</u> that contained an invalid value in the <u>Injury Code</u> field.	Verify that the Injury Code is correct for this Victim. Injury Code must be a valid code.
89K	Invalid Victim Medical Treatment Flag	The <u>Medical Treatment Flag</u> (Victim) field in your submission file contains something other than a 'Y' or 'N' which is the only two valid options for this required field.	Determine whether the Victim required offsite medical treatment for the given record and send either a 'Y' or 'N'.
89L	Invalid Perpetrator Type for Event Upload	An attempt was made to process a <u>Student Perpetrator and</u> <u>Instance Record (091</u> ) through Event Upload section of SIS Web.	Verify and re-submit. Student Perpetrators may only be submitted through Student Upload section of SIS Web.

ERROR CODE	ERROR MESSAGE	CAUSE	SOLUTION
89M	Invalid Perpetrator Type for Student Upload	An attempt was made to process a <u>Non-Student Perpetrator and</u> <u>Instance Record (094)</u> through Student Upload section of SIS Web OR The <u>Student Perpetrator and</u> <u>Instance Record (091)</u> have an invalid <u>Perpetrator Type Code</u> .	Verify and re-submit. Non-Student Perpetrators may only be submitted through Event Upload section of SIS Web. OR Correct the <u>Perpetrator Type Code</u> for the student.
89N	Event ID Does Not Exist	An attempt was made to process a <u>Student Perpetrator and</u> <u>Instance Record (091)</u> through Student Upload prior to uploading an Event record through the Event upload.	For the same data collection period, an <u>Event (007)</u> record with the <u>Event ID</u> must be uploaded first before submitting student perpetrator records referencing that Event ID. Upload the <u>Event Record (007)</u> . and then re-submit the Student Perpetrator and Instance Records (091).
890	Start Date/Return Date and Admin Date Not Allowed	An attempt was made to process an <u>Action/Intervention Record</u> (092), with a <u>Discipline Start</u> <u>Date</u> , <u>Discipline Return Date</u> and <u>Discipline Administered Date</u> for the supplied Action Intervention Code. Start Date/Return Date cannot be used in conjunction with Admin Date for supplied <u>Action Code</u> (This is for case where Date-Duration is "Either"but not both)	Verify and re-submit.
89P	Start Date/Return Date or Agminate is Required	An attempt was made to process an <u>Action/Intervention Record</u> (092), with no Discipline Start Date, Discipline Return Date or Discipline Administered Date for Action Intervention Code. Start Date/Return Date or Admin Date is required for supplied Action Code (case "Either"but at least one field group has value(s).)	Verify the correct <u>Action/Intervention</u> <u>Code</u> designation and add the Discipline Start Date/ Return Date or Admin Date and resubmit.
89Q	DisciplineStartDate is required for Action Code	An attempt was made to process an <u>Action/Intervention Record</u> (092), with no Discipline Start Date for the supplied Action	Verify the correct <u>Action/Intervention</u> <u>Code</u> designation or add the Discipline Start Date and resubmit.

ERROR CODE	ERROR MESSAGE	CAUSE	SOLUTION
		Intervention Code. <u>Discipline</u> <u>Start Date</u> is required for the supplied Action Intervention Code.	
89R	DisciplineStartDate is not allowed for Action Code	An attempt was made to process an <u>Action/Intervention Record</u> (092), with a <u>Discipline Start</u> <u>Date</u> for the supplied Action Intervention Code. Discipline Start Date is not allowed for this <u>Action Intervention Code</u> .	Verify and re-submit.
895	DisciplineReturnDate is required for Action Code	An attempt was made to process an <u>Action/Intervention Record</u> (092), with no Discipline Return Date for the supplied Action Intervention Code. <u>Discipline</u> <u>Return Date</u> is required for the supplied Action Intervention Code.	Verify the correct <u>Action/Intervention</u> <u>Code</u> designation or add the Discipline Return Date and resubmit.
89T	DisciplineReturnDate not allowed for Action Code	An attempt was made to process an <u>Action/Intervention Record</u> (092), with a <u>Discipline Return</u> <u>Date</u> for the supplied Action Intervention Code. Discipline Return Date is not allowed for this <u>Action Intervention Code</u> .	Verify and re-submit.
89U	DisciplineAdministeredDt is required for ActionCd	An attempt was made to process an <u>Action/Intervention Record</u> (092), with no Discipline Administered Date for the supplied Action Intervention Code. <u>Discipline Administered</u> <u>Date</u> is required for the supplied Action Intervention Code.	Verify the correct <u>Action/Intervention</u> <u>Code</u> designation or add the Discipline Administered Date and resubmit.
89V	DisciplineAdministeredDt not allowed for ActionCd	An attempt was made to process an <u>Action/Intervention Record</u> (092), with a <u>Discipline</u> <u>Administered Date</u> for the supplied Action Intervention Code. Discipline Administered Date is not allowed for this <u>Action Intervention Code</u> .	Verify and re-submit.

ERROR CODE	ERROR MESSAGE	CAUSE	SOLUTION
89W	Missing Action/Intervention Record for Perpetrator Record	An attempt was made to process a Perpetrator and Instance Record without a corresponding <u>Action/Intervention Record</u> (092).	Each Perpetrator and Instance record must have at least one associated Action/Intervention record. Confirm that at least one Action/Intervention record exists for each Perpetrator and Instance record.
89X	Duplicate Action/Intervention Record not Allowed	An attempt was made to process an <u>Action/Intervention Record</u> (092) that matches an existing Action/Intervention record for a specific student and event.	Remove duplicate Action/Intervention records.
89Y	Victim Record Type 093 Required	An attempt was made to process an <u>Event Record (007)</u> with a Primary Reason Code of either 35 or 36 without a coinciding Victim Record.	Verify Primary Reason Code and submit Victim Record. Victim Records are required for Primary Reason Codes of either 35[Bullying] or 36[Cyberbullying]
89Z	Victim Record not Allowed	An attempt was made to process an <u>Event Record (007)</u> with a Primary Reason Code that does not allow a <u>Victim Record (093)</u> .	Verify Primary Reason Code and remove Victim Record (093).
8A1	Alternate Site is Closed	An attempt was made to process an <u>Action/Intervention Record</u> (092) that specified an Alternate Site that is closed in SPS.	Verity Site Code in SPS. Correct and resubmit.
8A2	Alternate Site must have program code "03" in SPS	An attempt was made to process an <u>Action/Intervention Record</u> (092) that specified an Alternate Site with a Program Code other than "03" (Alternative Program).	Verify Program Code for the Alternate site in SPS. Correct and resubmit

# Warning Codes

PLEASE NOTE: These warnings serve as alerts for possible errors. If a student's record received no other error messages, then the student's record was uploaded to the SIS database.

WARNING CODE	WARNING MESSAGE	CAUSE	SOLUTION
901	Student enrolled in another LEA	Student was enrolled in another LEA the same time he was enrolled in your LEA.	Verify the entry and exit dates to determine whether or not the student was enrolled in another district during the same times you reported the student as enrolled in your district. A student's enrollment date must be on or after the exit date from another district. Refer to the <u>SISR09 Multiple</u> <u>Enrollment Report</u> for additional information about audits for students listed on this report.
913	Warning: Student's Age Exceeds 22	The student's birthdate reported to the eScholar Louisiana Secure ID system indicates the student is older than age 22.	Verify the student's birth date in the eScholar Louisiana Secure ID System and resubmit if needed.
924	Warning: Student is too young for this grade	The student's birthdate reported to the eScholar Louisiana Secure ID system indicates the student is too young for the grade reported in SIS.	Verify the student's birth date in the eScholar Louisiana Secure ID System and resubmit if needed.
925	Warning: Student is too old for this grade	The student's birthdate reported to the eScholar Louisiana Secure ID system indicates the student is too old for the grade reported in SIS.	Verify the student's birth date in the eScholar Louisiana Secure ID System and resubmit if needed.
974	Warning: Student exited as 04 [diploma] is grade 11.	The student has been exited as an early graduate	Verify the student's graduation status in SIS and resubmit if needed.

## **APPENDIX E – PRIMARY INFRACTION/REASON CODE DEFINITIONS**

Code Value	Infraction	Definition
01	Willful disobedience	Deliberate choice to break a rule or disobey a directive given by a person in authority
02	Treats an authority with disrespect	<b>Talking back, mocking, gesturing.</b> Any act which demonstrates a disregard or interference with authority or supervising personnel
03	Makes an unfounded charge against authority	Accusing a member of school staff of an act that is unlawful and/or a violation of school rules or policy not supported by evidence.; False statements or representations about individuals or identifiable groups of individuals that harm the reputation of the individuals or the group by demeaning them or deterring others from associating or dealing with them
04	Uses profane and/or obscene language	Vulgar verbal messages, words or gestures that include swearing, or name calling
05	Exhibits immoral behavior or vicious practices	Isolated incident that is unwelcome act or comment that is hurtful, degrading, humiliating or offensive to another person with a sexual, physical or racial component; Act that is dangerous, aggressive, or would be perceived as disturbing and not conforming to approved standard of social behavior and/or local community norms
06	Exhibits conduct or habits injurious to his/her associates	Any intentional but not malicious act that causes injury, damage, or pain to another
07	Uses or possesses any controlled dangerous substances governed by the Uniform Controlled Dangerous Substances Law, in any form	The possession, use, cultivation, manufacturing, distribution, intent to distribute, concealment, sale, or purchase of any drug, narcotic, controlled substance, or any paraphernalia linked to above on school grounds, at school-sponsored events, or on school transportation vehicles
08	Uses or possesses tobacco or lighter	The <b>possession</b> , <b>use</b> , <b>purchase</b> , <b>intent to distribute</b> , <b>concealment</b> , <b>distribution or sale</b> of tobacco products on school grounds, at school-sponsored events, or on school transportation vehicles
09	Uses or possesses alcoholic beverages	The <b>possession</b> , <b>use</b> , <b>purchase</b> , <b>intent to distribute</b> , <b>concealment</b> , <b>distribution or sale of</b> <b>alcohol</b> products on school grounds, at school-sponsored events, or on school transportations vehicles
10	Disturbs the school or habitually violates any rule	Behavior causing <b>major</b> disruption of instruction or any school activity and/or repeatedly violating any school rules in any area, includes but is not limited to <b>sustained loud talking</b> , <b>yelling or screaming; noise with materials; and/or sustained out-of-seat behavior</b>
11	Cuts, defaces, or injures any part of public school buildings/vandalism	Damage, destruction, or defacement of property belonging to the school or others
12	Writes profane and/or obscene language or draws obscene pictures	Writes or draws pictures, words, or images considered indecent or offensive (e.g., graffiti, letters, notes, posters, etc.)
13	Possesses weapon(s) as defined in Section 921 of Title 18 of the U.S. Code. *Use of code 13 requires additional submission of the <u>Weapon Type</u> code.	Possessing weapon designed to expel a projectile by action of an explosive; See any object described under "Weapon Type code" in SIS User Guide *Use of this code requires *Firearms and Explosives Weapon Code* per SIS User Guide.
14	Possesses firearms (not prohibited by federal law), knives, or other implements, which may be used as weapons, the careless use of which might inflict harm or injury ( <i>Excludes pocket knives with a blade</i> <i>length of less than 2 ½ inches, refer</i> <i>to code 31 for blades 2 ½ inches or</i> <i>smaller</i> )	Possesses firearms, knives or blades > 2 ½ inches which may be used to inflict bodily injury or damage to property (i.e., any instrument, look-alike weapon or object not prohibited by federal law that can place a person in reasonable fear or apprehension of serious harm that is on a student's person or contained in the student's belongings, locker and/or storage space) *Use of this code requires *Other Weapon Code* per SIS User Guide.

15	Throws missiles liable to injure others	<b>Throws</b> any object toward a person that is either heavy, sharp and/or otherwise perceived to be harmful or with such velocity and force that it would cause physical harm or precipitate a fight or campus disturbance; <i>*Use of this code requires *Other Weapon Code* per SIS User Guide.</i>	
16	Instigates or participates in fights while under school supervision	A hostile confrontation with physical contact involving two or more individuals	
17	Violates traffic and safety regulations	To break any law that pertains to the <b>obstruction and flow of traffic</b> and/or safety regulations	
18	Leaves school premises or classroom without permission	Leaving the school campus and/or assigned classroom or location without permission and/or failure to return to school/class	
19	Is habitually tardy and/or absent	Reporting late to school or class when the day/period begins without permission	
20	Takes another person's property without permission.	<b>Taking</b> or obtaining the <b>property of another</b> without permission or knowledge of the owner without violence	
21	Commits any other serious offense	Any serious, harmful incident not covered by any other of these codes	
22	Murder *	Unlawful killing of another human being. Victim Record (093) is Required	
23	Assault and/or Battery *	Aggressive action directed at school staff or students, which may involve threats and/or unwanted physical contact, while on school grounds, or at a school related activity, including a situations where a staff member is intervening in a fight or other disruptive	
24	Rape and/or Sexual Battery	Victim Record (093) is Required <b>Forced attempted or actual</b> anal, oral, or vaginal penetration by using a sexual organ or an object simulating a sexual organ, or the anal or vaginal penetration of another by any body part or object	
25	Kidnapping *	Intentional, forcible seizing and carrying of any person from one place to another without his consent Victim Record (093) is Required	
26	Arson	Intentional damaging by any explosive substance or setting fire to any property of another, without the consent of the owner	
27	Criminal damage to property	Intentional damage <b>by any means other than fire or explosion</b> to any property that requires a report to law enforcement (R.S. 14:5 may co-occur with other violations)	
28	Burglary	The <b>unauthorized entering</b> of any school structure, vehicle or property, movable or immovable, with the <b>intent to commit a felony or any theft</b> therein	
29	Misappropriation with violence to the person	Taking something of value using force, intimidation or weapons	
30	Discharge or use of weapon(s) prohibited by federal law	<b>Discharge or use of weapon</b> described under " <u>Weapon Type</u> code" in SIS User Guide *Use of this code requires *Firearms and Explosives Weapon Code* per SIS User Guide.	
31	Possesses pocket knife with a blade length of less than 2 ½ inches, (includes box cutters with a blade <	Possesses pocket knife or blade cutter with a blade length < 2 ½ inches, refer to code 14 for blades greater than 2 ½ inches	
	2 ½ inches)	*Use of this code requires *Other Weapon Code* per SIS User Guide.	
32	Serious bodily injury *	An injury that involves a <b>substantial risk of death</b> ; extreme physical pain; protracted and obvious disfigurement; or protracted loss of impairment of the function of bodily member, organ or faculty	
33	Use of OTC medication in a manner other than prescribed or authorized	The possession and/or distribution of any <b>over-the-counter medicine</b> whether prescribed or not without permission from school officials	
34	Possession of Body Armor	Possession, including the <b>wearing of any type of gear that protects</b> the person from attack by another	

35	Bullying *	<b>Unwanted and repeated</b> written, verbal, or physical behavior, including any threatening, insulting, or dehumanizing gesture, by an adult or student
		Victim Record (093) is Required
36	Cyber bullying *	Unwanted and repeated written, verbal, or physical behavior, including any threatening, insulting, or dehumanizing gesture, by an adult or student, which is carried out through any <b>use of technology;</b> Cyber bullying can occur on or off school property.
		Victim Record (093) is Required
37	False Alarm/Bomb Threat	<b>Initiating a warning</b> of fire or other catastrophe without valid cause, misuse of 911, bomb threats, or discharging a fire extinguisher
38	Forgery	To use, make, or reproduce another's signature
39	Gambling	Wagering money or property
40	Public Indecency	Exposure of body parts such as genital/buttocks areas and female breasts in view of public
41	Obscene behavior or Possession of Obscene/Pornographic Material	Engaging in <b>behavior of a sexual nature</b> including consensual sexual activity; Possession of sexual images in any form (e.g., computer, book, magazine, phone, drawing, etc.)
42	Unauthorized use of Technology	Use of pager/cellular telephone (texting, talking), camera or video device or other communication devices during the school day
43	Improper dress	Out of <b>dress code or</b> ID violation Note: Pursuant to R.S. 17:416(J)(1), students in grades Pre-K through 5 <sup>th</sup> grade shall not be suspended or expelled from school or suspended from riding on any school bus for a uniform violation that is not tied to willful disregard of school policies (willful disobedience).
44	Academic dishonesty	<b>Cheating</b> that occurs in relation to a formal academic exercise and may include plagiarism, fabrication, or deception
45	Trespassing Violation	<b>Unauthorized entering</b> onto school property by an individual who has been given prior legal notice that entry onto or use of the property has been denied, or who remains on the property once notified of the request to leave; This includes unauthorized presence of a student on school property while on a restrictive access, suspension, or expulsion.
46	Failure to Serve Assigned Consequence	Failure to serve Detention, Time Out Room, Saturday School, Suspension or other assigned consequences
47	Misusing Internet	Violating the district Internet Use Policy
48	Sexual Harassment	Intimidation, bullying or coercion of a sexual nature
49	False Report	The filing of a <b>false report</b> , verbally and/or in writing, by a student regarding another student that was known to be untrue at the time it was submitted.

\*Victim records are required for Primary Reason Codes 22, 23, 25, 32, 35, and 36.

## **APPENDIX F - DROPOUT DATA**

## Federal Reporting of Dropout Data

The Department of Education is required to report dropout statistics federally via the National Center for Education Statistics (NCES) *Common Core of Data (CCD) Local Education Agency Survey* website <a href="http://nces.ed.gov/">http://nces.ed.gov/</a>. Dropout statistics are reported at the <a href="school district level">school district level</a>. Dropout data are based on a "snapshot" count of students at the beginning of the school year.

The NCES dropout definition is used by all states to ensure comparable data is reported across all school districts. NCES defines a dropout as an individual who:

- Was enrolled in school at some time during the previous school year and was not enrolled on October 1 of the current school year; or
- Was not enrolled on October 1 of the previous school year although expected to be in membership (i.e., was not reported as a dropout the year before); and
- Has not graduated from high school or completed a state- or district-approved educational program **and**
- Does not meet any of the following exclusionary conditions:
  - transfer to another public school district, private school, or state- or district-approved education program;
  - o temporary school-recognized absence due to suspension or illness
  - o death.

The CCD reports an *event* dropout count – the number of students who leave school during a defined period of time, in this case, a calendar year.

- CCD publications compute a dropout rate by dividing the number of dropouts for a year by the membership count taken at the beginning of that year.
- The event dropout count is taken on October 1 or the school day closest to this date, in order to agree with the CCD membership count that is taken on the same day.
- The defining decision is whether a student is a dropout on October 1.
  - A student who missed much of the previous school year but who is in membership on October 1, is not a dropout.
  - A student who is not in membership on October 1, but who returns later in that school year is a dropout (for the previous year).

For purposes of applying the NCES dropout definition, the following definitions also apply:

- **School year** is the 12-month period beginning on October 1, and ending September 30. Thus, it includes the summer following the regular school year.
- **School completer** is an individual who has graduated from high school or completed some other education program that is approved by the state or local education agency.
- **State- or district-approved program** is one that leads to the receipt of formal recognition of completion from school authorities. It may include special education programs, home-based instruction, and programs administered by a secondary education agency (but not adult or

postsecondary) leading to a GED-based diploma or some other certification differing from the regular diploma. Programs recognized as legitimate by the state are considered approved even if the public education system does not directly administer them; home schooling and charter schools may be examples of such programs.

- **Transfer to another school or program** may be confirmed by a method selected by the state or school district. A transcript request, withdrawal notice signed by a parent that includes assurances the student will be enrolled elsewhere, and the like are acceptable. States are discouraged from accepting hearsay reports or unsubstantiated statements of intent from departing students.
- *Race/ethnicity* of dropouts is reported using the current standards.
- Sex of dropouts is to be reported as male or female.
- *Grade classifications*, grades 7 through 12, are used to report dropouts, not the student's age.
- Ungraded dropouts should be allocated to the grade most appropriate for their age.

## **Examples Of When Students Are Considered Dropouts**

The following are examples of when students are or are not considered dropouts:

1. Graduated or received some other recognized credential, such as a certificate of attendance or	No
GED?	
2. Only attended summer school in this school district (was not enrolled during the regular school	No
year)?	
3. Left school without a diploma or other certification after passing age up to which the	Yes
district was required to provide a free, public education?	
4. Died?	No
5. Gone; status is unknown?	Yes
6. Moved to another district in this or some other state, not known to be in school?	Yes
7. Moved out of the United States, enrolment status not known?	No
8. Transferred, enrolled in:	
Another public school, a private school, or charter school?	No
Home schooling?	No
Early college (baccalaureate or associate's program)?	No
Adult education program (unless monitored by LEA)?	Yes
9. Is in an institution that is not primarily academic (military, possibly Job Corps, corrections, etc.)	
Offers a secondary education program?	No
Does not offer a secondary education program?	Yes
10. Is not in school, but known to be:	
Planning to enroll late (e.g., extended family vacation, seasonal work)?	No
III, verified as legitimate?	No
III, not verified as legitimate?	Yes
Suffering long-term illness and not receiving education services	No
(residential drug treatment, severe physical or mental illness)?	
Suspended or expelled, term of suspension or expulsion not yet over?	No
Suspended or expelled, term of suspension or expulsion over?	Yes
Expelled, no option to return?	Yes
Expelled, enrolled in another school and/or district?	No

11. In a nontraditional education setting, such as hospital/homebound instruction, residential special education, correctional institution, community or technical college:	
Program administered by agency considered a special school district or extension of regular school district?	
Program is off-campus offering of regular school district?	
Program not approved or administered by regular district; classified as adult education?	

## **Dropout Types**

The Department of Education analyzes enrollment data using an algorithm that flags enrollment records of students determined to meet the federal definition of being a dropout. Based on the algorithm, a student will be reported as a dropout and assigned one of the following dropout types:

DROPOUT TYPE	DESCRIPTION
1	Reported summer drops (no-shows)
2	Reported drops during the school year (not summer drops)
3	Students not passing GEE and failing to return
4	Other exited students who do not return the following year
5	Non-reported summer drops
6	Expelled students who don't return
7	Non-return after Temporary Exit

## **Dropout Reports**

Dropout Reports are created to assist in the correction of data for students identified as potential dropouts. Careful examination of the dropout reports is essential in order to provide accurate dropout data for every applicable school. Each LEA is responsible for determining whether or not students listed on the reports are truly dropouts. Factors exist that cause students to be listed as dropouts through the following school year. For this reason, dropout data is not finalized until about 30 days after the close of the October 1 MFP data collection period. The Final Dropout Roster is posted in February.

<u>SISR24 Potential Dropout Roster Report</u> list students who will become dropouts according to the data previously submitted to LDOE. Normally, the majority of the students listed are truly dropouts; if some are not, the data will need to be updated/corrected in order to remove them.

<u>SISR22 Aggregate Dropout Cleanup Roster</u> performs 3 matching tests to locate students (Student ID, First + Last + DOB, Matching Student ID). This report can be used to spot check for differing IDs for the same student. This report can be generated for all grade levels; however, the only grades pertaining to dropouts are 7 - 12. This report finds student enrollment records for the 3 years relevant to a dropout record (previous, current and future).

## **Correcting Dropout Data During Annual Data Collection Periods**

It is important to address school-year dropouts as they occur during all data collection periods

- During the October 1 MFP and October 1 CLASS data collection, districts should focus on current year No-Shows.
  - When a student fails to enroll within a school year, the school where they were expected to enroll should submit an enrollment record with entry date = exit date =first day of school with appropriate exit reason (dropped out, no show, unknown, etc.). This will allow the student to be attributed as a dropout toward the school they were supposed to attend.
  - If no enrollment record is received for a student, the student must be counted as a dropout toward the school and grade last attended, although the dropout is attributed in the current year (the year they fail to enroll).
- During End-Of-Year data collection, districts should focus on current year No-shows and those exited during the year.

When dropout data is being corrected during a normal data collection period, it can be corrected either online student by student or by submitting partial file uploads. A partial file upload should contain only those students you want to correct and the entire <u>student record set</u> must be included for each student. In addition, all data about specific students should remain the same as it was previously on the database.

When dropout data is being corrected during the Dropout Correction period, it must be corrected online. If a change to student data (from the way it was originally reported) is required, you can update the available fields, <u>Exit Date</u>, <u>Exit Reason Code</u>, <u>Dropout Reason Code</u> and <u>Secure ID</u> <u>Reassignment</u>.

Sometimes it will be necessary to create a new record for a student to remove them from the dropout reports:

- For example, in cases where no enrollment data was sent for the year, the student will be reported as a **Dropout Type=5** "[Non-reported Summer drop (Summer no show)]. If the student did not really drop out, send an enrollment record to SIS with appropriate entry and exit information.
- For example, a student started the year at a state-approved nonpublic school after previously being enrolled in your district. Originally, you did not submit any information to SIS for the student. Therefore, they would show up on the Potential Dropout Roster as a summer no show. To correct this, an enrollment records should be submitted with first day entry date = first day exit date with Exit Reason Code = "14" [Transferred to Nonpublic School (must award diplomas, if a high school)] and then the student will not be considered a dropout. NOTE: Audits are performed annually on the use of Exit Reason Code\_so it is important that proper documentation is maintained to show why a particular Exit Reason Code was used.

Once a student's data has been corrected, the dropout reports should be rerun and the updates verified. If the student(s) have not been removed from the dropout reports according to the changes

you believe you have made, re-check the data (use the LEADS Inquiry Search Function) and re-submit as necessary.

## Correcting Dropout Data During Dropout Correction Period

The annual Dropout Correction period occurs immediately following the previous school year's <u>End-Of-Year (EOY) data collection period</u>. During this time, LDOE re-opens the EOY data collection period for the exclusive purpose of correcting data for any students incorrectly identified as dropouts and not fixed during the normal data collection periods.

The following is an example of the Dropout Correction Period timeline for the 2013-2014 school year:

Aug 2013	2013-2014 School Year begins		
	2013-2014 October 1 data collection period begins		
Oct 2013	2013-2014 October data collection period ends		
Mar 2014	2013-2014 End-of-Year (EOY) collection period begins		
Apr 2014	First set of 2013-2014 Preliminary Dropout Rosters		
	available by report request		
2013-2014 Preliminary Dropout Rosters are updated weekly			
	(according to submission timelines)		
July 2014 – Dec 2014	Special Dropout Correction Period for 2013-2014 dropouts		
Districts n	Districts make corrections to data for students incorrectly		
listed as 2013-2014 dropouts.			
Aug 2014	2014-2015 School year begins		
	2014-2015 October Data Collection Period begins		
Districts are submitting 2014-2015 October data			
Dec 2014	2013-2014 Special Dropout Correction Period ends		
Jan 2015	2013-14 Dropout Roster becomes final		

## Some examples/reasons students are reported as dropouts

- Students who completed the previous school year, but who failed to enroll by October 1 are reported as Summer dropouts for the grade and school year for which they fail to report. For example, a student who completes the 10th grade in 2014-2015 but who is not re-enrolled on October 1, 2015, is reported as a 2014-2015 dropout for 11<sup>th</sup> grade.
- A student who was enrolled and exited at some point during the school year (days of enrollment must be at least one day) is expected to return before October 1 of following school year, or be reported a dropout in the year they exited. NOTE: Certain factors exist that exclude and/or temporarily exclude students from being reported as dropouts.
- Students who fail to meet some graduation requirements, and who leave school without a diploma or other credential, are dropouts even if they have completed the 12th grade.

- Students who drop out multiple times in a school year are reported only once for a single school year. However, students who drop out in more than one year are reported as dropouts for each year in which they are not in enrolled by October 1.
- A student who exits a school with the intention of transferring to another public school in the district or to another school district is expected to re-enroll in another school and/or school district or they will be reported as a dropout. Districts/schools should make very attempt to determine what really happened to the student.
- If a student exits a school and transfers to an Adult Education Program (Exit Reason Code="11") and does not receive their GED before October 1 of following year is reported as a dropout in the year they exited.
- Students who enroll in adult education programs in which the school district *remains* responsible for the student (Exit Reason Code="35") and does not complete the program are reported as dropouts. The intent of this guideline is to ensure that students for whom the district no longer takes responsibility, are reported as dropouts.
- Student ID mismatch between enrollments may cause a student to be reported as a dropout. This is not a true dropout. The LEA should correct demographic data if possible (if incorrect data is from the current year), or match IDs between years. Example: a student transfers to a new school, but the new school enters a different State ID or spells the student's name differently. SIS does not recognize these records as the same student, and a potential dropout exists for the original school. The <u>State ID Reassignment</u> feature (for students within your district) or the <u>Matching ID</u> feature (for students between LEAs) can be used to link the State IDs.

## Exit Reason Codes Which Exclude Students from Dropout Reporting

Exit Reason	Description
Code	
04	Graduated (High School Diploma)
07	Death/Incapacitation
10	<b>Transfer Out of State or Country</b> - Students who leave the United States is not considered to be dropouts even if the school district cannot document the student's subsequent enrollment in school. Students who move to another state or to DC and outlying areas are also excluded from the dropout counts.
12	<b>Correctional Institution/State Custody ages under 17 or receiving services</b> - Students who enroll in a school-operated program for high-risk students are <i>not reported as dropouts,</i> even if that program is preparing the student to take the GED examination. Transfer to an alternative education setting, if it is part of the elementary/secondary education system, is not considered dropping out. These may include elementary/secondary education in prisons, hospitals, 'store front' locations or other nontraditional locations.
14	<b>Transferred to Nonpublic School (must award diplomas, if a high school)</b> - Students who transfer to nonpublic schools are not considered to be dropouts. Refer to the

The following Exit Reason Codes exclude students from being reported as dropouts:

	current list of <u>BESE Approved nonpublic schools</u> . Does not include students enterin Youth Challenge (Camp Beauregard, Camp Minden, Gillis Long) Job Corps, VOA or oth schools that do not offer a diploma.	
16	<b>Transferred to Home Study</b> – Students who transfer to home study are not considered to be dropouts. Refer to the current list of students approved for the BESE Approved Home Study Program.	

Other reasons students are excluded from being reported as dropouts include the following:

- Underage dropouts, those who leave school when they are still too young to do so legally, should be reported on the CCD if they drop out of any of grades 7 through 12. These dropouts should be reported even if the state or district considers them "truants" rather than dropouts.
- Students who drop out during the school year but are re-enrolled on October 1 of the following school year are *not reported as dropouts*.

## Exit Reason Codes Which Temporarily Exclude Students from Dropout Reporting

Exit Reason Code	Description
01	<b>Expelled</b> – Students who are expelled will not be considered a dropout during the period of expulsion (determined by the corresponding discipline record). However, when the period of expulsion is complete, the student will be expected to reenter school. At this point, if the student does not enroll, they will be reported as a <b>Dropout Type=6</b> [Expelled Students Who Don't Return].
03	<b>Illness</b> - Students exited due to illness will not be reported as a dropout in the year exited. For each subsequent year the student is ill, an enrollment should be submitted for the student (entry date = exit date on first day of school, <u>Entry Reason Code</u> ="C4" [Re-entry into school], <u>Exit Reason Code</u> ="03"). The student will ultimately be expected to return to school or will be reported as a drop out, <u>Dropout Type=5</u> [Non-reported summer dropout] for the year, when they were expected to return.
20	<b>Transfer to Early College Admissions Program</b> - Students who transfer to a postsecondary program leading to a baccalaureate or associate's degree, Exit Reason Code="20" will not be considered a dropout in the year exited. For each subsequent year enrolled in the program an enrollment should be submitted for the student (entry date = exit date = first day of school, (Exit Reason Code="20"). The student will ultimately be expected to complete the program (Exit Reason Code="04" [Graduated (High School Diploma)], return to school or will be reported as a Dropout Type=7 [Non-return after temporary exit] for the year, when they were expected to return.
35	<b>Transferred to LEA-monitored Adult Ed to pursue GED</b> - Students transferred to a LEA- monitored Adult Ed Program to pursue a GED (Exit Reason Code="35") will not be considered a dropout in the year exited. For each subsequent year enrolled in the program an enrollment should be submitted for the student ( <i>Entry Code="C4"</i> [Re-entry into school], Exit Reason Code="35"). The student will ultimately be expected to attain a GED, return to school, or will be reported as a drop out, Dropout Type=7 [Non-return after temporary exit] for the year, when they were expected to return.

The following Exit Reason Codes temporarily exclude students from being reported as dropouts:

### **APPENDIX G - DATA GLOSSARY**

**Average Daily Attendance** – The average number (count) of students <u>present</u> on any given day within a school year. Takes into account absences submitted in SIS.

Average Daily Membership/Average Daily Enrollment - The average number of students <u>enrolled</u> on any given day within a school year. Same as average daily attendance except does not take absences into calculation. This will be a number, always >= average daily attendance.

**Attendance Rate** - Percent of enrolled (instructional) days students were in attendance. If this rate is too high, over 98% for example, the district should verify whether or not all of the absences were submitted for each school. If no absences were submitted, the attendance rate will be 100%.

**Cohort Graduation Rate** - The Cohort Graduation Rate is the percentage of a school's high school students receiving a diploma within 4 years of entering the 9<sup>th</sup> grade. Each cohort of students is tracked for four years, from entry as first-time 9<sup>th</sup> grade students through the 12<sup>th</sup> grade.

**In-school expulsion:** A student temporarily removed from his/her usual classroom placement to an alternative setting for a period of time specified by the LEA; no interruption of instructional services occurs.

**In-school suspension:** A student temporarily removed from his/her usual classroom placement to an alternative setting for a minimum of one complete school day; no interruption of instructional services occurs.

**Statement of Affirmation Form** A form completed by each district which signifies the data for the data collection period has been verified and is correct. This form is usually submitted after the closing of the MFP data collections (October and February) and End-Of-Year (EOY). The form must be signed by the LEA Superintendent and the District's Coordinators (SIS, PEP, SER, etc.) and returned to the LDOE.

**Submission Deadlines** – Approximately a week to 10 days prior to the system closing. Submitting data by this date provides an opportunity for LDOE to look at the data and provide comparison reports for last minute corrections.

#### INDEX

#### Α

Absences, 72 Action/Intervention Code, 73 Actions and Interventions Record (092), 67 Adding A Student, 30 Address Record (120), 63 Administrator Type Code, 74 Administrator's First Name, 75 Administrator's Last Name, 75 Age at Incident Date, 76 Anonymous ID (Victim), 77 Arrest Resulted Flag, 78 Attendance Rate, 225 Average Daily Attendance, 225 Average Daily Membership, 225 Awaiting Foster Care Placement Flag, 78

### В

Bullying, 79

## С

Calendar Code, 14, 79 Canceling A Student Upload File, 44 Class Code, 14, 80 Class Schedule Record (110), 63 Cohort Graduation Rate, 225 *Coordinator Portal*, 24 *Corporal Punishment Directly Authorized by Uninvolved Third Party Flag*, 80 *Counseling Flag (Victim)*, 81 *Country of Birth Code*, 81 Creating Extract Files of Student Data, 46

### D

Day of Birth, 82 Deleting Event Data, 53 Demographic Record (010), 60 Disability-Related Flag, 84 Discipline Administered Date, 84 Discipline Return Date, 85 Discipline Start Date, 86 Dropout Reason Code, 83 Dropout Reports, 171

#### Ε

Electronic Aggression Flag, 87 Emotional Aggression Flag, 87 End-Of-Year (EOY) Reports, 170 English Proficiency Code, 88 Enrollment Record (040), 61 Enrolment / Discipline / Truancy Reports, 166 Entry Date, 89 Entry Reason Code, 90 Ethnicity/Race Flags, 91 Ethnicity/Race Flags (Victim), 92 Event Date, 92 Event ID, 96 Event Record (007), 69 Exit Date, 93 Exit Reason Code, 94, 95 Extract Files, 150

### F

Firearms and Explosives Weapons Code, 97 First Entry Date, 98 Food and Nutrition Extract Files and Reports, 156 Free or Reduced Price Lunch/Breakfast Eligibility, 99

#### G

Gender (Victim), 100 Grade Level at Incident Date, 100 Grade Placement, 101

### Н

Home Base Site Code, 104 Homeless Indicator, 102 Homeless Reason Code, 103

#### I

IAP Review Date, 105 initial password, 21 Injury Code, 106 In-school expulsion, 225 In-school suspension, 225 Internet Explorer (IE) Compatibility View, 22

### L

Language Code, 107 Last 504 Evaluation Date, 108 LDOE INSIGHT Portal, 23 LDOE Login Screen, 23 LEP (Limited English Proficient Funding Source Code), 109 Levels of User Access", 20 Local Educational Agency (LEA), 110 Local Identification Number, 111 Location Code, 112

#### Μ

Manifestation Hearing Date, 113 Medical Treatment Flag (Perpetrator), 113

Revised: October 2016

Medical Treatment Flag (Victim), 114 Military Reside Flag, 114 MINIMUM COMPUTER SYSTEM REQUIREMENTS, 21 Minutes Removed, 115

### Ν

Non-District Building Flag, 116 Non-Student Perpetrator and Instance Record (094), 70

### 0

October 1 CLASS Reports, 168 October 1 MFP and February 1 MFP Reports, 158 Option Code, 117 Other Support Flag, 118 Other Weapons Code, 118

### Ρ

Parent Contacted Flag (Perpetrator), 119 Parent Contacted Flag (Victim), 119 Partial Student First Name, 120 Partial Student Last Name, 120 Password Reset System (PRS), 21 Password Standards, 21 Perpetrator ID, 121 Perpetrator Type Code, 122 Physical Aggression Flag, 123 Physical Evidence Code, 125 Pre-Kindergarten Funding Source Code, 124 Primary Reason Code (Event), 125 Primary Reason Code (Perpetrator), 126 Prior Education Experience to Kindergarten Code, 127 Program Code, 128 Program Record (050), 64 Program Start Date, 128

### R

Reassign A Student's Secure ID, 39 Record Type Code, 129 Reported to Law Enforcement Flag, 130 Requesting Reports of Student Data, 45 Resetting A Password, 21 Residing Parish Code, 131 Retiring A Student's Secure ID, 38

### S

School/ Site Code, 132 Section 504 Accommodations, 133

Section 504 Disability Category Code, 134 Section 504 Record (130), 64 Section 504 Services Exit Date, 135 Section 504 Services Exit Reason Code, 135 Secure ID, 136 Secure ID Reassignment, 136 SECURITY COORDINATOR, 20 Security Coordinator., 20 Serious Injury Resulted Flag, 137 Services Provided Flag, 138 Session Year, 139 Sex Code, 139 Site Code (Event), 140 Site Code (Perpetrator), 141 Site Code (Victim), 141 Special Reports, 172 State, 142 Statement of Affirmation Form, 13, 225 Student Perpetrator and Instance Record (091), 66 Submission Deadlines, 225 System Indicator, 142

### Т

*Time Code*, 143 *Truancy Flag*, 144

### U

Unaccompanied Youth Flag, 145 Update An Existing Student, 37 Updating EVENT Data, 49, 51 Uploading Event Data, 52 Uploading Student Data, 40 User IDs, 21

### V

Verbal Aggression Flag, 145 Victim Record (093), 69 Victim Type Code, 146 Viewing EVENT Data, 47 Viewing Student Data, 28

#### W

Witness Count, 147

### Ζ

Zip Code (Physical), 147