



To implement an ELA Guidebooks 3-5 (2022) unit, teachers need:

- the units;
- the texts;
- the materials;
- the reference guides;
- the teaching guides; and
- additional materials, such as learning logs, sticky notes, and highlighters.

| Materials | Description   | Access  |
|-----------|---|---|
| Units     | The units include section diagnostics, a culminating task, and daily lessons with student-friendly slides, teaching notes, and look-fors.   | Louisiana Curriculum Hub<br>Curriculum Guide  |
|           | The curriculum guide is an overview of the program and is available on the Louisiana Curriculum Hub homepage.   |   |
| Texts     | <ul> <li>Units require all texts listed in the unit text list. No texts listed are optional. There are two ways to determine the needed texts: <ol> <li>Text Access: Each unit has a Text Access page that identifies the needed texts. Teachers should access this page to access texts for a single classroom.</li> </ol> </li> <li>Master Text List: Districts and principals should use the Master Text List to make purchase decisions for multiple classrooms.</li> </ul> | The Text Access link is located on<br>the Unit Overview page of each<br>unit.<br>The Master Text List is located on<br>the <u>ELA Guidebooks page</u> of<br>Louisiana Believes. |




|                  | Texts labeled as "Purchase (Book)" can be purchased through the <u>American</u><br><u>Reading Company</u> portal. Texts labeled as "Unit Reader" can be purchased<br>through the <u>XanEdu</u> portal.   |  |
|------------------|--|--|
| Materials        | <ul> <li>All units require students to have access to the unit materials and the TWR materials. There are two ways to access the materials:</li> <li>1. Materials Link and TWR Materials Link: Each unit has a Materials link and a TWR Materials link. Teachers should use this option to download and make copies for a single classroom.</li> <li>2. <u>XanEdu</u>: Districts and principals should use this option to purchase printed copies of the materials for multiple classrooms.</li> </ul> | The Materials link and TWR<br>Materials link are located on the<br>Unit Overview page of each unit<br>on Louisiana Curriculum Hub.<br>XanEdu |
| Reference Guides | <ul> <li>The reference guides can be accessed two different ways.</li> <li>1. Reference Guides in Materials Link: The reference guides can be found in the Materials link for each unit. Teachers should use this option to download and make copies for a single classroom.</li> <li>2. XanEdu: Reference guides are available for purchase from XanEdu.</li> </ul>   | <u>Louisiana Curriculum Hub</u><br><u>XanEdu</u>   |
| Teaching Guides  | Teaching guides are available as a downloadable resource on <u>Louisiana</u><br><u>Curriculum Hub</u> .<br>Teaching guides are available for purchase through <u>XanEdu</u> and are optional.  | <u>Louisiana Curriculum Hub</u><br><u>XanEdu</u>   |




To implement an ELA Guidebooks 9-12 (2020) unit, teachers need:

- the units;
- the texts;
- the materials;
- the reference guides;
- the teaching guides; and
- additional materials, such as learning logs, sticky notes, and highlighters.

| Materials | Description   | Access  |
|-----------|---|---|
| Units     | The units include section diagnostics, a culminating task, and daily lessons with<br>student-friendly slides, teaching notes, and look-fors.<br>The curriculum guide is an overview of the program and is available on the<br>Louisiana Curriculum Hub homepage.  | <u>Louisiana Curriculum Hub</u><br><u>Curriculum Guide</u>  |
| Texts     | <ul> <li>Units require all texts listed in the unit text list. No texts listed are optional. There are two ways to determine the needed texts:</li> <li>1. Text Access: Each unit has a Text Access page that identifies the needed texts. Teachers should use this page to determine how to access texts for a single classroom.</li> <li>2. Master Text List: Districts and principals should use the Master Text List to make purchase decisions for multiple classrooms.</li> </ul> | The Text Access link is located on<br>the Unit Overview page of each<br>unit.<br>The Master Text List is located on<br>the <u>ELA Guidebooks page</u> of<br>Louisiana Believes. |




|                  | Texts labeled as "Purchase (Book)" can be purchased through the <u>American</u><br><u>Reading Company</u> portal. Texts labeled as "Unit Reader" can be purchased<br>through the <u>XanEdu</u> portal.  |  |
|------------------|---|--|
| Materials        | <ul> <li>All units require students to have access to the unit materials and the TWR materials. There are two ways to access the materials:</li> <li>1. Materials Link: Each unit has a Materials link. Teachers should use this option to download and make copies for a single classroom.</li> <li>2. XanEdu: Districts and principals should use this option to purchase printed copies of the materials for multiple classrooms.</li> </ul> | The Materials link is located on<br>the Unit Overview page of each<br>unit on <u>Louisiana Curriculum Hub</u> .<br><u>XanEdu</u> |
| Reference Guides | <ul> <li>The reference guides can be accessed two different ways.</li> <li>1. Reference Guides in Materials Link: The reference guides can be found in the Materials link for each unit. Teachers should use this option to download and make copies for a single classroom.</li> <li>2. XanEdu: Reference guides are available for purchase from XanEdu.</li> </ul>  | <u>Louisiana Curriculum Hub</u><br><u>XanEdu</u>   |
| Teaching Guides  | Teaching guides are available as a downloadable resource on <u>Louisiana</u><br><u>Curriculum Hub</u> .<br>Teaching guides are available for purchase through <u>XanEdu</u> and are optional.   | <u>Louisiana Curriculum Hub</u><br><u>XanEdu</u>   |




To implement an ELA Guidebooks 3-8 (2018) unit or 9-12 (2016) unit, teachers need:

- the units;
- the texts;
- the handouts; and
- additional materials, such as learning logs, sticky notes, and highlighters.

| Materials | Description   | Access   |
|-----------|---|--|
| Units     | The units include section diagnostics, a culminating task, and daily lessons with<br>student-friendly slides, teaching notes, and example student look-fors.<br>The overview guide is an overview of the program and is available in the Get<br>Started folder for each ELA Guidebook unit on Louisiana Curriculum Hub and on<br>the Get Started page on Imagine Learning (formerly LearnZillion).  | Louisiana Curriculum Hub<br>Imagine Learning (formerly<br>LearnZillion)  |
| Texts     | <ul> <li>Units require all texts listed in the unit text list. No texts listed are optional. There are two ways to determine the needed texts:</li> <li>1. Text Access: Each unit has a Text Access page that identifies the needed texts. Teachers should use this page to determine how to access texts for a single classroom.</li> <li>2. Louisiana Guidebooks Purchasing Information: Districts and principals should use the Louisiana Guidebooks Purchasing Information to make purchase decisions for multiple classrooms.</li> </ul> | <ul> <li>3-8: The most up-to-date Text<br/>Access page is located in the Unit<br/>folder of the zip file on Louisiana<br/><u>Curriculum Hub</u> and <u>Imagine</u><br/>Learning (formerly LearnZillion).</li> <li>9-12: The Text Access page is<br/>located on the Unit Overview<br/>page for each unit on <u>Imagine</u></li> </ul> |



|                  | Texts labeled as "Purchase (Book)" can be purchased through the <u>American</u><br><u>Reading Company</u> portal. Texts labeled as "Unit Reader" can be purchased<br>through the <u>XanEdu</u> portal.   | Learning (formerly LearnZillion).<br>Louisiana Guidebooks Purchasing<br>Information   |
|------------------|--|---|
| Materials        | <ul> <li>All units require students to have access to the unit materials and the TWR materials. There are two ways to access the materials:</li> <li>1. Materials Link: Each lesson has a Materials folder or tab. Teachers should use this option to download and make copies for a single classroom.</li> <li>2. XanEdu: Districts and principals should use this option to purchase printed copies of the materials for multiple classrooms.</li> </ul> | <ul> <li>3-8: The most up-to-date<br/>materials are located in the<br/>Additional Materials folders in the<br/>zip file on Louisiana Curriculum<br/>Hub and Imagine Learning<br/>(formerly LearnZillion).</li> <li>9-12: Materials are located on the<br/>Materials tab for each lesson on<br/>Imagine Learning (formerly<br/>LearnZillion).</li> <li>XanEdu</li> </ul> |
| Reference Guides | <ul> <li>The reference guides can be accessed two different ways.</li> <li>3. Reference Guides in Materials Link: The reference guides can be found in the Materials link for each unit. Teachers should use this option to download and make copies for a single classroom.</li> <li>4. XanEdu: Reference guides are available for purchase from XanEdu.</li> </ul>   | <u>Louisiana Curriculum Hub</u><br><u>XanEdu</u>  |



| Teaching Guides | Teaching guides are available as a downloadable resource on <u>Louisiana</u><br>Curriculum Hub. | Louisiana Curriculum Hub |
|-----------------|---|--------------------------|
|                 |   | <u>XanEdu</u>            |
|                 | Teaching guides are available for purchase through <u>XanEdu</u> and are optional.              |                          |