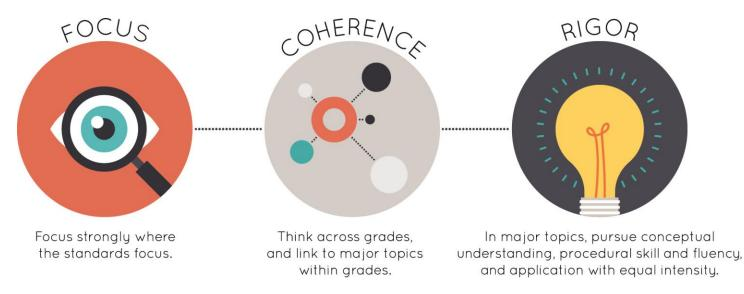


Instructional Materials Evaluation Tool for Alignment in Mathematics Grades K – 12 (IMET)



Qualified for Abbreviated Review¹

Strong mathematics instruction contains the following elements:



Title: HMH Into Math

Grade/Course: 6-8

Copyright: 2020

Publisher: Houghton Mifflin Harcourt

Overall Rating: Tier 1, Exemplifies quality

Tier 1, Tier 2, Tier 3 Elements of this review:

STRONG	WEAK
1. Focus on Major Work (Non-negotiable)	
2. Consistent, Coherent Content (Non-negotiable)	
3. Rigor and Balance (Non-negotiable)	
4. Focus and Coherence via Practice Standards	
(Non-negotiable)	
5. Alignment Criteria for Standards for	
Mathematical Content	
6. Alignment Criteria for Standards for	
Mathematical Practice	
7. Indicators of Quality	

Each set of submitted materials was evaluated for alignment with the standards beginning with a review of the indicators for the non-negotiable criteria. If those criteria were met, a review of the other criteria ensued. *Tier 1 ratings* receive a "Yes" in Column 1 for Criteria 1 - 7.

Tier 2 ratings receive a "Yes" in Column 1 for all non-negotiable criteria, but at least one "No" for the remaining criteria. *Tier 3 ratings* receive a "No" in Column 1 for at least one of the non-negotiable criteria.

Click below for complete grade-level reviews:

Grade 6 (Tier 1) Grade 7 (Tier 1) Grade 8 (Tier 1)

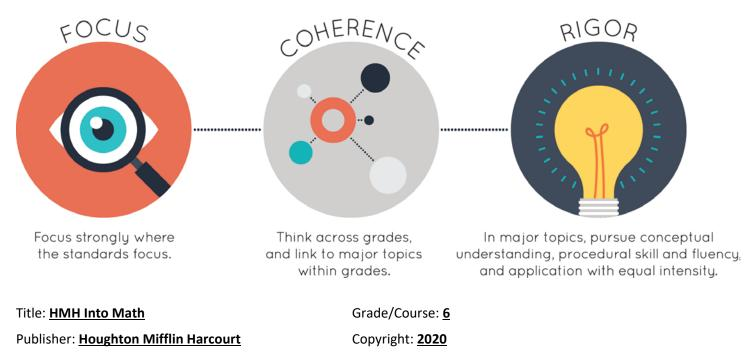
¹ Abbreviated Reviews are conducted in K-12 ELA and K-12 Math for submissions that **Meet Expectations** for Gateways 1 and Gateway 2 through EdReports. Reviewers considered these reports as they reviewed materials for alignment to Louisiana state standards and quality Non-negotiable indicators. See the full EdReports review at <u>https://www.edreports.org/reports/overview/hmh-into-math-2020</u>.





Qualified for Abbreviated Review¹

Strong mathematics instruction contains the following elements:



Overall Rating: Tier 1, Exemplifies quality

Tier 1, Tier 2, Tier 3 Elements of this review:

STRONG	WEAK
1. Focus on Major Work (Non-negotiable)	
2. Consistent, Coherent Content (Non-negotiable)	
3. Rigor and Balance (Non-negotiable)	
4. Focus and Coherence via Practice Standards	
(Non-negotiable)	
5. Alignment Criteria for Standards for	
Mathematical Content	
6. Alignment Criteria for Standards for	
Mathematical Practice	
7. Indicators of Quality	

¹ Abbreviated Reviews are conducted in K-12 ELA and K-12 Math for submissions that **Meet Expectations** for Gateways 1 and Gateway 2 through EdReports. Reviewers considered these reports as they reviewed materials for alignment to Louisiana state standards and quality Non-negotiable indicators. See the full EdReports review at <u>https://www.edreports.org/reports/overview/hmh-into-math-2020</u>.





To evaluate instructional materials for alignment with the standards and determine tiered rating, begin with **Section I: Non-negotiable Criteria**.

- Review the **required**² Indicators of Superior Quality for each **Non-negotiable** criterion.
- If there is a "Yes" for all **required** Indicators of Superior Quality, materials receive a "Yes" for that **Nonnegotiable** Criterion.
- If there is a "No" for any of the **required** Indicators of Superior Quality, materials receive a "No" for that **Non-negotiable** Criterion.
- Materials must meet **Non-negotiable** Criterion 1 and 2 for the review to continue to **Non-negotiable** Criteria 3 and 4. Materials must meet all of the **Non-negotiable** Criteria 1-4 in order for the review to continue to Section II.
- If materials receive a "No" for any **Non-negotiable** Criterion, a rating of Tier 3 is assigned, and the review does not continue.

If all Non-negotiable Criteria are met, then continue to Section II: Additional Criteria of Superior Quality.

- Review the **required** Indicators of Superior Quality for each criterion.
- If there is a "Yes" for all **required** Indicators of Superior Quality, then the materials receive a "Yes" for the additional criteria.
- If there is a "No" for any **required** Indicator of Superior Quality, then the materials receive a "No" for the additional criteria.

Tier 1 ratings receive a "Yes" for all Non-negotiable Criteria and a "Yes" for each of the Additional Criteria of Superior Quality.

Tier 2 ratings receive a "Yes" for all Non-negotiable Criteria, but at least one "No" for the Additional Criteria of Superior Quality.

Tier 3 ratings receive a "No" for at least one of the Non-negotiable Criteria.

² **Required Indicators of Superior Quality** are labeled "**Required**" and shaded yellow. Remaining indicators that are shaded white are included to provide additional information to aid in material selection and do not affect tiered rating.

CRITERIA	INDICATORS OF SUPERIOR QUALITY	MEETS METRICS (YES/NO)	JUSTIFICATION/COMMENTS WITH EXAMPLES		
-	Section I: Non-negotiable Criteria of Superior Quality: Materials must meet Non-negotiable Criteria 1 and 2 for the review to continue to Non-negotiable Criteria 3 and 4. Materials must meet all of the Non-negotiable Criteria 1-4 in order for the review to continue to Section II.				
Non-negotiable 1. FOCUS ON MAJOR WORK ³ : Students and teachers using the materials as designed devote the large majority ⁴ of time to the major work of the grade/course. Yes No	Required 1a) Materials devote the majority of class time to the major work of each grade/course. Required 1b) Instructional materials, including assessments, spend minimal time on content outside of the appropriate grade/course during core math instruction. Content beyond grade/course-level should be clearly labeled as optional.	Yes	Materials devote a large majority of time to the major work of the grade. Of the 63 lessons, 71% are spent on major work of the grade. Specifically, 54% of lessons are spent on major standards, 17% of lessons are spent on a combination of major standards and supporting/additional standards, and 29% of lessons are spent on supporting or additional standards. Materials spend minimal time on content outside of the appropriate grade level. In assessment materials, assessment components do not make students/teachers responsible for any topics before the grade in which they are introduced. The introduction for each module includes a progression of standards that includes prior learning, present development, and future connections. Each lesson introduction includes a similar mathematical progression chart with standards specific to that lesson and what order is to be followed. Assessments for each module only include grade-level standards. Each module begins an Are You Ready? section that prepares students for accessing grade-level content. In addition, each		

³ For more on the major work of the grade, see Focus by Grade Level. ⁴ The materials should devote at least 65% and up to approximately 85% of class time to the major work of the grade with Grades K–2 nearer the upper end of that range, i.e., 85%.

CRITERIA	INDICATORS OF SUPERIOR QUALITY	MEETS METRICS (YES/NO)	JUSTIFICATION/COMMENTS WITH EXAMPLES
			lesson begins with a Warm-Up section
			that reviews prior learning so that
			students can activate prior knowledge and
			extend this understanding to grade-level
			content in the lesson. Module 16, Lesson 3
			addresses LSSM 7.SP.B.3; however the
			lesson is clearly labeled as optional in the
			Louisiana Correlation to State Standards
			guide. In addition, the guide specifically
			notes optional items on the Module
			Review and Module Assessment. All other
			lessons align to the Grade 6 Louisiana
			Student Standards for Mathematics
			(LSSM). For example, Module 4, Lesson 1 begins with a Warm-Up in which students
			add two decimal numbers that end in the
			hundredths place (LSSM 5.NBT.B.7). The
			lesson progresses to build on this
			knowledge by using the addition and
			subtraction algorithms with decimal
			numbers ending in the thousandths place
			(LSSM 6.NS.B.3). In Module 11, students
			must understand how to read and plot an
			ordered pair in the first quadrant (LSSM
			5.G.A.1) prior to beginning the module in
			order to graph polygons in the coordinate
			plane (LSSM 6.G.A.3). During the Are You
			Ready? section, students identify given
			points plotted in a coordinate grid and
			plot points when given coordinates. In this
			module, students build off this
			foundational knowledge to graph polygons
			in the coordinate plane (LSSM 6.G.A.3).
			Core instruction focuses on grade-level
			content. For example, in Module 3, Lesson

CRITERIA	INDICATORS OF SUPERIOR QUALITY	MEETS METRICS (YES/NO)	JUSTIFICATION/COMMENTS WITH EXAMPLES
			1, students explain how to divide fractions using models (LSSM 6.NS.A.1). In Module 6, Lesson 1, students use ratio reasoning by using part to part ratio from the data set to find equivalent ratios representing the degrees to create a circle graph (LSSM 6.RP.A.3). In Module 8, Lesson 4, students evaluate an expression with the given variables (LSSM 6.EE.A.2c). In Module 10, Lesson 3, students use a graph or table to create equations (LSSM 6.EE.C.9).
Non-negotiable 2. CONSISTENT, COHERENT CONTENT Each course's instructional materials are coherent and consistent with the content in the Standards. Yes No	Required 2a) Materials connect supporting content to major content in meaningful ways so that focus and coherence are enhanced throughout the year.	Yes	Materials connect supporting content to major content in meaningful ways so that focus and coherence are enhanced throughout the year. Lessons addressing major work precede lessons that address supporting work, allowing the major work of the grade to be applied and/or reinforced while students study the supporting work of the grade. Supporting standards are addressed in Modules 11-13 after students have built a strong foundation of major standards providing the opportunity for students to apply major work of the grade. For example, Module 11 connects supporting Geometry (G) standards to major standards from the Number System (NS) domain. In Lesson 2, students graph vertices with positive and negative coordinates (major LSSM 6.NS.C.6c) of polygons (supporting LSSM 6.G.A.3). Students were first introduced to graphing rational numbers on the coordinate plane in Lesson 1. In Check Understanding, Problem 1a, students

INDICATORS OF SUPERIOR QUALITY	MEETS METRICS (YES/NO)	JUSTIFICATION/COMMENTS WITH EXAMPLES
		graph the coordinates (-3,4), (-4,-2), (1,-2), and (0,4) and determine what names could be used to describe the graphed polygon. In Module 11, Lesson 4, On Your Own, Problem 7, students solve the following real-life problem involving drawing polygons on the coordinate plane: "Wendy needs to make a sheet cake for a party. She draws a plan for a sheet cake on a coordinate plane. One piece of cake is shown in green. What is the perimeter for the sheet cake? What is the area of the sheet cake?" (major LSSM 6.NS.C.8 and supporting LSSM 6.G.A.1). Module 12 focuses on developing and using the formulas for the area of triangles and special quadrilaterals connecting the supporting Geometry work to the major work from the Expressions and Equations domain. In Lesson 1, On Your Own, Problem 5, students use what they learned in Module 8, Lesson 4 about area of figures to determine the area of the infield of baseball given that each side is 90 feet (major LSSM 6.E.A.2c and supporting LSSM 6.G.A.1).
red aterials include problems and activities that serve nect two or more clusters in a domain , or two or domains in a grade/course , in cases where these ctions are natural and important.	Yes	Materials include problems and activities that connect two or more clusters in a domain and/or two or more domains in the grade level where these connections are natural and important. In Module 2, Lesson 3 connects clusters B (Compute fluently with multi-digit numbers and find common factors and multiples) and C
at n de	erials include problems and activities that serve ect two or more clusters in a domain , or two or omains in a grade/course , in cases where these	ed Yes cerials include problems and activities that serve ect two or more clusters in a domain, or two or omains in a grade/course, in cases where these cions are natural and important.

CRITERIA	INDICATORS OF SUPERIOR QUALITY	MEETS METRICS (YES/NO)	JUSTIFICATION/COMMENTS WITH EXAMPLES
			understandings of the system of rational
			numbers) of the Number System (NS)
			domain. In Problems 6-10, students find
			the least common multiple to explain the
			statement of order for rational numbers
			by renaming the fractions as equivalent
			fractions with like denominators (LSSM
			6.NS.C.7b, 6.NS.B.4). Lesson 5 of Module 3
			combines clusters A (Apply and extend
			previous understanding of multiplication
			and division to divide fractions by
			fractions) and B (Compute fluently with
			multi-digit numbers and find common
			factors and multiples) of The Number
			System (NS) through practice of fraction
			operations. In Problem 3, students use the
			least common multiple to add two
			fractions with unlike denominators (LSSM
			6.NS.A.1, 6.NS.B.4). Module 12, Lesson 1
			connects the Expressions and Equations
			(EE) and Geometry (G) domains. During
			the lesson, students develop formulas for
			the area of parallelograms and apply these
			formulas to solve area problems at specific
			values (LSSM 6.EE.A.2c, 6.G.A.1). Module
			13, Lesson 3 combines Expressions and
			Equations (EE) Geometry (G) as students
			solve volume problems. The diagram on
			Problem 5 displays a poster box with the
			dimensions given. Students solve for the
			area and show the equations used to solve
			(LSSM 6.EE.A.2c, 6.G.A.2).
Non-negotiable	Required	Yes	Materials develop conceptual
3. RIGOR AND BALANCE:	3a) Attention to Conceptual Understanding: Materials		understanding of key mathematical
	develop conceptual understanding of key mathematical		concepts, especially where called for

CRITERIA	INDICATORS OF SUPERIOR QUALITY	MEETS METRICS (YES/NO)	JUSTIFICATION/COMMENTS WITH EXAMPLES
Each grade's instructional materials reflect the balances in the Standards and help students meet the Standards' rigorous expectations, by helping students develop conceptual understanding, procedural skill and fluency, and application. Yes No	concepts, especially where called for explicitly in specific content standards or cluster headings by featuring high- quality conceptual problems and discussion questions.		explicitly in the standards. Students develop conceptual understanding in the Spark Your Learning, Build Understanding, and/or Step It Out sections when introduced to new mathematical concepts. Students develop and apply conceptual understanding through approaches such as using models, using various representations, explaining reasoning, and justifying answers. During independent work, students have the opportunity to demonstrate conceptual understanding in the Check Understanding and On Your Own sections at the end of the lessons when appropriate and expected by the standards. In Module 1, Lesson 1, Build Understanding, students explain what positive numbers, negative numbers, and zero mean in certain situations (LSSM 6.NS.C.5). For example, a chart is provided with the results of three football plays and the net yards. Students answer what zero represents in this situation (no gain or loss of yards), what positive numbers mean (yards gained), and what negative numbers represent (loss of yards) (LSSM 6.NS.C.5). Module 5, Lesson 1 begins with students developing the concept and language of ratios using tape diagrams and fractions. Sample Guided Discussion for Build Understanding, Task 2 poses questions for the teacher to ask of students such as, "Does the meaning of a ratio depend on the order of the two numbers in

CRITERIA	INDICATORS OF SUPERIOR QUALITY	MEETS METRICS (YES/NO)	JUSTIFICATION/COMMENTS WITH EXAMPLES
			expressions such as 3 to 5 or the positions
			of the two numbers in a fraction such as
			%? Explain." As the unit progresses,
			students continue to develop conceptual
			understanding using graphs and tables
			(LSSM 6.RP.A.1). In Lesson 2, students
			interpret data from charts and graphs to
			determine unit rates. For example, on
			Problem 4 in the On Your Own section,
			students use a chart of total cost for
			length of stay at a hotel. Students then
			determine the unit rate per night and use
			that information to determine the cost of
			a five night stay (LSSM 6.RP.A.2). In
			Module 16, Lesson 5, On Your Own,
			Problem 4, students use a table with a
			summary of the numbers of computers
			and phones in the homes of some
			students. They use the data to determine
			what statistical question might have been
			asked, describe the distribution, and determine the best representation to
			model the data (LSSM 6.SP.A.2). In
			Module 11, Lesson 1, Graph Numerals on
			the Rational Plane, students develop
			conceptual understanding of rational
			numbers and their placement on a
			number line. In Make Connections,
			teachers provide students with grid paper.
			Students draw Quadrant 1 and label the x-
			and y-axes. Students graph the coordinate
			(5,7) and, using precise mathematical
			language, explain how the point was
			graphed. Conceptual understanding is
			built upon this prior knowledge and

CRITERIA	INDICATORS OF SUPERIOR QUALITY	MEETS METRICS (YES/NO)	JUSTIFICATION/COMMENTS WITH EXAMPLES
	Required 3b) Attention to Procedural Skill and Fluency: The materials are designed so that students attain the fluencies and procedural skills required by the content standards. Materials give attention throughout the year to individual standards that set an expectation of procedural skill and fluency. In grades K-6, materials provide repeated practice toward attainment of fluency standards. In higher grades, sufficient practice with algebraic operations is provided in order for students to have the foundation for later work in algebra.	Yes	guided practice through precise language of the coordinate plane. Exercises provide practice of naming the coordinates of given points followed by graphing points on the coordinate plane of given coordinates. Students are given three of the four points of the vertices of a rectangle in order to determine the coordinates of the fourth vertex (LSSM 6.NS.C.6a, 6.NS.C.6b, 6.NS.C.6c). Materials are designed so that students attain the fluencies and procedural skills required by the standards. Procedural skills and fluency are developed through On Your Own and practiced in More Practice/Homework where appropriate. Module 2, Lesson 1, On Your Own, Problems 7-9, students plot the opposite of given rational numbers in decimal form (LSSM 6.NS.C.6c). During More Practice/Homework, students graph the numbers given in decimal form along with their opposites. In Module 5, Lesson 5 students use a given ratio to solve additional questions related to that situation (LSSM 6.RP.A.3). During On Your Own, students work multiple problems completing ratios and finding unit rate. In Problem 7A, students complete a double number line to complete the ratio of dahlias to sunflowers. In Problem 8, students determine the unit cost per ounce for detergent found at three different stores. Module 2, Lesson 3 guides students through the process of

CRITERIA	INDICATORS OF SUPERIOR QUALITY	MEETS METRICS (YES/NO)	JUSTIFICATION/COMMENTS WITH EXAMPLES
			finding a least common multiple and greatest common factor (LSSM 6.NS.B.) Students practice this skill in the On Your Own section as they find the least common multiple of two numbers in items 15-20 and the greatest common factor of two numbers in items 21-29. In Module 8, Lessons 1-3 students write and evaluate numerical expressions using procedural skill and fluency (LSSM 6.EE.A.1). In Lesson 1, students understand and apply exponents. During More Practice/Homework students practice this procedural skill in Problem 3 where they compare two expressions that are equivalent by using the exponents to expand the numerals. For Problems 5-8, students fluently write equivalent expressions in repeated multiplication for given exponential expressions. In Module 4, students develop fluency with multi- digit decimal operations (LSSM 6.NS.B.3). Students continue to build decimal fluency in later modules as they add and subtract rational numbers, multiply and divide rational numbers, and solve real-world application problems involving the four
		Maria	operations with rational numbers.
	Required 3c) Attention to Applications: Materials are designed so that teachers and students spend sufficient time	Yes	Materials are designed so that students spend sufficient time working with engaging applications. Application
	working with engaging applications, including ample		opportunities are provided for
	practice with single-step and multi-step contextual		independent demonstration of skills and
	problems, including non-routine problems, that develop		concepts during Check Your
	the mathematics of the grade/course, afford		Understanding and On Your Own when

CRITERIA	INDICATORS OF SUPERIOR QUALITY	MEETS METRICS (YES/NO)	JUSTIFICATION/COMMENTS WITH EXAMPLES
			shown in green. What is the perimeter for the sheet cake? What is the area of the sheet cake?" (6.NS.C.8).
	Required 3d) Balance: The three aspects of rigor are not always treated together and are not always treated separately.	Yes	It is evident in the materials that the three aspects of rigor are balanced. Each lesson includes a variety of components that allow for different types of practice and focus within the course of learning. Each module begins with a lesson progression that explains how the lessons build understanding and how concepts and skills are connected. The lesson objective for each lesson reflects the language and the rigor expectations of the standards. Module 7, Lesson 1 integrates conceptual understanding and procedural skill and fluency. At the beginning of Module 7, students complete the Are You Ready? section by fluently converting fractions to decimals and decimals to fractions. In Lesson 1, Build Your Understanding, students develop conceptual understanding of a percent using a visual of the portion of 100 that each decimal represents. On Your Own, Problems 12-17, students demonstrate procedural skill and fluency by converting decimals into percentages (LSSM 6.RP.A.3c). Lastly, in Problem 4 of More Practice/Homework, students apply knowledge of percentages to answer percent questions related to: "A movie studio keeps 240 dresses in its wardrobe for historical films. Three-fifths of them can be used for movies that take place in the 1700s and 15% of them can be

CRITERIA	INDICATORS OF SUPERIOR QUALITY	MEETS METRICS (YES/NO)	JUSTIFICATION/COMMENTS WITH EXAMPLES
			used for movies in the civil war era." Module 10, Lesson 1 integrates all three components of rigor. During the lesson, students use conceptual knowledge and procedural skills to represent an equation in a table or a graph and to solve real- world problems. Build Understanding, Task 1, students use a table that shows a family's driving distance for certain times. Students explain how they know how many miles the family drives each hour. They write an equation that would model the relationship between distance and time using d and t as variables. Module 14, Lesson 1, focuses solely on conceptual understanding. In Build Understanding, Tasks 1 and 2, students build conceptual understanding of recognizing statistical questions (LSSM 6.SP.A.1). Then, in Task 3, students focus on identifying the attributes of a data set, describing the nature of an attribute, and reporting the number of observations (LSSM 6.SP.B.5a, 6.SP.B.5b).
Non-negotiable 4. FOCUS AND COHERENCE VIA PRACTICE STANDARDS: Aligned materials make meaningful and purposeful connections that promote focus and coherence by connecting practice standards with content that is emphasized in the Standards. Materials address the practice standards in a way to enrich and strengthen the focus of	Required 4a) Materials attend to the full meaning of the practice standards. Each practice standard is connected to grade/course-level content in a meaningful way and is present throughout the year in assignments, activities, and/or problems.	Yes	Materials attend to the full meaning of each practice standard. Each practice standard is connected to grade-level content and is meaningfully present throughout the materials. The math practices are identified at the unit, module, and lesson levels for both students and teachers. Each lesson overview outlines the Mathematical Practices (MP) used in the lesson. The student materials also clearly identify

CRITERIA	INDICATORS OF SUPERIOR QUALITY	MEETS METRICS (YES/NO)	JUSTIFICATION/COMMENTS WITH EXAMPLES
the content standards instead of detracting from them.			when Mathematical Practices are being utilized. Module 5, Lesson 3 notes that students reason abstractly and quantitatively (MP.2) and look for and make use of structure (MP.7). In On Your Own, Problem 3, Part D, "MP Reason" is labeled at the start of the problem as an indication to the student that they will engage with MP.2. In the problem, "students use ratio reasoning to determine how many total sprints and total laps Megan needs to run to meet the ratio that her coach wanted" (LSSM 6.RP.A.3d). In Module 10, Lesson 1, Task 3, teachers encourage students to use a table to determine the number of eggs per carton and identify the dependent and independent variables (MP.5). The task itself gives students a chart that shows the number of cartons vs the number of eggs. Some of the values are already given, and students are asked to fill in the missing values using the equation n = 12c. In Module 14, Lesson 2, Step It Out, students consider the structure (MP.7) of the histogram while analyzing data (LSSM 6.SP.B.4).
	Required 4b) Materials provide sufficient opportunities for students to construct viable arguments and critique the arguments of others concerning key grade/course-level mathematics that is detailed in the content standards (cf. MP.3). Materials engage students in problem solving as a form of argument, attending thoroughly to places in	Yes	Materials provide sufficient opportunities for students to construct viable arguments and critique the arguments of others concerning key course-level mathematics that is detailed in the content standards. Lessons include Turn and Talk as a strategy to get students to verbally construct viable arguments and critique the reasoning of

CRITERIA	INDICATORS OF SUPERIOR QUALITY	MEETS METRICS (YES/NO)	JUSTIFICATION/COMMENTS WITH EXAMPLES
	the standards that explicitly set expectations for multi-		their classmates. Integrating Language
	step problems.		Routines Into Instruction Cards for Grades
			6-8 teachers provides the routine of
			Critique, Correct and Clarify. During these
			exercises, teachers provide students with
			a piece of information that is not their
			own to analyze and critique. Another
			routine utilized in the materials includes
			Stronger and Clearer Each Time. Students
			construct arguments and defend their
			mathematical ideas. In Module 2, Lesson
			3, students compare fractions and
			decimals to correct other students' errors.
			Problem 9 states, "Ryan is making biscuits.
			The recipe calls for 0.25 quart of milk and
			2.5 cups of flour. He has ⅓ quart of milk
			and 9/4 cups of flour. Ryan makes the
			recipe with the milk and flour that he has.
			Explain his error." Students justify their
			reasoning and critique the work of others
			in many tasks and practice problems. In
			Module 12, Lesson 2, Problem 13,
			students look at two unlike triangles with
			a base of 6 inches for both. The problem
			states that a student determined that the
			area of the first triangle is less because it is
			more narrow. Another student believes
			that the two triangles have equal areas.
			Students determine who is correct and
			why. Module 16, Lesson 1 includes a
			"Construct Arguments" question. Students
			use a dot plot that shows the number of
			hours students studied in a week.
			Students make a statement to describe
			the overall pattern of the data and to use

CRITERIA	INDICATORS OF SUPERIOR QUALITY	MEETS METRICS (YES/NO)	JUSTIFICATION/COMMENTS WITH EXAMPLES
			clusters, gaps, and/or peaks to support their statement.
	Required 4c) Materials explicitly attend to the specialized language of mathematics.	Yes	
			Module 3, Lesson 2 Planning provides Review Vocabulary as denominator and

CRITERIA	INDICATORS OF SUPERIOR QUALITY	MEETS METRICS (YES/NO)	JUSTIFICATION/COMMENTS WITH EXAMPLES
			numerator and New Vocabulary as multiplicative inverse and reciprocal. Throughout each lesson, teacher prompts help make connections to vocabulary. These prompts tell teachers how to incorporate vocabulary into the practice problems. In Module 5, Lesson 2, Build Understanding, Task 1, Part E, students use vocabulary words to complete a statement, "You can multiply both terms of a ratio by the same number to find an equivalent ratio. So, equivalent ratios have a multiplicative/additive relationship." In Module 8, Lesson 1, Build Understanding, students complete a chart that shows repeated multiplication. In the Connect to Vocabulary, teachers introduce the term base as the number that is being repeatedly used as a factor and exponent as the number that indicates how many times the base is used as a factor. These terms are also given in the student materials in Connect to Vocabulary alongside Build Understanding.
	4d) There are teacher-directed materials that explain the role of the practice standards in the classroom and in students' mathematical development.	Yes	Materials include teacher-directed materials that explain the role of the practice standards in the classroom and in students' mathematical development. Each lesson overview in the teacher's edition provides a list of the Mathematical Practice Standards (MP) that are addressed in each lesson. Throughout each lesson, the manner in which the practices are addressed and how to support students in developing the

CRITERIA	INDICATORS OF SUPERIOR QUALITY	MEETS METRICS (YES/NO)	JUSTIFICATION/COMMENTS WITH EXAMPLES
		(YES/NO)	practices is provided in the teacher notes. In the teacher edition, the lessons are broken into tasks which indicate the math practice that will be utilized during the task. Additional support is provided to help teachers support students' development of the practices and include Sample Guided Questions and possible student explanations that focus on the use of the identified practice. Professional Learning notes are provided for teachers at the start of the lessons, some of which include guidance for using mathematical practices. In Module 5, Lesson 1, students utilize MP.2 when introduced to tape diagrams. In Task 1, students use a tape diagram to represent the ratio of black kittens to orange kittens in a litter. Students use this tape diagram to write a comparison starting with the words "For every" Guidance is provided for teachers to encourage students to make sense of the quantities and what they represent in the given situation. Module 9, Lesson 3, Professional Learning explains how and why MP.2 is important when students multiply and divide equations to solve
			problems. During the Step It Out portion of the lesson, the materials include teacher directives to make sure they are
			highlighting the mathematical practice where it is best located in the lesson. In Module 14, Lesson 2, Task 3, students use
			tools strategically, such as dot plots, to analyze data. Sample Guided Discussion

CRITERIA	INDICATORS OF SUPERIOR QUALITY	MEETS METRICS (YES/NO)	JUSTIFICATION/COMMENTS WITH EXAMPLES
			questions include "How does the dot plot show the number of students who responded to the question about drinking water?" "How is the dot plot more useful than the list of numbers?" and "In Part E, how did you calculate the percentage?"
Section II: Additional Alignment (Criteria and Indicators of Superior Quality		
5. ALIGNMENT CRITERIA FOR STANDARDS FOR MATHEMATICAL CONTENT:	Required 5a) Materials provide all students extensive work with grade/course-level problems.		See EdReports for more information.
Materials foster focus and coherence by linking topics (across domains and clusters) and across grades/courses by staying consistent with the progressions in the Standards.	 Required 5b) Materials relate grade/course-level concepts explicitly to prior knowledge from earlier grades and courses. The materials are designed so that prior knowledge is extended to accommodate the new knowledge, building to core instruction, on grade/course-level work. Lessons are appropriately structured and scaffolded to support student mastery. Required 5c) There is variety in what students produce. For example, students are asked to produce answers and solutions, but also, in a grade/course-appropriate way, arguments and explanations, diagrams, mathematical models, etc. 		
	5d) Support for English Language Learners and other special populations is provided. The language in which problems are posed is not an obstacle to understanding the content, and if it is, additional supports (suggestions for modifications, "vocabulary to preview", etc.,) are included.		

CRITERIA	INDICATORS OF SUPERIOR QUALITY	MEETS METRICS (YES/NO)	JUSTIFICATION/COMMENTS WITH EXAMPLES
6. QUALITY OF ASSESSMENTS:	Required		
Materials offer assessment	6a) Multiple assessment opportunities are embedded		
opportunities that genuinely	into content materials and measure student mastery of		
measure progress and elicit direct, observable evidence of the degree	standards that reflect the balance of the standards as presented in materials.		
to which students can			
independently demonstrate the	Required		
assessed grade-specific Louisiana	6b) Assessment items include a combination of tasks		
Student Standards for	that require students to demonstrate conceptual understanding, demonstrate procedural skill and		
Mathematics.	fluency, and apply mathematical reasoning and		
	modeling in real world context. Assessment items		
Yes No	require students to produce answers and solutions,		
	arguments, explanations, and models, in a grade/course-		
	appropriate way.		
	6c) Scoring guidelines and rubrics align to standards,		
	incorporate criteria that are specific, observable, and		
	measurable, and provide sufficient guidance for		
	interpreting student performance, misconceptions, and		
	targeted support to engage in core instruction.		
	6d) Materials provide 2-3 comprehensive assessments		
	(interims/benchmarks) that measure student learning up		
7. ADDITIONAL INDICATORS OF	to the point of administration. Required		
QUALITY:	7a) The content can be reasonably completed within a		
Materials are well organized and	regular school year and the pacing of content allows for		
provide teacher guidance for units	maximum student understanding. The materials provide		
and lessons.	guidance about the amount of time a task might		
	reasonably take.		
Materials provide timely supports	Required		
to target specific skills/concepts to	7b) The materials are easy to use and well organized		
address students' unfinished	for students and teachers. Teacher editions are concise		
learning in order to access grade-	and easy to manage with clear connections between		
level work.	teacher resources. Guidance is provided for lesson		
	planning and instructional delivery, lesson flow,		

CRITERIA	INDICATORS OF SUPERIOR QUALITY	MEETS METRICS (YES/NO)	JUSTIFICATION/COMMENTS WITH EXAMPLES
Yes No	questions to help prompt student thinking, and expected student outcomes.Required7c) Materials include unit and lesson study tools for teachers, including, but not limited to, an explanation of the mathematics of each unit and mathematical point of each lesson as it relates to the organizing concepts of the unit and discussion on student ways of thinking and anticipating a variety of student responses.7d) Materials identify prerequisite skills and concepts	Yes	Materials identify prerequisite skills and
	for the major work of the grade/course, connected to the current on-grade/course-level work.		concepts for the major work of the grade. The beginning of each module includes a Mathematical Progressions chart, which provides a basic outline of Prior Learning, Current Development, and Future Connections. While the Prior Learning section does not indicate the specific standards, it does provide the language of the standards that serve as prerequisite skills and concepts for the current learning. In Module 2, students write, interpret, and explain statements of order for rational numbers in real-world context and find greatest common factors and least common multiples. Prerequisite skills and concepts listed in the Mathematical Progressions chart include the following: compare decimals, find and use equivalent fractions, and find factors and multiples. This is further broken down at the lesson level. For example, in Lesson 1, students use number line diagrams to graph rational numbers, understand that absolute value is a number's distance from 0 on the number line, and distinguish

CRITERIA	INDICATORS OF SUPERIOR QUALITY	MEETS METRICS (YES/NO)	JUSTIFICATION/COMMENTS WITH EXAMPLES
			between comparisons of absolute value and statements about order. Prerequisite skills and concepts include the following: understand that positive and negative integers are used together to describe quantities having opposite directions or values and read, write, and compare decimals to thousandths. In addition, the Are You Ready Diagnostic assesses prior skills needed to access the grade-level content of the lesson and provides an explanation on how each skill on the diagnostic connects to a current development skill is given, such as "Compare Fractions students' prior knowledge will help them connect to new concepts where they will compare and order rational numbers in real-world situations."
	7e) Materials provide guidance to help teachers identify students who need prerequisite work to engage successfully in core instruction, on-grade/course-level work.	Yes	Materials provide guidance to help teachers identify students who need prerequisite work to engage successfully in core instruction, on-grade-level work. Each module begins with an interactive Are You Ready assessment that helps diagnose prerequisite mastery, identify intervention needs, and provide a framework to set up or modify leveled groups. Once the students take the Digital Are You Ready assessment, reports are provided that include proficiency by standards and include an item analysis. The assessments are categorized based on skills and/or concepts. For each concept/skill, teacher guidance outlines

CRITERIA	INDICATORS OF SUPERIOR QUALITY	MEETS METRICS (YES/NO)	JUSTIFICATION/COMMENTS WITH EXAMPLES
			the prerequisite skills being assessed and explains why these prerequisite skills are required to access on-grade-level content. Additionally, an accompanying scoring guide provides data-driven intervention suggestions for students and is aligned with each section of the assessment.
	7f) Materials provide targeted, aligned, prerequisite work for the major work of the grade/course, directly connected to specific lessons and units in the curriculum.	Yes	Materials provide targeted, aligned, prerequisite work for the major work of the grade, directly connected to specific lessons and units in the curriculum. The Are You Ready? Diagnostic Assessments are broken into sections by Concept/Skill. A Data-Driven Intervention box is broken down by the same Concept/Skills as the assessment and provides prior learning lessons as well as intervention lessons that can be used to address the unfinished learning for that particular Concept/Skill. In addition, Prior Learning listed in the Mathematical Progressions Chart identifies previous lessons from earlier in the grade level and/or lessons from previous grade levels to use to address unfinished learning. For example, the Module 8 Are You Ready? Diagnostic Assessment assesses students' ability to write and interpret numerical expressions and to evaluate simple numerical expressions. For students who need prerequisite work for writing and interpreting numerical expressions, the Data-Driven Intervention box suggests that the teacher use Tier 3, Skill 2 Intervention as well as reteach Grade 5,

CRITERIA	INDICATORS OF SUPERIOR QUALITY	MEETS METRICS (YES/NO)	JUSTIFICATION/COMMENTS WITH EXAMPLES	
			Lessons 4.1 and 4.2. For students who need prerequisite work for evaluating simple numerical expressions, the Data- Driven Intervention box suggests that teachers use Tier 2 Skill 3 and reteach Grade 5, Lessons 4.3.	
	7g) Materials provide clear guidance and support for teachers about the structures that allow students to appropriately address unfinished learning using prerequisite work.		See EdReports for more information.	
FINAL EVALUATION Tier 1 ratings receive a "Yes" for all Non-negotiable Criteria and a "Yes" for each of the Additional Criteria of Superior Quality. Tier 2 ratings receive a "Yes" for all Non-negotiable Criteria, but at least one "No" for the Additional Criteria of Superior Quality. Tier 3 ratings receive a "No" for at least one of the Non-negotiable Criteria. Compile the results for Sections I and II to make a final decision for the material under review.				
Section	Criteria	Yes/No	Final Justification/Comments	
I: Non-negotiable Criteria of	1. Focus on Major Work	Yes	Materials devote a larger majority of time to the major work of the grade. Materials spend minimal time on content outside of the appropriate grade level. In assessment materials, assessment components do not make students/teachers responsible for any topics before the grade in which they are introduced.	
Superior Quality ⁵	2. Consistent, Coherent Content	Yes	Materials connect supporting content to major content in meaningful ways so that focus and coherence are enhanced throughout the year. Materials include problems and activities that connect two or more clusters in a domain and/or two or more domains in the grade level where	

⁵ Must score a "Yes" for all Non-negotiable Criteria to receive a Tier 1 or Tier 2 rating.

CRITERIA	INDICATORS OF SUPERIOR QUALITY	MEETS METRICS (YES/NO)	JUSTIFICATION/COMMENTS WITH EXAMPLES
		Yes	these connections are natural and important. Materials develop conceptual understanding of key mathematical concepts, especially where called for explicitly in the standards. Materials are
	3. Rigor and Balance		designed so that students attain the fluencies and procedural skills required by the standards. Materials are designed so that students spend sufficient time working with engaging applications for Kindergarten. It is evident in the materials that the three aspects of rigor are not always treated together and are not always treated separately.
	4. Focus and Coherence via Practice Standards	Yes	Materials attend to the full meaning of each practice standard. Each practice standard is connected to grade-level content and is meaningfully present throughout the materials. Materials provide sufficient opportunities for students to construct viable arguments and critique the arguments of others concerning key course-level mathematics that is detailed in the content standards. Materials explicitly attend to the specialized language of mathematics. Materials include teacher-directed materials that explain the role of the practice standards in the classroom and in students' mathematical development.
II: Additional Alignment Criteria and Indicators of Superior Quality ⁶	5. Alignment Criteria for Standards for Mathematical Content		See EdReports for more information.

⁶ Must score a "Yes" for all Additional Criteria of Superior Quality to receive a Tier 1 rating.

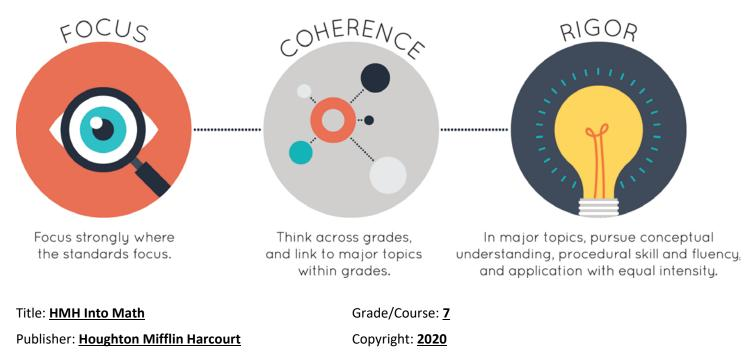
CRITERIA	INDICATORS OF SUPERIOR QUALITY	MEETS METRICS (YES/NO)	JUSTIFICATION/COMMENTS WITH EXAMPLES
	6. Quality of Assessments		See EdReports for more information.
	7. Additional Indicators of Quality		Materials identify prerequisite skills and concepts for the major work of the grade. Materials provide guidance to help teachers identify students who need prerequisite work to engage successfully in core instruction, on-grade-level work. Materials provide targeted, aligned, prerequisite work for the major work of the grade, directly connected to specific lessons and units in the curriculum.
			See EdReports for more information.
FINAL DECISION FOR THIS MATERIAL: Tier 1, Exemplifies quality			





Qualified for Abbreviated Review¹

Strong mathematics instruction contains the following elements:



Overall Rating: Tier 1, Exemplifies quality

Tier 1, Tier 2, Tier 3 Elements of this review:

STRONG	WEAK
1. Focus on Major Work (Non-negotiable)	
2. Consistent, Coherent Content (Non-negotiable)	
3. Rigor and Balance (Non-negotiable)	
4. Focus and Coherence via Practice Standards	
(Non-negotiable)	
5. Alignment Criteria for Standards for	
Mathematical Content	
6. Alignment Criteria for Standards for	
Mathematical Practice	
7. Indicators of Quality	

¹ Abbreviated Reviews are conducted in K-12 ELA and K-12 Math for submissions that **Meet Expectations** for Gateways 1 and Gateway 2 through EdReports. Reviewers considered these reports as they reviewed materials for alignment to Louisiana state standards and quality Non-negotiable indicators. See the full EdReports review at <u>https://www.edreports.org/reports/overview/hmh-into-math-2020</u>.





To evaluate instructional materials for alignment with the standards and determine tiered rating, begin with **Section I: Non-negotiable Criteria**.

- Review the **required**² Indicators of Superior Quality for each **Non-negotiable** criterion.
- If there is a "Yes" for all **required** Indicators of Superior Quality, materials receive a "Yes" for that **Nonnegotiable** Criterion.
- If there is a "No" for any of the **required** Indicators of Superior Quality, materials receive a "No" for that **Non-negotiable** Criterion.
- Materials must meet **Non-negotiable** Criterion 1 and 2 for the review to continue to **Non-negotiable** Criteria 3 and 4. Materials must meet all of the **Non-negotiable** Criteria 1-4 in order for the review to continue to Section II.
- If materials receive a "No" for any **Non-negotiable** Criterion, a rating of Tier 3 is assigned, and the review does not continue.

If all Non-negotiable Criteria are met, then continue to Section II: Additional Criteria of Superior Quality.

- Review the **required** Indicators of Superior Quality for each criterion.
- If there is a "Yes" for all **required** Indicators of Superior Quality, then the materials receive a "Yes" for the additional criteria.
- If there is a "No" for any **required** Indicator of Superior Quality, then the materials receive a "No" for the additional criteria.

Tier 1 ratings receive a "Yes" for all Non-negotiable Criteria and a "Yes" for each of the Additional Criteria of Superior Quality.

Tier 2 ratings receive a "Yes" for all Non-negotiable Criteria, but at least one "No" for the Additional Criteria of Superior Quality.

Tier 3 ratings receive a "No" for at least one of the Non-negotiable Criteria.

² **Required Indicators of Superior Quality** are labeled "**Required**" and shaded yellow. Remaining indicators that are shaded white are included to provide additional information to aid in material selection and do not affect tiered rating.

CRITERIA	INDICATORS OF SUPERIOR QUALITY	MEETS METRICS (YES/NO)	JUSTIFICATION/COMMENTS WITH EXAMPLES
-	of Superior Quality: Materials must meet Non-negotia Naterials must meet all of the Non-negotiable Criteria 1		
Non-negotiable 1. FOCUS ON MAJOR WORK ³ : Students and teachers using the materials as designed devote the large majority ⁴ of time to the major work of the grade/course. Yes No	Required 1a) Materials devote the majority of class time to the major work of each grade/course. Required 1b) Instructional materials, including assessments, spend minimal time on content outside of the appropriate grade/course during core math instruction. Content beyond grade/course-level should be clearly labeled as optional.	Yes	Materials devote a large majority of time to the major work of the grade. Of the 59 lessons, 80% are spent on major work of the grade. Specifically, 64% of lessons are spent on major standards, 15% of lessons are spent on a combination of major standards and supporting/additional standards, and 20% of lessons are spent on supporting or additional standards. Materials spend minimal time on content outside of the appropriate grade level. In assessment materials, assessment components do not make students/teachers responsible for any topics before the grade in which they are introduced. The introduction for each module includes a progression of standards that includes prior learning, present development, and future connections. Each lesson introduction includes a similar mathematical progression chart with standards specific to that lesson and what order is to be followed. Assessments for each module only include grade-level standards. Each module begins an Are You Ready? section that prepares students for accessing grade-level content. In addition, each

³ For more on the major work of the grade, see Focus by Grade Level. ⁴ The materials should devote at least 65% and up to approximately 85% of class time to the major work of the grade with Grades K–2 nearer the upper end of that range, i.e., 85%.

CRITERIA	INDICATORS OF SUPERIOR QUALITY	MEETS METRICS (YES/NO)	JUSTIFICATION/COMMENTS WITH EXAMPLES
			lesson begins with a Warm-Up section that reviews prior learning so that students can activate prior knowledge and extend this understanding to grade-level content in the lesson. For example, in Module 3, Lesson 1, Spark Your Learning, students determine a man's account balance after a series of events in which he earns and spends money (LSSM 6.NS.C.5). The lesson progresses to build on this knowledge by modeling addition and subtraction of rational numbers on horizontal and vertical number lines (LSSM 7.NS.A.1). Module 11 begins by extending students' knowledge of representing 3- dimensional shapes using nets (LSSM 6.G.A.4). In this module, students build off this foundational knowledge to derive and apply the surface area formulas of cubes and right prisms (LSSM 7.G.B.6). Core instruction focuses on grade-level content. For example, in Module 3, Lesson 2 students add or subtract negative integers on a number line (LSSM 7.NS.A.1b). In Module 7, Lesson 1, students use expressions to represent real-world situations (LSSM 7.EE.A.2). For example, students write an expression to represent
			the total charges of an electrician using the variable, h, to represent the number of hours the electrician works.
Non-negotiable	Required	Yes	Materials connect supporting content to
2. CONSISTENT, COHERENT	2a) Materials connect supporting content to major		major content in meaningful ways so that
CONTENT	content in meaningful ways so that focus and coherence are enhanced throughout the year.		focus and coherence are enhanced throughout the year. Lessons addressing

CRITERIA	INDICATORS OF SUPERIOR QUALITY	MEETS METRICS (YES/NO)	JUSTIFICATION/COMMENTS WITH EXAMPLES
Each course's instructional materials are coherent and consistent with the content in the Standards.			major work precede lessons that address supporting work, allowing the major work of the grade to be applied and/or reinforced while students study the supporting work of the grade. Supporting standards can be found in Modules 12, 14, and 15 after students have built a strong foundation of major standards providing the opportunity for students to apply major work of the grade. For example, throughout Modules 14 and 15, supporting standards are connected to major standards to help students understand probability. In Module 14, Lesson 4, students "use experimental probability and proportional reasoning to make predictions about real-world scenarios." During Step it Out, students learn the new term proportion. Throughout Problem 1 of the activity, connections are made back to ratios and proportional relationships from Module (major LSSM 7.RP.A.3). During Problem 2, two methods are demonstrated on how to use a total number of responses out of a hundred to determine a reasonable amount for a given population (supporting LSSM 7.SP.C.6). Students complete the remaining problems by writing and solving equations to estimate a total population when given a percent of a sample population (major LSSM 7.EE.B.3). In Module 15, Lesson 4, students draw on their understanding of proportional relationships from Modules 1 and 2 to

CRITERIA	INDICATORS OF SUPERIOR QUALITY	MEETS METRICS (YES/NO)	JUSTIFICATION/COMMENTS WITH EXAMPLES
			design and perform simple experiments to test the probability of simple and compound events (major LSSM 7.RP.A.3, supporting LSSM 7.SP.C.8c). In Check Your Understanding, Problem 11, students use the information that the batting average of 0.600 for a softball player means 60% to "design a simulation using slips of paper and a box to find the experimental probability of Allie getting a hit at least 2 out of 5 times."
	Required 2b) Materials include problems and activities that serve to connect two or more clusters in a domain, or two or more domains in a grade/course, in cases where these connections are natural and important.	Yes	Materials include problems and activities that connect two or more clusters in a domain and/or two or more domains in the grade level where these connections are natural and important. Module 1, Lesson 6 connects the Ratios and Proportional Relationships (RP) and Geometry (G) domains. During the lesson, students use proportional reasoning (LSSM 7.RP.A.1) and a given scale to create scale drawings (LSSM 7.G.A.1). In On Your Own, Problem 6 students solve a problem using a grid in which 1 unit is equal to 1 foot. Students draw a scale drawing of a mural that is being painted inside a building to replicate the 15-feet by 45-feet mural on the outside of a building. Module 10 connects the Geometry (G) and Expressions and Equations (EE) domains as students analyze figures to find circumference and area (LSSM 7.G.B.4, 7.EE.B.3). In Lessons 1 and 2, students focus on deriving and applying formulas for circumference and

CRITERIA	INDICATORS OF SUPERIOR QUALITY	MEETS METRICS (YES/NO)	JUSTIFICATION/COMMENTS WITH EXAMPLES
Non-negotiable 3. RIGOR AND BALANCE: Each grade's instructional materials reflect the balances in the Standards and help students meet the Standards' rigorous expectations, by helping students develop conceptual understanding, procedural skill and fluency, and application.	Required 3a) Attention to Conceptual Understanding: Materials develop conceptual understanding of key mathematical concepts, especially where called for explicitly in specific content standards or cluster headings by featuring high- quality conceptual problems and discussion questions.	Yes	the area of a circle. In Lesson 1, Check Your Understanding, Problem 2, students use the radius of a semicircle window, twenty-two sevenths, to determine the distance around the window and explain how they derived this answer. Their explanation requires the use of the formula for area. Module 11 also connects the Geometry (G) and Expressions and Equations (EE) domains as students solve real-life mathematical problems involving surface area. In Lesson 2, Build Your Understanding, students solve a real-life problem (LSSM 7.EE.B.3) for the surface area of a toy chest involving addition of the areas of rectangles that make up the box (LSSM 7.G.B.6). Materials develop conceptual understanding of key mathematical concepts, especially where called for explicitly in the standards. Students develop conceptual understanding in the Spark Your Learning, Build Understanding, and/or Step It Out sections when introduced to new mathematical concepts. Students develop and apply conceptual understanding through approaches such as using models, using various representations, explaining
			reasoning, and justifying answers. During independent work, students have the opportunity to demonstrate conceptual understanding in the Check Understanding
			and On Your Own sections at the end of the lessons when appropriate and

CRITERIA	INDICATORS OF SUPERIOR QUALITY	MEETS METRICS (YES/NO)	JUSTIFICATION/COMMENTS WITH EXAMPLES
			expected by the standards. Module 5
			focuses on multiplication and division of
			rational numbers. In Lesson 1, Build
			Understanding, students use a vertical
			number line to build conceptual
			understanding of multiplying negative
			integers by adding groups of (-15).
			Students use their written expression to
			create a multiplication expression to
			represent the same situation. Students
			use a chart with the properties of
			operations to create the rules for
			multiplication with rational numbers
			(LSSM 7.NS.A.2a, 7.NS.A.2c). Students use
			these rules to solve for the products of
			two rational numbers with the same and
			opposite signs. Further understanding is
			developed as students complete related
			division equations when given
			multiplication equations (LSSM 7.NS.A.2b,
			7.NS.A.2c). During On Your Own, students
			demonstrate their understanding through
			modeling multiplication and division and
			using repeated reasoning to solve
			equations. During Lesson 3, students write
			fractions as decimals (LSSM 7.NS.A.2d).
			Spark Your Learning provides an
			opportunity for students to convert a fraction with the denominator of 6 into a
			fraction with the denominator of 6 into a fraction with a denominator of 10 in order
			to weigh an item on a scale that the
			weight is displayed as a decimal. Students
			may use a number line to make the
			connection to tenths. During Build
			Understanding, students explore dividing

CRITERIA	INDICATORS OF SUPERIOR QUALITY	MEETS METRICS (YES/NO)	JUSTIFICATION/COMMENTS WITH EXAMPLES
			the numerator of a fraction by the
			denominator in order to create a rational
			numeral in decimal form. Through the
			process of long division, students develop
			the concept that a/b is equal to a divided
			by b. Practice continues through Step it
			Out during which students are given that
			every quotient of integers is a rational
			number. On Your Own provides the
			opportunity for students to demonstrate
			their understanding of converting a
			rational number represented as a fraction
			into a decimal. In Module 7, students
			solve problems using expressions and
			equations (LSSM 7.EE.A.2). In Lesson 1,
			students write linear expressions in
			different forms for situations. The teacher
			materials provide suggested questions to
			help develop student understanding such
			as, "How do you know Henry will be
			charged \$89.95 only once?" In the same
			lesson, On Your Own, Problem 4, students
			use the sale price of a shirt to represent
			the cost of the shirts in two different
			ways. In Lesson 5, students demonstrate
			their understanding of solving equations
			using angle measurement. Using the visual
			of two unknown angles creating 90
			degrees or 180 degrees, students develop
			a conceptual understanding of how two or
			more parts in an equation can create the
			given amount. On Your Own, Problem 8
			provides an expression of angles, as well
			as a visual of two rockets and expressions
			that represent the angle measurement

CRITERIA	INDICATORS OF SUPERIOR QUALITY	MEETS METRICS (YES/NO)	JUSTIFICATION/COMMENTS WITH EXAMPLES
	Required 3b) Attention to Procedural Skill and Fluency: The materials are designed so that students attain the fluencies and procedural skills required by the content standards. Materials give attention throughout the year to individual standards that set an expectation of procedural skill and fluency. In grades K-6, materials provide repeated practice toward attainment of fluency standards. In higher grades, sufficient practice with algebraic operations is provided in order for students to have the foundation for later work in algebra.	Yes	created when they launch. Students create an equation to set the sum of the two unknown angles equivalent to 90 degrees, solve for x, and substitute the value into the given expression to find the angle measurement (7.EE.B.4b). Materials are designed so that students attain the fluencies and procedural skills required by the standards. Procedural skills and fluency are developed through On Your Own and practiced in More Practice/Homework where appropriate. LSSM 7.RP.A.3 requires students to use proportional relationships to solve multi- step ratio and percent problems. In Module 2, Lesson 2, students solve problems involving markups and discounts. The lesson begins with Step It Out. Students fill in the numbers to complete examples of markups and discounts. In Task 2, students are presented with a problem in which someone buys jewelry for \$8 and sells it with a 125% markup. Students continue building procedural skills by filling in the blanks of equations to understand markups, markdowns, and discounts. During Check Understanding, students must solve (LSSM 7.RP.A.3). Module 3, Lessons 1-3 align with LSSM 7.N.S.A.1. In Lesson 1, students start off by adding and subtracting a positive number on a number line. Practice on a number line continues through the three lessons. In
			order to complete More Practice Problem

CRITERIA	INDICATORS OF SUPERIOR QUALITY	MEETS METRICS (YES/NO)	JUSTIFICATION/COMMENTS WITH EXAMPLES
			4 in Lesson 3, students work without a given number line. Students give the location on a number line that they must visualize or draw themselves. The objective of Module 4, Lesson 4 is to identify and write expressions to represent multi-step addition and subtraction problems (LSSM 7.NS.A.1d). During On Your Own, students use structure and repeated reasoning to solidify the procedural skills of adding and subtracting rational numbers. Students practice their fluency when evaluating expressions with addition and subtraction of positive and negative rational numbers on items 6-11, 17-24, and 29-36. More Practice/Homework provides additional fluency practice on Problems 5-14 when students continue to evaluate expressions.
	Required 3c) Attention to Applications: Materials are designed so that teachers and students spend sufficient time working with engaging applications, including ample practice with single-step and multi-step contextual problems, including non-routine problems, that develop the mathematics of the grade/course, afford opportunities for practice, and engage students in problem solving. The problems attend thoroughly to those places in the content standards where expectations for multi-step and real-world problems are explicit.	Yes	Materials are designed so that students spend sufficient time working with engaging applications. Application opportunities are provided for independent demonstration of skills and concepts during Check Your Understanding and On Your Own when appropriate. Additionally, More Practice and Homework provide additional application problems for students to demonstrate mathematics in a variety of contexts. Application is embedded throughout the materials in various areas of the lessons. For example, in Module 6, Lesson 2, Check Your Understanding, Problem 1, students solve a problem using

CRITERIA	INDICATORS OF SUPERIOR QUALITY	MEETS METRICS (YES/NO)	JUSTIFICATION/COMMENTS WITH EXAMPLES
			the following information: "The soccer
			club held a spaghetti dinner. They sold 39
			child tickets for \$3.75 each and 27 adult
			tickets for \$5.95 each. The amount for 11
			child tickets was refunded." Students first
			estimate the total dollar amount of the tickets sold and determine if their
			estimate is over or under the actual
			amount (LSSM 7.EE.B.3). Module 11,
			Lessons 2 and 3 address LSSM 7.G.B.6. In
			Lesson 2, Step It Out, students find the
			surface area of a water bottle in the
			following problem: "A foundation has the
			water bottles shown as giveaways for its
			annual fundraiser. What is the
			approximate surface area of the water
			bottle, treating the top surface as a flat
			and ignoring the spouts?" A picture is
			provided with the given dimensions. In
			Module 15, Lesson 4, students design and
			use a simulation to generate frequencies
			for compound events (LSSM 7.SP.C.8c). On
			Problem 4 of On Your Own, students solve
			a series of experimental probability
			questions with the given information: "At
			a new restaurant, 10% of the customers
			selected at random get a \$5 coupon with
			their bill. Sasha wants to use a simulation
			to find the experimental probability that
			the second customer of the day gets a
			coupon with the bill. She uses a calculator
			to generate random numbers from 0-10.
			The number 1 represents a customer
			receiving a coupon and the numbers 2-10
			represent a customer not receiving a

Required 3d) Balance: The three aspects of rigor are not always treated together and are not always treated separately.YesIt is evident in the materials that the three aspects of rigor are balanced. Each lesson includes a variety of components that allow for different types of practice and focus within the course of learning. Each module begins with a lesson progression that explains how the lessons build understanding and how concepts and skills are connected. The lesson objective for each lesson reflects the language and the rigor expectations of the standards. Module 1, Lesson 1 focuses on exploring relationships presented in tables, diagrams, and verbal descriptions to gain an understanding of the different representations of a constant unit rate (LSSM 7.RP.A.2b). During Build Your Understanding, students describe pattern they see in a given table. Students apply	CRITERIA	INDICATORS OF SUPERIOR QUALITY	MEETS METRICS (YES/NO)	JUSTIFICATION/COMMENTS WITH EXAMPLES
3d) Balance: The three aspects of rigor are not always treated together and are not always treated separately.aspects of rigor are balanced. Each lessor includes a variety of components that allow for different types of practice and focus within the course of learning. Each module begins with a lesson progression that explains how the lessons build 				coupon. The results of her simulation are shown below in the table."
learned about constant rate to determined unit rate and whether a given situation has a unit rate. In Module 4, Lesson 3, students apply conceptual understanding and procedural skills to compute the sum and differences of rational numbers in real-world problems (LSSM 7.NS.A.1, 7.NS.A.1b, 7.NS.A.3). In Task 3, students use a starting temperature and a sequence of temperature increases and		3d) Balance: The three aspects of rigor are not always	Yes	shown below in the table." It is evident in the materials that the three aspects of rigor are balanced. Each lesson includes a variety of components that allow for different types of practice and focus within the course of learning. Each module begins with a lesson progression that explains how the lessons build understanding and how concepts and skills are connected. The lesson objective for each lesson reflects the language and the rigor expectations of the standards. Module 1, Lesson 1 focuses on exploring relationships presented in tables, diagrams, and verbal descriptions to gain an understanding of the different representations of a constant unit rate (LSSM 7.RP.A.2b). During Build Your Understanding, students describe patterns they see in a given table. Students apply the concepts and skills they have just learned about constant rate to determine unit rate and whether a given situation has a unit rate. In Module 4, Lesson 3, students apply conceptual understanding and procedural skills to compute the sums and differences of rational numbers in real-world problems (LSSM 7.NS.A.1, 7.NS.A.1b, 7.NS.A.3). In Task 3, students use a starting temperature and a sequence of temperature increases and decreases to solve a problem. Using their

CRITERIA	INDICATORS OF SUPERIOR QUALITY	MEETS METRICS (YES/NO)	JUSTIFICATION/COMMENTS WITH EXAMPLES
			equations to determine the amount of increase or decrease. In Module 7, Lesson 1, Build Understanding, students "use linear expressions to represent a quantity in three different ways" (LSSM 7.EE.A.2). Given real-world scenarios, students identify the unknown value and assign a variable to represent the unknown. Using the variable, students write expressions to represent the problem.
Non-negotiable 4. FOCUS AND COHERENCE VIA PRACTICE STANDARDS: Aligned materials make meaningful and purposeful connections that promote focus and coherence by connecting practice standards with content that is emphasized in the Standards. Materials address the practice standards in a way to enrich and strengthen the focus of the content standards instead of detracting from them. Yes No	Required 4a) Materials attend to the full meaning of the practice standards. Each practice standard is connected to grade/course-level content in a meaningful way and is present throughout the year in assignments, activities, and/or problems.	Yes	Materials attend to the full meaning of each practice standard. Each practice standard is connected to grade-level content and is meaningfully present throughout the materials. The math practices are identified at the unit, module, and lesson levels for both students and teachers. Each lesson overview outlines the Mathematical Practices (MP) used in the lesson. The student materials also clearly identify when Mathematical Practices are being utilized. For example, in Module 8, Lesson 2, students model with mathematics (MP.4). In Task 1, students model a given situation using a two-step inequality. Teachers encourage students to think about the relationships between given and unknown quantities as they model this situation (LSSM 7.EE.B.4). Three guided questions are also given in Module 9, Lesson 1, Build Your Understanding, Task 1, students use a compass to draw their circles (MP.5) and can use a straightedge to draw the sides of their triangle (LSSM

CRITERIA	INDICATORS OF SUPERIOR QUALITY	MEETS METRICS (YES/NO)	JUSTIFICATION/COMMENTS WITH EXAMPLES
	Required 4b) Materials provide sufficient opportunities for students to construct viable arguments and critique the arguments of others concerning key grade/course-level mathematics that is detailed in the content standards (cf. MP.3). Materials engage students in problem solving as a form of argument, attending thoroughly to places in the standards that explicitly set expectations for multi- step problems.	Yes	7.G.A.2). In Step It Out, Task 2, students attend to precision (MP.6) as they read the instructions for each step carefully and be precise in their drawings. Module 11, Lesson 3 incorporates MP.5 as students derive the volume formula for a rectangular prism by filling a prism with 1- inch cubes (LSSM 7.G.B.6, 7.EE.B.3). In Module 5, Lesson 3, Task 1, students learn that when a fraction is converted to a decimal by long division, the decimal will either end or the division process will repeat continuously in a pattern forming a terminating or repeating decimal (MP.8, LSSM 7.NS.2.A.2d). Materials provide sufficient opportunities for students to construct viable arguments and critique the arguments of others concerning key course-level mathematics that is detailed in the content standards. Lessons include Turn and Talk as a strategy to get students to verbally construct viable arguments and critique the reasoning of their classmates. Integrating Language Routines Into Instruction Cards for Grades 6-8 teachers provides the routine of Critique, Correct and Clarify. During these exercises, teachers provide students with a piece of information that is not their own to analyze and critique. Another routine utilized in the materials includes Stronger and Clearer Each Time. Students
			construct arguments and defend their mathematical ideas. As an opener for Module 3, Lesson 1, students complete

CRITERIA	INDICATORS OF SUPERIOR QUALITY	MEETS METRICS (YES/NO)	JUSTIFICATION/COMMENTS WITH EXAMPLES
			Spark Your Learning by drawing a number line to answer questions that require addition and subtraction. In Turn and Talk for this activity, pairs of students explore given specific values on a number line. Through this activity, students analyze each other's work looking for errors. In Module 9, Lesson 2, Step It Out, Task 4, Parts A-C, students construct arguments for why three lengths can or cannot make a triangle. For Part D, students construct an argument to justify their answer. On Your Own, Problem 17, students are given four stick lengths to determine if they could form a quadrilateral. After completing Task 2 of Module 14, Lesson 4, students explain why the answers were rounded to whole numbers during Turn and Talk, providing the opportunity for students to argue or justify their mathematical reasoning and to critique the work of others.
	Required 4c) Materials explicitly attend to the specialized language of mathematics.	Yes	Materials explicitly attend to the specialized language of mathematics. Key academic vocabulary is identified at the beginning of each module for teachers, including both review and new vocabulary which will be introduced or reviewed and be used consistently during instruction and student explanations. The Sharpen Skills section of each lesson is often utilized to review previously learned vocabulary. As vocabulary is developed, students are expected to use mathematical language when explaining

CRITERIA	INDICATORS OF SUPERIOR QUALITY	MEETS METRICS (YES/NO)	JUSTIFICATION/COMMENTS WITH EXAMPLES
			answers and providing reasoning. Possible
			explanations are provided throughout the
			materials to guide teachers in supporting
			students in attending to the specialized
			language of mathematics. A Language
			Development section is included at the
			start of every module to assist teachers in
			planning instruction. Guidance for
			teachers states, "By giving all students
			regular exposure to language routines in
			context, you will provide opportunities for
			students to listen for and speak, read, and
			write about mathematical situations. You
			will also give students the opportunity to
			develop understanding of both
			mathematical language and concepts."
			Language Routines are then provided to
			help students develop understanding. Key
			Academic Vocabulary for Module 4
			includes review terms absolute value,
			addend, and mixed number. In Lesson 1,
			the teacher asks why the absolute values
			of both positive and negative numbers are
			positive. A student response is provided
			which states, "Absolute value represents distance. Distance is a measurement of
			length, and length cannot be negative." In Module 2, Lesson 5, the terms principal
			and simple interest are connected in the
			first task. The task begins by defining the
			word principal as the initial amount
			borrowed. There is a Connect to
			Vocabulary section that tells students
			simple interest is a fixed percent of the
			principal. The formula for finding simple
			principal. The formula for finding simple

CRITERIA	INDICATORS OF SUPERIOR QUALITY	MEETS METRICS (YES/NO)	JUSTIFICATION/COMMENTS WITH EXAMPLES
			interest is provided. Students explore this connection by calculating simple interest over one year with a given principal and rate. Theoretical probability is a new vocabulary term and tree diagram is a review vocabulary term for Module 15. Theoretical probability is defined during Step It Out in Lesson 1. Students use the Interactive Glossary to record their understanding during the conversation about the meaning.
	4d) There are teacher-directed materials that explain	Yes	Materials include teacher-directed
	the role of the practice standards in the classroom and in students' mathematical development.		materials that explain the role of the practice standards in the classroom and in
			students' mathematical development.
			Each lesson overview in the teacher's
			edition provides a list of the Mathematical
			Practice Standards (MP) that are
			addressed in each lesson. Throughout
			each lesson, the manner in which the
			practices are addressed and how to
			support students in developing the
			practices is provided in the teacher notes.
			In the teacher edition, the lessons are
			broken into tasks which indicate the math practice that will be utilized during the
			task. Additional support is provided to
			help teachers support students'
			development of the practices and include
			Sample Guided Questions and possible
			student explanations that focus on the use
			of the identified practice. Professional
			Learning notes are provided for teachers
			at the start of the lessons, some of which
			include guidance for using mathematical

CRITERIA	INDICATORS OF SUPERIOR QUALITY	MEETS METRICS (YES/NO)	JUSTIFICATION/COMMENTS WITH EXAMPLES
			practices. At the beginning of Module 6, Lesson 1, Professional Learning provides guidance for teachers to understand how MP.2 is incorporated in the lesson. During the lesson, "students apply mathematics to problems arising in everyday life, society, and the workplace. Students reason abstractly as they translate real- world contexts into mathematical expressions and then reason quantitatively as they apply strategies and properties of numbers to carry out the calculations in the most efficient manner." In Module 9, Lesson 3, Task 3, students construct all possibilities of a triangle given two angle measures and a side length. Teachers guide students to use a ruler and protractor or geometry software to complete this task (MP.5). The guided discussion question asks students to explain how they know they have drawn all possible versions of this triangle. At the beginning of Module 12, Lesson 2, Professional Learning provides guidance for teachers to understand how MP.6 is incorporated into the lesson. Guidance states, "sample ratios are given as fractions, as decimals and as percents. Students need to be able to calculate
			accurately and efficiently with all forms, choose what form of the ratio it makes
			sense to use, and express their answers in the appropriate form."

Section II: Additional Alignment Criteria and Indicators of Superior Quality

CRITERIA	INDICATORS OF SUPERIOR QUALITY	MEETS METRICS (YES/NO)	JUSTIFICATION/COMMENTS WITH EXAMPLES
5. ALIGNMENT CRITERIA FOR STANDARDS FOR MATHEMATICAL CONTENT:	Required 5a) Materials provide all students extensive work with grade/course-level problems.		See EdReports for more information.
Materials foster focus and coherence by linking topics (across domains and clusters) and across grades/courses by staying consistent with the progressions in the Standards.	Required 5b) Materials relate grade/course-level concepts explicitly to prior knowledge from earlier grades and courses. The materials are designed so that prior knowledge is extended to accommodate the new knowledge, building to core instruction, on grade/course-level work. Lessons are appropriately structured and scaffolded to support student mastery. Required 5c) There is variety in what students produce. For example, students are asked to produce answers and solutions, but also, in a grade/course-appropriate way, arguments and explanations, diagrams, mathematical models, etc.		
	5d) Support for English Language Learners and other special populations is provided. The language in which problems are posed is not an obstacle to understanding the content, and if it is, additional supports (suggestions for modifications, "vocabulary to preview", etc.,) are included.		
6. QUALITY OF ASSESSMENTS: Materials offer assessment opportunities that genuinely measure progress and elicit direct, observable evidence of the degree	Required 6a) Multiple assessment opportunities are embedded into content materials and measure student mastery of standards that reflect the balance of the standards as presented in materials.		
to which students can independently demonstrate the assessed grade-specific Louisiana Student Standards for Mathematics.	Required 6b) Assessment items include a combination of tasks that require students to demonstrate conceptual understanding, demonstrate procedural skill and fluency, and apply mathematical reasoning and		

CRITERIA	INDICATORS OF SUPERIOR QUALITY	MEETS METRICS (YES/NO)	JUSTIFICATION/COMMENTS WITH EXAMPLES
Yes No	modeling in real world context. Assessment items require students to produce answers and solutions, arguments, explanations, and models, in a grade/course-		
	 appropriate way. 6c) Scoring guidelines and rubrics align to standards, incorporate criteria that are specific, observable, and measurable, and provide sufficient guidance for interpreting student performance, misconceptions, and targeted support to engage in core instruction. 6d) Materials provide 2-3 comprehensive assessments (interims/benchmarks) that measure student learning up to the point of administration. 		
7. ADDITIONAL INDICATORS OF QUALITY: Materials are well organized and provide teacher guidance for units and lessons.	Required 7a) The content can be reasonably completed within a regular school year and the pacing of content allows for maximum student understanding. The materials provide guidance about the amount of time a task might reasonably take.		
Materials provide timely supports to target specific skills/concepts to address students' unfinished learning in order to access grade- level work.	Required 7b) The materials are easy to use and well organized for students and teachers. Teacher editions are concise and easy to manage with clear connections between teacher resources. Guidance is provided for lesson planning and instructional delivery, lesson flow, questions to help prompt student thinking, and		
	expected student outcomes. Required 7c) Materials include unit and lesson study tools for teachers, including, but not limited to, an explanation of the mathematics of each unit and mathematical point of each lesson as it relates to the organizing concepts of the unit and discussion on student ways of thinking and anticipating a variety of student responses.		

CRITERIA	INDICATORS OF SUPERIOR QUALITY	MEETS METRICS (YES/NO)	JUSTIFICATION/COMMENTS WITH EXAMPLES
	7d) Materials identify prerequisite skills and concepts for the major work of the grade/course, connected to the current on-grade/course-level work.	Yes	Materials identify prerequisite skills and concepts for the major work of the grade. The beginning of each module includes a Mathematical Progressions chart, which provides a basic outline of Prior Learning, Current Development, and Future Connections. While the Prior Learning section does not indicate the specific standards, it does provide the language of the standards that serve as prerequisite skills and concepts for the current learning. In Module 1, students identify the constant of proportionality, represent proportional relationships, and solve problems and length and area using scale drawings. Prerequisite skills and concepts listed in the Mathematical Progressions chart include the following: solve problems involving unit pricing and speed, solve ratio and rate problems, and use ratio and rate reasoning to solve real- world mathematical problems. This is further broken down at the lesson level. For example, in Lesson 1, students use equivalent ratios to describe relationships and recognize and describe relationships with a constant rate. Prerequisite skills and concepts include the following: use the concept of a ratio to describe a relationship between two quantities, learn about unit rates, solve problems involving unit pricing, speed, and converting measurement. In addition, the Are You Ready Diagnostic assesses prior skills needed to access the grade-level content

CRITERIA	INDICATORS OF SUPERIOR QUALITY	MEETS METRICS (YES/NO)	JUSTIFICATION/COMMENTS WITH EXAMPLES
			of the lesson and provides an explanation on how each skill on the diagnostic connects to a current development skill is given, such as "Ratio Language, students" prior knowledge will help them to connect to new concepts where they use rates to calculate unit rates which they can then use to decide if two quantities are in a proportional relationship."
	7e) Materials provide guidance to help teachers identify students who need prerequisite work to engage successfully in core instruction, on-grade/course-level work.	Yes	Materials provide guidance to help teachers identify students who need prerequisite work to engage successfully in core instruction, on-grade-level work. Each module begins with an interactive Are You Ready assessment that helps diagnose prerequisite mastery, identify intervention needs, and provide a framework to set up or modify leveled groups. Once the students take the Digital Are You Ready assessment, reports are provided that include proficiency by standards and include an item analysis. The assessments are categorized based on skills and/or concepts. For each concept/skill, teacher guidance outlines the prerequisite skills being assessed and explains why these prerequisite skills are required to access on-grade-level content. Additionally, an accompanying scoring guide provides data-driven intervention suggestions for students and is aligned with each section of the assessment.
	7f) Materials provide targeted , aligned , prerequisite work for the major work of the grade/course, directly	Yes	Materials provide targeted, aligned, prerequisite work for the major work of the grade, directly connected to specific

CRITERIA	INDICATORS OF SUPERIOR QUALITY	MEETS METRICS (YES/NO)	JUSTIFICATION/COMMENTS WITH EXAMPLES
	connected to specific lessons and units in the curriculum.		lessons and units in the curriculum. The Are You Ready? Diagnostic Assessments are broken into sections by Concept/Skill. A Data-Driven Intervention box is broken down by the same Concept/Skills as the assessment and provides prior learning lessons as well as intervention lessons that can be used to address the unfinished learning for that particular Concept/Skill. In addition, Prior Learning listed in the Mathematical Progressions Chart identifies previous lessons from earlier in the grade level and/or lessons from previous grade levels to use to address unfinished learning. For example, the Module 4 Are You Ready? Diagnostic Assessment assesses students' ability to add and subtract fractions and decimals, find opposites and absolute value, and add and subtract numbers on a number line. For students who need prerequisite work for adding and subtracting decimals, the Data-Drive Intervention box suggests that the teacher use Tier 3, Skill 4, and reteach Grade 5, Lessons 7.2, 14.4, and 14.5. For students who need prerequisite work for finding opposites and absolute value, the Data-Driven Intervention box suggests that the teacher use Tier 2 Skill 8 and reteach Grade 6, Lessons 1.1 and 1.3.
	7g) Materials provide clear guidance and support for teachers about the structures that allow students to appropriately address unfinished learning using prerequisite work.		See EdReports for more information.

CRITERIA	INDICATORS OF SUPERIOR QUALITY	MEETS METRICS (YES/NO)	JUSTIFICATION/COMMENTS WITH EXAMPLES
Tier 2 ratings receive a "Yes" for all	Non-negotiable Criteria and a "Yes" for each of the Addi Non-negotiable Criteria, but at least one "No" for the Ac east one of the Non-negotiable Criteria.		
-	d II to make a final decision for the material under rev		L
Section	Criteria	Yes/No	Final Justification/Comments
	1. Focus on Major Work	Yes	Materials devote a larger majority of time to the major work of the grade. Materials spend minimal time on content outside of the appropriate grade level. In assessment materials, assessment components do not make students/teachers responsible for any topics before the grade in which they are introduced.
I: Non-negotiable Criteria of Superior Quality ⁵	2. Consistent, Coherent Content	Yes	Materials connect supporting content to major content in meaningful ways so that focus and coherence are enhanced throughout the year. Materials include problems and activities that connect two or more clusters in a domain and/or two or more domains in the grade level where these connections are natural and important.
	3. Rigor and Balance	Yes	Materials develop conceptual understanding of key mathematical concepts, especially where called for explicitly in the standards. Materials are designed so that students attain the fluencies and procedural skills required by the standards. Materials are designed so that students spend sufficient time working with engaging applications for

⁵ Must score a "Yes" for all Non-negotiable Criteria to receive a Tier 1 or Tier 2 rating.

CRITERIA	INDICATORS OF SUPERIOR QUALITY	MEETS METRICS (YES/NO)	JUSTIFICATION/COMMENTS WITH EXAMPLES
			Kindergarten. It is evident in the materials that the three aspects of rigor are not always treated together and are not always treated separately.
	4. Focus and Coherence via Practice Standards	Yes	Materials attend to the full meaning of each practice standard. Each practice standard is connected to grade-level content and is meaningfully present throughout the materials. Materials provide sufficient opportunities for students to construct viable arguments and critique the arguments of others concerning key course-level mathematics that is detailed in the content standards. Materials explicitly attend to the specialized language of mathematics. Materials include teacher-directed materials that explain the role of the practice standards in the classroom and in students' mathematical development.
	5. Alignment Criteria for Standards for Mathematical Content		See EdReports for more information.
	6. Quality of Assessments		See EdReports for more information.
II: Additional Alignment Criteria and Indicators of Superior Quality ⁶	7. Additional Indicators of Quality		Materials identify prerequisite skills and concepts for the major work of the grade. Materials provide guidance to help teachers identify students who need prerequisite work to engage successfully in core instruction, on-grade-level work. Materials provide targeted, aligned, prerequisite work for the major work of

⁶ Must score a "Yes" for all Additional Criteria of Superior Quality to receive a Tier 1 rating.

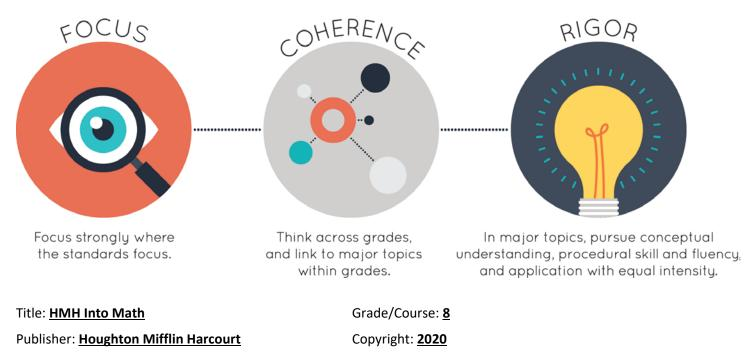
CRITERIA	INDICATORS OF SUPERIOR QUALITY	MEETS METRICS (YES/NO)	JUSTIFICATION/COMMENTS WITH EXAMPLES
			the grade, directly connected to specific lessons and units in the curriculum.
			See EdReports for more information.
FINAL DECISION FOR THIS MATERIAL: Tier 1, Exemplifies quality			





Qualified for Abbreviated Review¹

Strong mathematics instruction contains the following elements:



Overall Rating: Tier 1, Exemplifies quality

Tier 1, Tier 2, Tier 3 Elements of this review:

STRONG	WEAK
1. Focus on Major Work (Non-negotiable)	
2. Consistent, Coherent Content (Non-negotiable)	
3. Rigor and Balance (Non-negotiable)	
4. Focus and Coherence via Practice Standards	
(Non-negotiable)	
5. Alignment Criteria for Standards for	
Mathematical Content	
6. Alignment Criteria for Standards for	
Mathematical Practice	
7. Indicators of Quality	

¹ Abbreviated Reviews are conducted in K-12 ELA and K-12 Math for submissions that **Meet Expectations** for Gateways 1 and Gateway 2 through EdReports. Reviewers considered these reports as they reviewed materials for alignment to Louisiana state standards and quality Non-negotiable indicators. See the full EdReports review at <u>https://www.edreports.org/reports/overview/hmh-into-math-2020</u>.





To evaluate instructional materials for alignment with the standards and determine tiered rating, begin with **Section I: Non-negotiable Criteria**.

- Review the **required**² Indicators of Superior Quality for each **Non-negotiable** criterion.
- If there is a "Yes" for all **required** Indicators of Superior Quality, materials receive a "Yes" for that **Nonnegotiable** Criterion.
- If there is a "No" for any of the **required** Indicators of Superior Quality, materials receive a "No" for that **Non-negotiable** Criterion.
- Materials must meet **Non-negotiable** Criterion 1 and 2 for the review to continue to **Non-negotiable** Criteria 3 and 4. Materials must meet all of the **Non-negotiable** Criteria 1-4 in order for the review to continue to Section II.
- If materials receive a "No" for any **Non-negotiable** Criterion, a rating of Tier 3 is assigned, and the review does not continue.

If all Non-negotiable Criteria are met, then continue to Section II: Additional Criteria of Superior Quality.

- Review the **required** Indicators of Superior Quality for each criterion.
- If there is a "Yes" for all **required** Indicators of Superior Quality, then the materials receive a "Yes" for the additional criteria.
- If there is a "No" for any **required** Indicator of Superior Quality, then the materials receive a "No" for the additional criteria.

Tier 1 ratings receive a "Yes" for all Non-negotiable Criteria and a "Yes" for each of the Additional Criteria of Superior Quality.

Tier 2 ratings receive a "Yes" for all Non-negotiable Criteria, but at least one "No" for the Additional Criteria of Superior Quality.

Tier 3 ratings receive a "No" for at least one of the Non-negotiable Criteria.

² **Required Indicators of Superior Quality** are labeled "**Required**" and shaded yellow. Remaining indicators that are shaded white are included to provide additional information to aid in material selection and do not affect tiered rating.

CRITERIA	INDICATORS OF SUPERIOR QUALITY	MEETS METRICS (YES/NO)	JUSTIFICATION/COMMENTS WITH EXAMPLES
-	of Superior Quality: Materials must meet Non-negotia Naterials must meet all of the Non-negotiable Criteria 1		
Non-negotiable 1. FOCUS ON MAJOR WORK ³ : Students and teachers using the materials as designed devote the large majority ⁴ of time to the major work of the grade/course. Yes No	Required 1a) Materials devote the majority of class time to the major work of each grade/course. Required 1b) Instructional materials, including assessments, spend minimal time on content outside of the appropriate grade/course during core math instruction. Content beyond grade/course-level should be clearly labeled as optional.	Yes	Materials devote a large majority of time to the major work of the grade. Of the 51 lessons, 80% are spent on major work of the grade. Specifically, 66% of lessons are spent on major standards, 14% of lessons are spent on a combination of major standards and supporting/additional standards, and 20% of lessons are spent on supporting or additional standards. Materials spend minimal time on content outside of the appropriate grade level. In assessment materials, assessment components do not make students/teachers responsible for any topics before the grade in which they are introduced. The introduction for each module includes a progression of standards that includes prior learning, present development, and future connections. Each lesson introduction includes a similar mathematical progression chart with standards specific to that lesson and what order is to be followed. Assessments for each module only include grade-level standards. Each module begins an Are You Ready? section that prepares students for accessing grade-level content. In addition, each

³ For more on the major work of the grade, see Focus by Grade Level. ⁴ The materials should devote at least 65% and up to approximately 85% of class time to the major work of the grade with Grades K–2 nearer the upper end of that range, i.e., 85%.

CRITERIA	INDICATORS OF SUPERIOR QUALITY	MEETS METRICS (YES/NO)	JUSTIFICATION/COMMENTS WITH EXAMPLES
			lesson begins with a Warm-Up section that reviews prior learning so that students can activate prior knowledge and extend this understanding to grade-level content in the lesson. For example, Module 3, Lesson 1 begins with a Warm- Up in which students solve a two-step equation and explain the process they would go through to check their answer (LSSM 7.EE.B.4). The lesson progresses to build on this knowledge by adding more steps to the equations with variables on both sides and applying the distributive property (LSSM 8.EE.C.7). In Module 5, students extend their knowledge of solving problems involving scale models (7.G.A.1) to write and graph proportional relationships (LSSM 8.EE.B.5). Core instruction focuses on grade-level content. For example, in Module 2, Lesson 3, students use sequences of transformations to describe how they would take one figure to a similar figure to prove similarity (LSSM 8.G.A.2). In Module 6, Lesson 2, students define y-intercept and slope-intercept form and identify these terms when given a graph through Task 1. During Task 2, students contrast graphs with positive and negative slopes and determine if the graphs are linear or
Non-negotiable	Required	Yes	nonlinear (LSSM 8.EE.B.6). Materials connect supporting content to
2. CONSISTENT, COHERENT	2a) Materials connect supporting content to major		major content in meaningful ways so that
CONTENT	content in meaningful ways so that focus and coherence are enhanced throughout the year.		focus and coherence are enhanced throughout the year. Lessons addressing

CRITERIA	INDICATORS OF SUPERIOR QUALITY	MEETS METRICS (YES/NO)	JUSTIFICATION/COMMENTS WITH EXAMPLES
Each course's instructional materials are coherent and consistent with the content in the Standards.			major work precede most of the lessons that address supporting work, allowing the major work of the grade to be applied and/or reinforced while students study the supporting work of the grade. Module 6, Understand and Analyze Functions connects supporting work to major work throughout the module to create a cohesive understanding of functions (LSSM 8.F.A.1, 8.EE.B.6, 8.F.A.3, and 8.F.B.4). In Lesson 1, students visually display a relationship between two variables and learn to identify functions and give examples of functions that are not linear (LSSM 8.F.A.1). In Lesson 2, students extend their learning as they derive and interpret y=mx+b as they write the equation of a linear function (LSSM 8.EE.B.6 and 8.F.A.3). Students build upon this understanding as they interpret rate of change and initial value to construct functions (supporting LSSM 8.F.B.4) in Lessons 3 and 4. In Lesson 3 students use tables to answer questions about initial value and rate of change, and, in Lesson 4, students construct functions for given situations. Problem 1 of More Practice/Homework provides the following: "Cassidy is selling popcorn for a fundraiser sale at the price shown. He has a total of 150 containers of popcorn to sell. After he sells 15 containers, he will make a total profit, after his expenses, can be modeled by a linear function in the

CRITERIA	INDICATORS OF SUPERIOR QUALITY	MEETS METRICS (YES/NO)	JUSTIFICATION/COMMENTS WITH EXAMPLES
			form of y = mx + b." Module 10, connects supporting LSSM 8.NS.A.2 to major LSSM 8.EE.A.2. In Lesson 2, students learn how to find the roots of perfect squares. Students use this knowledge to approximate roots of any real number in Lesson 3. In Task 1, students estimate the square root of 50 to the nearest tenth. This problem is stepped out for students, and, in the first step, they identify what two perfect squares 50 is between.
	Required 2b) Materials include problems and activities that serve to connect two or more clusters in a domain, or two or more domains in a grade/course, in cases where these connections are natural and important.	Yes	Materials include problems and activities that connect two or more clusters in a domain and/or two or more domains in the grade level where these connections are natural and important. Module 6, Lesson 2 connects the Expressions and Equations (EE) and Functions (F) domains. In the Step It Out section, students find the slope and y-intercept of two different functions to compare the functions and tell whether they are linear or nonlinear (LSSM 8.EE.B.6, 8.F.A.3). Module 8, Lesson 3 connects the Functions (F) and Statistics and Probability (SP) domains. During the lesson, students use the equation of a line to interpret slope and y-intercept and answer problems about real-world, bivariate measurement data (LSSM 8.F.B.4 and 8.SP.A.3). Module 10 connects the Number System (NS) and Expressions and Equations (EE) domains. During Lesson 1, students gain an understanding of the difference between rational and irrational numbers (LSSM 8.NS.A.1). Students

CRITERIA	INDICATORS OF SUPERIOR QUALITY	MEETS METRICS (YES/NO)	JUSTIFICATION/COMMENTS WITH EXAMPLES
Non-negotiable 3. RIGOR AND BALANCE: Each grade's instructional materials reflect the balances in the Standards and help students meet the Standards' rigorous expectations, by helping students develop conceptual understanding, procedural skill and fluency, and application. Yes No	Required 3a) Attention to Conceptual Understanding: Materials develop conceptual understanding of key mathematical concepts, especially where called for explicitly in specific content standards or cluster headings by featuring high- quality conceptual problems and discussion questions.	(YES/NO) Yes	investigate square and cube roots (LSSM 8.EE.A.2) and how these numbers relate to rational and irrational numbers. After developing the understanding of rational and irrational numbers from the first two lessons, students order real numbers using rational approximations for irrational numbers in order to compare sizes. Materials develop conceptual understanding of key mathematical concepts, especially where called for explicitly in the standards. Students develop conceptual understanding in the Spark Your Learning, Build Understanding, and/or Step It Out sections when introduced to new mathematical concepts. Students develop and apply conceptual understanding through approaches such as using models, using various representations, explaining reasoning, and justifying answers. During independent work, students have the opportunity to demonstrate conceptual understanding in the Check Understanding and On Your Own sections at the end of the lessons when appropriate and expected by the standards. In Module 5, Lesson 1, students use similar triangles to explore the meaning of slope and find additional points on the same line (LSSM 8.EE.B.6). In Task 1, students are given two
			similar triangles drawn on the same line. Students complete a proportion with the corresponding sides of similar triangles. They use this proportional relationship to

CRITERIA	INDICATORS OF SUPERIOR QUALITY	MEETS METRICS (YES/NO)	JUSTIFICATION/COMMENTS WITH EXAMPLES
			conclude that all rise-to-run relationships
			between any two points on a line are
			equivalent. During Module 5, Lesson 2,
			students derive the equation y=mx by
			using a graph of a proportional
			relationship of days to pages read to
			complete a table during Build
			Understanding (LSSM 8 EE.B.5). After
			completing the table, students write an
			equation to model the number of pages
			read after a given number of days.
			Students determine the amount of rise in
			the points of the graph from day 1 to day
			2 in order to develop an understanding of
			slope of the graph. During Step It Out,
			students determine whether the given
			table and graph comparing months to
			carvings show a proportional relationship.
			Once it is determined that they do,
			students find the slope of the graph and
			table. Using this information, students
			predict carving after 10 months and how
			many months it will take to sell 30
			carvings. Students demonstrate their
			conceptual understanding by completing the fourteen problems found in Check
			Understanding and On Your Own. For
			Problems 5-8, students write the equation
			of the line shown by each graph. In
			Module 6, Lesson 1, students build their
			understanding of what defines a function.
			Then, they work on domain and range in
			the Step It Up section. For Check Your
			Understanding Problem 3, students
			demonstrate the ability to determine the
			demonstrate the ability to determine the

CRITERIA	INDICATORS OF SUPERIOR QUALITY	MEETS METRICS (YES/NO)	JUSTIFICATION/COMMENTS WITH EXAMPLES
	Required 3b) Attention to Procedural Skill and Fluency: The materials are designed so that students attain the fluencies and procedural skills required by the content standards. Materials give attention throughout the year to individual standards that set an expectation of procedural skill and fluency. In grades K-6, materials provide repeated practice toward attainment of fluency standards. In higher grades, sufficient practice with algebraic operations is provided in order for students to have the foundation for later work in algebra.	Yes	output given an input and a rule of function and determine the domain based on the problem statement and nature of the function (LSSM 8.F.A.1). Materials are designed so that students attain the fluencies and procedural skills required by the standards. Procedural skills and fluency are developed through On Your Own and practiced in More Practice/Homework when appropriate. During Module, 1 Lesson 5, students develop an understanding of and recognize congruent figures (LSSM 8.G.A.2). In Problem 4 of On Your Own, students explain the sequence of transformations that maps Figure C to Figure A. Students use critical reasoning skills to determine if Figures A and B are congruent in order to complete Problem 8. Students have to fluently perform transformations for Problem 2 of More Practice/Homework in order to determine the sequence of transformations that transform Figure 1 into Figure 4. In Module 10, Lesson 2, On Your Section, Problem 10, students solve equations involving squared and cubed variables and explain the solution set (LSSM 8.EE.A.2). In Module 10, Lesson 3 On Your Own, students practice comparing irrational numbers, then compare irrational numbers, then compare irrational numbers to integers. This allows students to connect their abilities to estimate and compare irrational numbers (LSSM 8.NS.A.2). In Module 11, Lesson 4,

CRITERIA	INDICATORS OF SUPERIOR QUALITY	MEETS METRICS (YES/NO)	JUSTIFICATION/COMMENTS WITH EXAMPLES
			students use the Pythagorean Theorem to find the distance between two points (LSSM 8.G.B.8). Task 2 guides them through this process step-by-step. Students plot two points and draw a right triangle. They determine the length of the legs of that triangle. They plug this information into the Pythagorean Theorem to solve for the length of the hypotenuse, the distance between the two points.
	Required 3c) Attention to Applications: Materials are designed so that teachers and students spend sufficient time working with engaging applications, including ample practice with single-step and multi-step contextual problems, including non-routine problems, that develop the mathematics of the grade/course, afford opportunities for practice, and engage students in problem solving. The problems attend thoroughly to those places in the content standards where expectations for multi-step and real-world problems are explicit.	Yes	Materials are designed so that students spend sufficient time working with engaging applications. Application opportunities are provided for independent demonstration of skills and concepts during Check Your Understanding and On Your Own when appropriate. Additionally, More Practice and Homework provide additional application problems for students to demonstrate mathematics in a variety of contexts. Application is embedded throughout the materials in various areas of the lessons. In Module 5, Lesson 4, students compare proportional relationships when given real-world situations. In Task 2, students compare the speed of a sailboat and a motorboat given the relationship between each boat's distance and time (LSSM 8.EE.B.5). In Module 7, students represent systems by graphing, solve systems by graphing, substitution, and elimination, and examine special systems all before getting to apply

CRITERIA	INDICATORS OF SUPERIOR QUALITY	MEETS METRICS (YES/NO)	JUSTIFICATION/COMMENTS WITH EXAMPLES
			systems of graphing (LSSM 8.EE.C.8c). In Lesson 6, in the Own Your Section, Problem 7, students model the relationship between two angles with a system of equations then solve the system of equations to find the measures of the two angles. For Problem 10, students practice modeling and solving a system of equations about two different fitness models. Students create the equation for each model and work to find out how many of each model were sold. In Module 9, students construct and interpret two- way tables and then find the joint and relative frequency. This builds the foundation for students to apply what they know to interpret two-way tables. For example in Lesson 3, On Your Own, 5B students determine if the data in a relative frequency table supports an association between variables and students explain their reasoning (LSSM 8.SP.A.4).
	Required 3d) <i>Balance:</i> The three aspects of rigor are not always treated together and are not always treated separately.	Yes	It is evident in the materials that the three aspects of rigor are balanced. Each lesson includes a variety of components that allow for different types of practice and focus within the course of learning. Each module begins with a lesson progression that explains how the lessons build understanding and how concepts and skills are connected. The lesson objective for each lesson reflects the language and the rigor expectations of the standards. For example, Module 7 addresses LSSM 8.EE.C.8 in all six lessons. In the first five

CRITERIA	INDICATORS OF SUPERIOR QUALITY	MEETS METRICS (YES/NO)	JUSTIFICATION/COMMENTS WITH EXAMPLES
		(YES/NO)	lessons, students define systems of equations and go through three ways to solve systems- graphing, substitution, and elimination (LSSM 8.EE.C.8a, 8.EE.C.8b). In Lesson 6, students apply systems of equations to real-world situations (LSSM 8.EE.C.8c). Module 9, Lessons 1-3 incorporate all components of rigor. During Lesson 1, students construct and interpret two-way frequency tables when given real-world situations involving two categorical variables (LSSM 8.SP.A.4). Students continue comparing data in Lesson 2 while constructing two-way
			relative frequency tables. The Teacher's Guide provides an example of an anchor chart that connects the meaning of the two different types of frequency tables to visual examples along with the meanings of conditional relative frequency and association. During Lesson 3, students continue to connect data to frequency tables by interpreting given two-way relative frequency tables. In Module 13, students find the volume of cylinders, cones, and spheres. In Lessons 1-3, students build a conceptual understanding for finding the volume and use procedural skill and fluency to practice using the formulas for all three. Students will then use volume formulas to solve real-world
			problems. In Lesson 4, Problem 5, students use what they know about the volume of spheres, cylinders, and cones to

CRITERIA	INDICATORS OF SUPERIOR QUALITY	MEETS METRICS (YES/NO)	JUSTIFICATION/COMMENTS WITH EXAMPLES
			solve a problem about clay sculptures (LSSM 8.G.C.9).
Non-negotiable 4. FOCUS AND COHERENCE VIA PRACTICE STANDARDS: Aligned materials make meaningful and purposeful connections that promote focus and coherence by connecting practice standards with content that is emphasized in the Standards. Materials address the practice standards in a way to enrich and strengthen the focus of the content standards instead of detracting from them. Yes No	Required 4a) Materials attend to the full meaning of the practice standards. Each practice standard is connected to grade/course-level content in a meaningful way and is present throughout the year in assignments, activities, and/or problems.	Yes	Materials attend to the full meaning of each practice standard. Each practice standard is connected to grade-level content and is meaningfully present throughout the materials. The math practices are identified at the unit, module, and lesson levels for both students and teachers. Each lesson overview outlines the Mathematical Practices (MP) used in the lesson. The student materials also clearly identify when Mathematical Practices are being utilized. In Module 2, Lesson 1, Build Understanding, students use a protractor and a ruler (MP.5) to establish accurate measurements of a triangle (LSSM 8.G.A.1a, 8.G.A.1b). In Module 4, Lesson 1, Task 2, students reason abstractly and quantitatively as they determine how the Triangle Sum Theorem can be used to draw conclusions about a triangle's interior angles (LSSM 8.G.A.5). In Module 7, Lesson 1, Build Your Own, Task 3, students construct an argument (MP.3) based on the graph of the lines to tell which shop has the better deal (LSSM 8.EE.C.8). In Module 12 Lesson 3, Mathematical Practices that will be used during the lesson are MP.5, MP.6 and MP.7. During Step It Out Task 1, students attend to precision (MP.6) as they add and subtract with scientific notation, ensuring that their calculations are accurate (LSSM

RequiredYesAb) Materials provide sufficient opportunities for students to construct viable arguments and critique the arguments of others concerning key grade/course-level mathematics that is detailed in the content standards (cf. MP-3). Materials enages students in problem solving as a form of argument, attending thoroughly to places in the step problems.YesMaterials provide sufficient opportunities for students to construct viable arguments of others concerning key grade/course-level and critique the arguments of others concerning key grade/course-level and critique the arguments and critique the reasoning of their classmates. Integrating Language Routines Into Instruction Cards for Grades G-8 teachers provides sufficient option their own to analyze and critique. Another routine utilized in the materials includes Stronger and Clearer Each Time. Students own to analyze and critique ther and construct arguments and defend their mathematical ideas. In Module 7, Lesson 2, On Your Own, Problem S includes Stronger and Clearer Each Time. Students students solutions and with work different solutions and with work different solutions and and yet reasoning and unclease and Analyze Trend Lines begins with Spark Your Learning in which students draw conclusions from a provide suteriot students solutions from availyze the index solutions from availyze the index solutions from availyze the index solutions from your and active the active and students solutions from a provide students with a piece of information that is not their own to analyze and critique ther ach students solutions from the aches in their own to analyze and critique the aches provide students with a piece of information that is not their out the apprention and with two different solutions from two different ach students solutions f	CRITERIA	INDICATORS OF SUPERIOR QUALITY	MEETS METRICS (YES/NO)	JUSTIFICATION/COMMENTS WITH EXAMPLES
conclusions from a provided scatterplot		4b) Materials provide sufficient opportunities for students to construct viable arguments and critique the arguments of others concerning key grade/course-level mathematics that is detailed in the content standards (cf. MP.3). Materials engage students in problem solving as a form of argument, attending thoroughly to places in the standards that explicitly set expectations for multi-		8.EE.A.4). In Task 2 students carefully attend to the scientific notation format, the order of operations, and the properties of operations as they solve the problem (MP.7). Task 3, students operate calculators (MP.5) as they work with scientific notation. Materials provide sufficient opportunities for students to construct viable arguments and critique the arguments of others concerning key course-level mathematics that is detailed in the content standards. Lessons include Turn and Talk as a strategy to get students to verbally construct viable arguments and critique the reasoning of their classmates. Integrating Language Routines Into Instruction Cards for Grades 6-8 teachers provides the routine of Critique, Correct and Clarify. During these exercises, teachers provide students with a piece of information that is not their own to analyze and critique. Another routine utilized in the materials includes Stronger and Clearer Each Time. Students construct arguments and defend their mathematical ideas. In Module 7, Lesson 2, On Your Own, Problem 5 includes equations of two functions along with two different solutions from two different students. Students explain whether each student is right or wrong and explain why. Module 8, Lesson 2, Draw and Analyze Trend Lines begins with Spark Your Learning in which students draw

CRITERIA	INDICATORS OF SUPERIOR QUALITY	MEETS METRICS (YES/NO)	JUSTIFICATION/COMMENTS WITH EXAMPLES
			about average miles per gallon of various weight cars. After students complete this task, students engage in a Turn and Talk which states, "Estimate the average miles per gallon for a car weighing 3400 pounds. How did you determine your estimate?" After completing Build Understanding, students determine which trend line of the four on the page best models the relationship and share their reasoning. In Module 9, Lesson 3, Task 1, Build Your Home, students construct arguments by using joint, marginal, and conditional relative frequencies to help them determine whether or not there is an association.
	Required 4c) Materials explicitly attend to the specialized language of mathematics.	Yes	Materials explicitly attend to the specialized language of mathematics. Key academic vocabulary is identified at the beginning of each module for teachers, including both review and new vocabulary which will be introduced or reviewed and be used consistently during instruction and student explanations. The Sharpen Skills section of each lesson is often utilized to review previously learned vocabulary. As vocabulary is developed, students are expected to use mathematical language when explaining answers and providing reasoning. Possible explanations are provided throughout the materials to guide teachers in supporting students in attending to the specialized language of mathematics. A Language Development section is included at the

CRITERIA	INDICATORS OF SUPERIOR QUALITY	MEETS METRICS (YES/NO)	JUSTIFICATION/COMMENTS WITH EXAMPLES
			start of every module to assist teachers in
			planning instruction. Guidance for teachers states, "By giving all students
			regular exposure to language routines in
			context, you will provide opportunities for
			students to listen for and speak, read, and
			write about mathematical situations. You
			will also give students the opportunity to
			develop understanding of both
			mathematical language and concepts."
			Language Routines are then provided to
			help students develop understanding.
			Module 1, Lesson 2 lists Review
			Vocabulary as coordinate plane, segment,
			and vertex. New Vocabulary for the lesson
			includes image, mapping notation,
			preimage, prime notation, and translate. During Build Understanding, Connect to
			Vocabulary defines translate as a figure as
			"you move along a straight line." Students
			use the Interactive Glossary during this
			conversation to record their
			understanding. In Module 7, Lesson 6,
			Task 2 includes a Connect to Vocabulary.
			Students solve a system of equations using
			substitution. The Connect to Vocabulary
			box defines the word Substitute. Module
			9, Lesson 2, Task 1 includes a two-way
			relative frequency table. This term is
			highlighted and defined before any
			questions in the task are asked. The
			materials provide sample student
			responses such as "Divide the frequency,
			50, by the number of respondents, 200"
			and "Add the relative frequencies for

CRITERIA	INDICATORS OF SUPERIOR QUALITY	MEETS METRICS (YES/NO)	JUSTIFICATION/COMMENTS WITH EXAMPLES
			Airboat Tours and Gator Farm," promoting the use of mathematical language.
	4d) There are teacher-directed materials that explain the role of the practice standards in the classroom and in students' mathematical development.	Yes	Materials include teacher-directed materials that explain the role of the practice standards in the classroom and in students' mathematical development. Each lesson overview in the teacher's edition provides a list of the Mathematical Practice Standards (MP) that are addressed in each lesson. Throughout each lesson, the manner in which the practices are addressed and how to support students in developing the practices is provided in the teacher notes. In the teacher edition, the lessons are broken into tasks which indicate the math practice that will be utilized during the task. Additional support is provided to help teachers support students' development of the practices and include Sample Guided Questions and possible student explanations that focus on the use of the identified practice. Professional Learning notes are provided for teachers at the start of the lessons, some of which include guidance for using mathematical practices. In Module 2, Lesson 2, Professional Learning provides guidance for teachers to understand how MP.8 is incorporated in the lesson. Guidance states, "this lesson provides an opportunity for students to recognize how algebraic expressions can be applied to the dilation of figures on a coordinate plane." Teachers ask students how they

CRITERIA	INDICATORS OF SUPERIOR QUALITY	MEETS METRICS (YES/NO)	JUSTIFICATION/COMMENTS WITH EXAMPLES
			can show the scale factor was applied to each value in the ordered pairs and what operations were used. At the beginning of Module 6, Lesson 2, Professional Learning provides guidance for teachers to understand how MP.4 is incorporated in the lesson. In Task 2, Step 2, teachers encourage students to consider the meaning of a real-world quantity when modeling a situation with a graph. Teachers guide the students when to use a solid or dashed line for their graph. In Task 3, teachers encourage students to use the structure of the graph to help them understand the justification of the vertical line test. Teachers prompt students to consider using two different points on the same vertical line that must have coordinates of the form (x,y) and (x,z) where y and z are not the same (MP.2).
Section II: Additional Alignment (riteria and Indicators of Superior Quality		
5. ALIGNMENT CRITERIA FOR STANDARDS FOR MATHEMATICAL CONTENT:	Required 5a) Materials provide all students extensive work with grade/course-level problems.		See EdReports for more information.
Materials foster focus and coherence by linking topics (across domains and clusters) and across grades/courses by staying consistent with the progressions in the Standards.	Required 5b) Materials relate grade/course-level concepts explicitly to prior knowledge from earlier grades and courses. The materials are designed so that prior knowledge is extended to accommodate the new knowledge, building to core instruction, on grade/course-level work. Lessons are appropriately structured and scaffolded to support student mastery. Required		

CRITERIA	INDICATORS OF SUPERIOR QUALITY	MEETS METRICS (YES/NO)	JUSTIFICATION/COMMENTS WITH EXAMPLES
	5c) There is variety in what students produce. For example, students are asked to produce answers and solutions, but also, in a grade/course-appropriate way, arguments and explanations, diagrams, mathematical models, etc.		
	5d) Support for English Language Learners and other special populations is provided. The language in which problems are posed is not an obstacle to understanding the content, and if it is, additional supports (suggestions for modifications, "vocabulary to preview", etc.,) are included.		
6. QUALITY OF ASSESSMENTS: Materials offer assessment opportunities that genuinely measure progress and elicit direct, observable evidence of the degree	Required 6a) Multiple assessment opportunities are embedded into content materials and measure student mastery of standards that reflect the balance of the standards as presented in materials.		
to which students can independently demonstrate the assessed grade-specific Louisiana Student Standards for Mathematics.	Required 6b) Assessment items include a combination of tasks that require students to demonstrate conceptual understanding, demonstrate procedural skill and fluency, and apply mathematical reasoning and modeling in real world context. Assessment items require students to produce answers and solutions,		
	 arguments, explanations, and models, in a grade/course- appropriate way. 6c) Scoring guidelines and rubrics align to standards, incorporate criteria that are specific, observable, and 		
	 measurable, and provide sufficient guidance for interpreting student performance, misconceptions, and targeted support to engage in core instruction. 6d) Materials provide 2-3 comprehensive assessments (interims/benchmarks) that measure student learning up to the point of administration. 		

CRITERIA	INDICATORS OF SUPERIOR QUALITY	MEETS METRICS (YES/NO)	JUSTIFICATION/COMMENTS WITH EXAMPLES
 7. ADDITIONAL INDICATORS OF QUALITY: Materials are well organized and provide teacher guidance for units and lessons. Materials provide timely supports to target specific skills/concepts to address students' unfinished learning in order to access grade-level work. Yes No 	 Required 7a) The content can be reasonably completed within a regular school year and the pacing of content allows for maximum student understanding. The materials provide guidance about the amount of time a task might reasonably take. Required 7b) The materials are easy to use and well organized for students and teachers. Teacher editions are concise and easy to manage with clear connections between teacher resources. Guidance is provided for lesson planning and instructional delivery, lesson flow, questions to help prompt student thinking, and expected student outcomes. Required 7c) Materials include unit and lesson study tools for teachers, including, but not limited to, an explanation of the mathematics of each unit and mathematical point of each lesson as it relates to the organizing concepts of 		
	 the unit and discussion on student ways of thinking and anticipating a variety of student responses. 7d) Materials identify prerequisite skills and concepts for the major work of the grade/course, connected to 	Yes	Materials identify prerequisite skills and concepts for the major work of the grade.
	the current on-grade/course-level work.		The beginning of each module includes a Mathematical Progressions chart, which provides a basic outline of Prior Learning, Current Development, and Future Connections. While the Prior Learning section does not indicate the specific standards, it does provide the language of the standards that serve as prerequisite skills and concepts for the current learning. In Module 4, students establish facts about the angle sum and exterior angles of triangles, use angle measures to

CRITERIA	INDICATORS OF SUPERIOR QUALITY	MEETS METRICS (YES/NO)	JUSTIFICATION/COMMENTS WITH EXAMPLES
			determine whether two triangles are similar, show that corresponding angles, alternate exterior angles, and alternate interior angles are congruent, and that same-side interior or exterior angles are supplementary, and use these facts to find missing angles. Prerequisite skills and concepts listed in the Mathematical Progressions chart include the following: identify and use supplementary, complementary, vertical, and adjacent angles in multi-step problems and understand and describe similar figures. This is further broken down at the lesson level. For example, in Lesson 1, students establish facts about the angle sum of triangles and establish facts about exterior angles of triangles. Prerequisite skills and concepts include the following: use supplementary, complementary, vertical, and adjacent angles in multi-step problems and use facts about angles to solve for an unknown angle. In addition, the Are You Ready Diagnostic assesses prior skills needed to access the grade- level content of the lesson and provides an explanation on how each skill on the diagnostic connects to a current development skill is given, such as "Similar Figures, students' prior knowledge of similar figures will prepare them to explore and understand the Angle-Angle Similarity Postulate."
	7e) Materials provide guidance to help teachers identify	Yes	Materials provide guidance to help
	students who need prerequisite work to engage		teachers identify students who need

21

CRITERIA	INDICATORS OF SUPERIOR QUALITY	MEETS METRICS (YES/NO)	JUSTIFICATION/COMMENTS WITH EXAMPLES
	successfully in core instruction, on-grade/course-level work.		prerequisite work to engage successfully in core instruction, on-grade-level work. Each module begins with an interactive Are You Ready assessment that helps diagnose prerequisite mastery, identify intervention needs, and provide a framework to set up or modify leveled groups. Once the students take the Digital Are You Ready assessment, reports are provided that include proficiency by standards and include an item analysis. The assessments are categorized based on skills and/or concepts. For each concept/skill, teacher guidance outlines the prerequisite skills being assessed and explains why these prerequisite skills are required to access on-grade-level content. Additionally, an accompanying scoring guide provides data-driven intervention suggestions for students and is aligned with each section of the assessment.
	7f) Materials provide targeted , aligned , prerequisite work for the major work of the grade/course, directly connected to specific lessons and units in the curriculum.	Yes	Materials provide targeted, aligned, prerequisite work for the major work of the grade, directly connected to specific lessons and units in the curriculum. The Are You Ready? Diagnostic Assessments are broken into sections by Concept/Skill. A Data-Driven Intervention box is broken down by the same Concept/Skills as the assessment and provides prior learning lessons as well as intervention lessons that can be used to address the unfinished learning for that particular Concept/Skill. In addition, Prior Learning listed in the Mathematical Progressions Chart

22

CRITERIA	INDICATORS OF SUPERIOR QUALITY	MEETS METRICS (YES/NO)	JUSTIFICATION/COMMENTS WITH EXAMPLES
			identifies previous lessons from earlier in the grade level and/or lessons from previous grade levels to use to address unfinished learning. For example, the Module 11 Are You Ready? Diagnostic Assessment assesses students' ability to use the order of operations, draw shapes with given conditions, and use roots to solve equations. For students who need prerequisite work for using the order of operations, the Data-Drive Intervention box suggests that the teacher use Tier 3, Skill 3, and reteach Grade 6, Lesson 8.1 and 8.2. For students who need prerequisite work for drawing shapes with given conditions, the Data-Drive Intervention box suggests that the teacher use Tier 2 Skill 17 and reteach Grade 7, Lesson 9.2-9.4.
	7g) Materials provide clear guidance and support for teachers about the structures that allow students to appropriately address unfinished learning using prerequisite work.		See EdReports for more information.
Tier 2 ratings receive a "Yes" for all N	Ion-negotiable Criteria and a "Yes" for each of the Addition Ion-negotiable Criteria, but at least one "No" for the Additic ast one of the Non-negotiable Criteria.		
	d II to make a final decision for the material under review.		
Section	Criteria	Yes/No	Final Justification/Comments
I: Non-negotiable Criteria of Superior Quality ⁵	1. Focus on Major Work	Yes	Materials devote a larger majority of time to the major work of the grade. Materials spend minimal time on content outside of

⁵ Must score a "Yes" for all Non-negotiable Criteria to receive a Tier 1 or Tier 2 rating.

CRITERIA	INDICATORS OF SUPERIOR QUALITY	MEETS METRICS (YES/NO)	JUSTIFICATION/COMMENTS WITH EXAMPLES
			the appropriate grade level. In assessment materials, assessment components do not make students/teachers responsible for any topics before the grade in which they are introduced.
	2. Consistent, Coherent Content	Yes	Materials connect supporting content to major content in meaningful ways so that focus and coherence are enhanced throughout the year. Materials include problems and activities that connect two or more clusters in a domain and/or two or more domains in the grade level where these connections are natural and important.
	3. Rigor and Balance	Yes	Materials develop conceptual understanding of key mathematical concepts, especially where called for explicitly in the standards. Materials are designed so that students attain the fluencies and procedural skills required by the standards. Materials are designed so that students spend sufficient time working with engaging applications for Kindergarten. It is evident in the materials that the three aspects of rigor are not always treated together and are not always treated separately.
	4. Focus and Coherence via Practice Standards	Yes	Materials attend to the full meaning of each practice standard. Each practice standard is connected to grade-level content and is meaningfully present throughout the materials. Materials provide sufficient opportunities for students to construct viable arguments and critique the arguments of others

24

CRITERIA	INDICATORS OF SUPERIOR QUALITY	MEETS METRICS (YES/NO)	JUSTIFICATION/COMMENTS WITH EXAMPLES
			concerning key course-level mathematics that is detailed in the content standards. Materials explicitly attend to the specialized language of mathematics. Materials include teacher-directed materials that explain the role of the practice standards in the classroom and in students' mathematical development.
	5. Alignment Criteria for Standards for Mathematical Content		See EdReports for more information.
	6. Quality of Assessments		See EdReports for more information.
II: Additional Alignment Criteria and Indicators of Superior Quality ⁶	7. Additional Indicators of Quality		Materials identify prerequisite skills and concepts for the major work of the grade. Materials provide guidance to help teachers identify students who need prerequisite work to engage successfully in core instruction, on-grade-level work. Materials provide targeted, aligned, prerequisite work for the major work of the grade, directly connected to specific lessons and units in the curriculum.
			See EdReports for more information.

⁶ Must score a "Yes" for all Additional Criteria of Superior Quality to receive a Tier 1 rating.



Instructional materials are one of the most important tools educators use in the classroom to enhance student learning. It is critical that they fully align to state standards—what students are expected to learn and be able to do at the end of each grade level or course—and are high quality if they are to provide meaningful instructional support.

The Louisiana Department of Education is committed to ensuring that every student has access to high-quality instructional materials. In Louisiana all districts are able to purchase instructional materials that are best for their local communities since those closest to students are best positioned to decide which instructional materials are appropriate for their district and classrooms. To support local school districts in making their own local, high-quality decisions, the Louisiana Department of Education leads online reviews of instructional materials.

Instructional materials are reviewed by a committee of Louisiana educators. Teacher Leader Advisors (TLAs) are a group of exceptional educators from across Louisiana who play an influential role in raising expectations for students and supporting the success of teachers. Teacher Leader Advisors use their robust knowledge of teaching and learning to review instructional materials.

The <u>2020-2021 Teacher Leader Advisors</u> are selected from across the state and represent the following parishes and school systems: Acadia, Ascension, Beauregard, Bossier, Caddo, Calcasieu, City of Monroe, Claiborne, Diocese of Alexandria, East Baton Rouge, Evangeline, Firstline Schools, Iberia, Iberville, Jefferson, Jefferson Davis, Jefferson Parish Charter, KIPP, Lafayette, Lafourche, Lincoln, Livingston, Louisiana Tech University, Louisiana Virtual Charter Academy, Lusher Charter School, Natchitoches, Orleans, Ouachita, Plaquemines, Pointe Coupee, Rapides, Richland, Special School District, St. Charles, St. Landry, St. Tammany, Tangipahoa, Tensas, Vermillion, Vernon, West Feliciana, and Zachary Community. This review represents the work of current classroom teachers with experience in grades K-8.

Appendix I.

Publisher Response

The publisher had no response.

Appendix II.

Public Comments

There were no public comments submitted.