


Putting Families First in Coordinated Enrollment:

Does Your Community Network Have an Easy Button?
Lead Agency Collaboration November 2017



Introduction

Hi ... My name is Dominick!



- Started at LDOE September 5, 2017
- Taking the lead for Access and Coordinated Enrollment
- A few Dominick fun-facts:
 - From Oakland/Berkeley
 - Raiders/Patriots/Warriors fan
 - 10 Years in D.C.
 - LSU Games

Session Agenda

Participants will leave with information about the statewide status of coordinated enrollment implementation, ideas for improving coordination in their community, and how to better engage and inform families through a family-friendly web presence.

- Welcome
- Introduction
- Coordinated Enrollment Overview
- Launch of School and Center Finder
- Exercise 2.0: Promoting a Family-Friendly Web Presence
- Coordinated Enrollment Self-Assessment: 2017 Survey Results
- Preview of Coordinated Enrollment Planning



Vision for Kindergarten Readiness

Louisiana is unifying the early childhood system — birth to pre-K — to prepare all children for kindergarten.

Shared high standards for what children should learn and what excellent teaching looks like.

Teachers are excellent at interacting with children and guiding learning.

Expectations for health, safety, and learning are consistent with adequate funding levels for programs that serve children well.

Families can easily enroll and choose the best option for their children.



5

Coordinated Enrollment The Full Model

Maximize System Capacity

- 1. Analyze historical demand for services (e.g., count seats currently occupied and children on waiting lists)
- 2. Project community need (e.g., how many seats are needed and where they are available)

Coordinated Information Campaign

Work together to inform families about early childhood programs in the community

- Collaborate to ensure access to information year-round
- Conduct an on-theground information campaign
- Institute a "No Wrong Door" approach by sharing information inperson, online and paper as appropriate
- Use common timelines

Coordinated Eligibility Determination

Create one way for families to know what they qualify for and one year-round process to refer families to other available programs when they do not qualify or no seats are available

- Understand program & funding eligibility requirements
- Determine preliminary eligibility with a unified eligibility application
- Use common timelines
- Develop a community referral system

Coordinated Applications

Have a single application used by all programs to collect family preferences

- Guide families through options based on eligibility
- Families designate
 choices on one
 application during open
 enrollment period
- Coordinate application and enrollment timelines across all programs yearround
- Collaborate on waitlist management

Matching Based on Preference

Enroll at-risk children based upon where families prefer to send their children, as long as space is available

- Admit families according to their preference and
 the capacity of programs
- Provide enrollment options throughout the year
- Collaborate on waitlist management

Coordinated Enrollment Model & Expectations

Lead Agencies are funded to coordinate three key functions: administration, enrollment, and observation.

Specific Responsibilities:

Network Administration	Engage partners
	Serve as fiscal agent
	Assist with data collection and verification
	 Lead planning and implementation of coordinated enrollment.
Coordinated	 Submit community application for funding to State/Federal government:
Enrollment	✓ Apply to participate in Preschool Development Grant
	✓ Support TOTS finger imaging for families
	Assure accurate measurement of teaching and site quality by:
Coordinated	✓ Managing schedule so each classroom receives at least two CLASS™ observations by reliable
Observation	observers
	✓ Reporting results to: 1) the state for profile purposes and 2) sites to support improvement

Key Milestones:

October 1

Submit observation schedule and ensure all classrooms are set up

December 1

Submit Coordinated Funding Request

December 15

Ensure 100% of classrooms are observed in the fall with accuracy

January 31

Submit Coordinated Enrollment Plan

May 15

Ensure 100% of classrooms are observed in the spring with accuracy

Coordinated Enrollment Activities

Communities must work together throughout the year to achieve coordinated enrollment.



Child Count (October 1)

Communities count children being served through public dollars.

Coordinated Funding Request (February 1)

Communities use coordinated enrollment work to request funding for early childhood.

Coordinated Enrollment Planning (Fall/Winter)

Communities plan to increase access based on child count, at-risk data, and family demand.

Coordinated Enrollment Implementation (Spring/Summer)

Communities fill publicly-funded seats through coordinated enrollment work.



New in 2017-2018:

Early Childhood and K-12 School and Center Finder

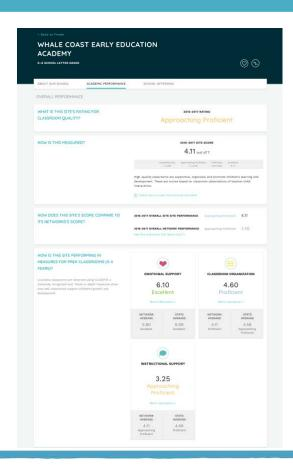
School and Center Finder enables families to search directly for a site by name, but will also allow families to browse for schools or centers in a particular area or zip code.

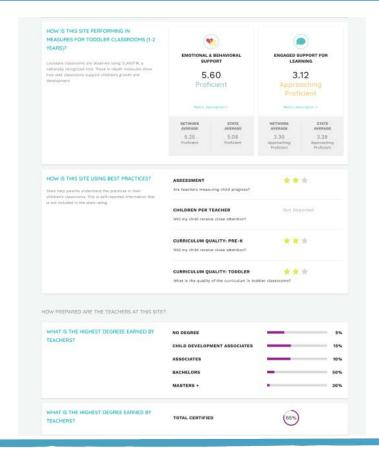


Link for School and Center Finder: www.LouisianaSchools.com

Release of 2016-2017 Performance Profiles New School and Center Finder

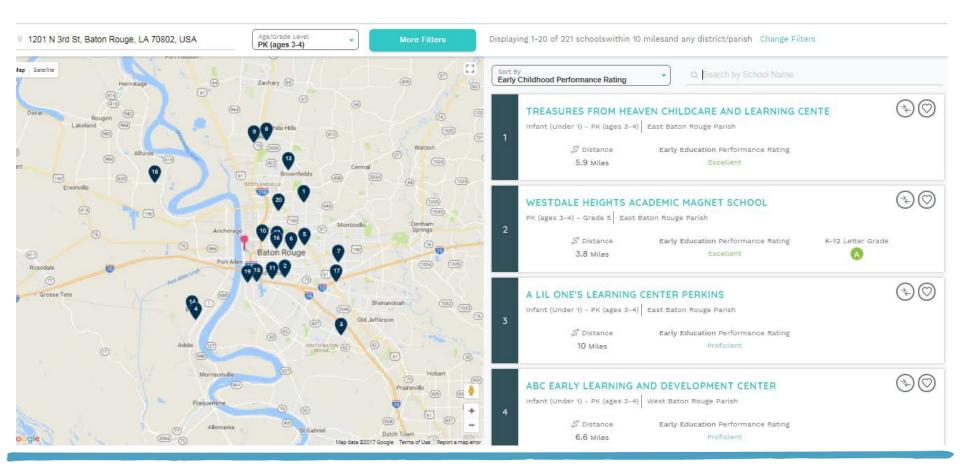
Families will access 2016-2017 Performance Profiles directly in the new Louisiana School and Center Finder, alongside other important information.





School and Center Finder Map Browsing View

The map browsing view will make it easier for families to find a variety of schools or centers that are near them. Families can also use the filters to narrow their search.







Exercise 2.0: Family-Friendly Web Presence

If designed well, your Early Childhood Education website can be a powerful tools to educate, connect, and empower families and children.

Exercise Instructions:

- Turn to your neighbors and form small groups of 4-5 people
- Look up and evaluate each website on the handout provided
- Use the questions provided on your handout to evaluate and score each website
- After discussing with your team, choose a group representative to report out on the scores your team gave each website and why

Exercise 2.0:

Family-Friendly Web Presence

Your website should engage and empower families to make better informed decisions about the education of their children.

Use these questions to evaluate and score the family-friendliness of each website:

- Does the ECE website provide families with location information for sites and centers?
- Does this ECE website provide easy to find links to Program Partner websites?
- Was it easy to find the Coordinated Enrollment Application on the ECE website?
- Does the ECE website educate families about the Coordinated Enrollment Process and explain how it works (e.g., FAQ, brochure, etc.)?
- Does the ECE website draw families in by limiting unnecessary website content, like too much music or scrolling images, etc.?
- Does the ECE website make it easy to navigate from one page to the next, by providing clear and bold navigation bottoms across the top or down the side of the page?
- Does the ECE website provide families with a way to contact a real person, to help them effectively navigate their website or system?

Exercise 2.0:

Family Friendly Web-Presence – Next Steps

Take this discussion back to your Community Network and Program Partners to better engage and inform families.

Key Takeaways:

- Ensure that the coordinated enrollment application is easy to find and working
- Ensure that reliable contact information is provided to families
- Ensure that your local school board website has a link to your website

Additional Questions:

- How would a new family to the area who wants to enroll their child find your website?
- What promotional strategies can help more families find your website?

16



Coordinated Enrollment Self-Assessment Survey Overview

The Department conducted the third annual statewide Coordinated Enrollment Self-Assessment Survey during the summer and fall of 2017.

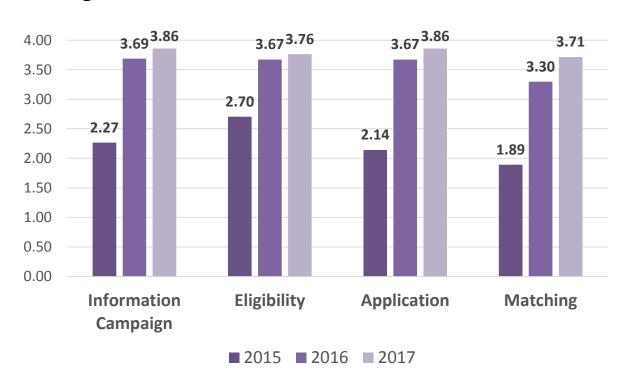
- The self-assessment survey required network communities to reflect on the coordinated enrollment process from the previous year, and evaluate their progress toward full coordination.
- The self-assessment survey questions remained consistent from previous years to allow the state to compare results across years.
- As in previous years, network communities convened publicly-funded partners to complete a unified response to the self-assessment survey.
- All self-assessment survey answers were collected from network communities using an online survey tool.

How do the results show meaningful improvement?

Continued Improvement Each Year

We have seen an overall average increase each year; showing meaningful progress towards achieving the full model of coordinated enrollment.

Average Statewide Coordination Levels Across Each Area

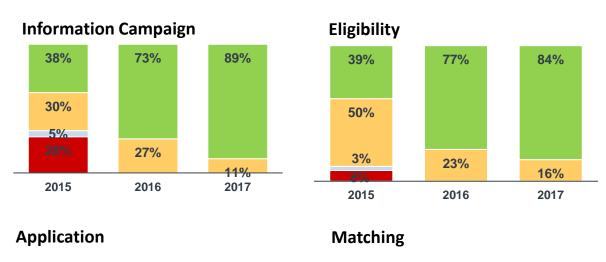


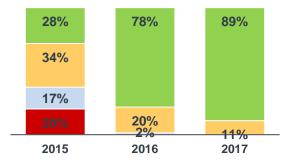
Statewide increases indicate progress within communities:

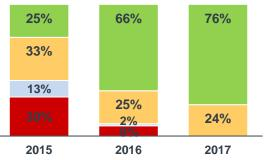
- In 2017, all areas are above an average rating of 3.7 statewide – the highest end of partial coordination.
- Matching continues to see the greatest improvements, nearly doubled in average coordination level rating from 2015.

Progress Across Communities

Percent of Communities At Each Level By Year







Progress across 2016 & 2017:

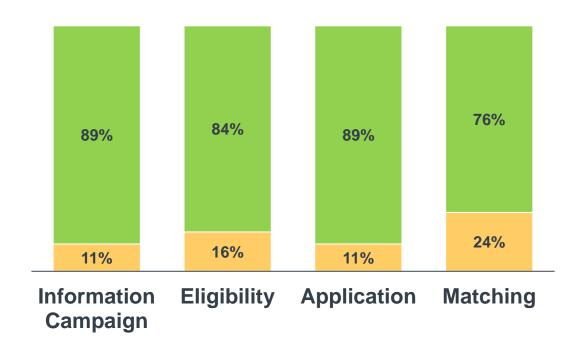
- In 2016, 91% of communities were either partially or fully coordinating across all four areas
- In 2017, 100% of communities are either partially or fully coordinating across all four areas, a 9% increase from 2016
- Increases in 2017 from 2016
 - 31 communities improved in at least 1 area
 - 15 communities improved in 2 or more areas
 - 3 communities improved in 3 areas

Full Coord. Partial Coord. Minimal Coord. No Coord.

Progress Across Communities

Focus on 2017

2017 Coordination Levels In Each Area



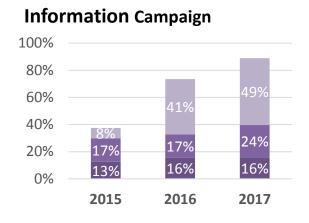
This graph shows where we did the best this year, and also where improvement can still be made:

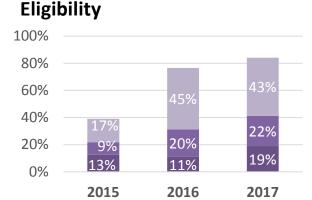
- Eligibility and Matching continue to be areas where growth is needed.
- Information Campaigns and Application is where communities shined most.

Full Coord. Partial Coord. Minimal Coord. No Coord.

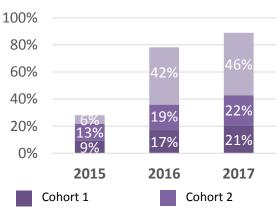
Increasingly Fully Coordinated

Percent Of Fully Coordinated Communities By Cohort

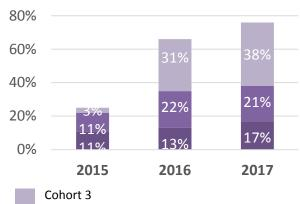








Matching



The number of fully coordinated communities continues to grow:

- Cohort 3 has seen the largest increase in fully coordinated communities since 2015.
- 2016 saw a significant increase in fully coordinated communities across all areas.
- In 2017, three areas are more than 80% fully coordinated – Information Campaign, Eligibility, and Application.



Defining Coordinated Enrollment Four Key Areas

The Legislature defined coordinated enrollment with Act 717 (2014).

Families must be empowered to choose what is best for their child. Therefore, Louisiana should have locally-managed enrollment systems that:

- 1. Coordinate Information: Families know of all available seats
 - Inform families about the availability of publicly-funded programs
- 2. Coordinate Eligibility: Families easily know what programs they qualify for
 - Ensure families are referred to available publicly-funded programs
- 3. Coordinate Applications: Families apply to all programs through one application
 - Collect family preferences regarding enrollment choices
- 4. Match Based on Preference: Families enroll their child in the highest ranked preference available
 - Enroll children based on family preference so no one occupies more than one seat

All communities are required to implement all components of Coordinated Enrollment for families enrolling for the 2018-2019 school year.

Coordinated Enrollment

Communities are working together to achieve coordinated enrollment throughout the year.

Child Count (October 1)

Communities count children being served through public dollars.

Coordinated Funding Request (Fall/Winter)

Communities use coordinated enrollment work to request funding for early childhood.

Coordinated Enrollment Planning (Fall/Winter)

Communities plan to increase access based on child count, at-risk data, and family demand.

Coordinated Enrollment Implementation (Spring/Summer)

Communities fill publicly-funded seats through coordinated enrollment work.

Coordinated Enrollment Maximize Capacity for 3 and 4 Year Olds

In order to increase access to early childhood programs, we need to understand where access is limited, and think strategically to maximize capacity.

Questions to take with you:

- How can we analyze all available information to better understand the at-risk population in our community, and the extent to which they are served?
- How must we analyze our current available capacity, to better serve at-risk 3 and 4 year old children?
- How can we better forecast how many more seats we need to reduce the at-risk gap?

Full Model Expectations

- ✓ Analyze all sources of information
- ✓ Determine the at-risk gap (# of children not being served)
- ✓ Maximize available programs, funding, and seats to reduce the at-risk gap as much as possible
- ✓ Use enrollment and demand data to complete your Coordinated Enrollment plan

Coordinated Enrollment Planning Next Steps

Support/Guidance:

- Consult Department guidance on Coordinated Enrollment
- Attend January Lead Agency Collaboration Event
- Attend Office Hours on Tuesdays from 3:00-4:00 PM

Upcoming Action Items:

Submit Coordinated Enrollment Plan to your FTP folder by February 1

For further questions, contact Dominick Robinson at Dominick.Robinson@la.gov

The Early Childhood Team will continue to offer weekly Office Hours.

Lead Agencies can call in with questions they have about their current work, hear each other's questions, and get answers to commonly occurring questions.

Call In: 1-855-240-2575; PIN: 81774907