Louisiana Department of Education

### **Private Schools Allocation Report by District**

Year • 2020

Printed On: 1/16/2020 5:53 PM

LEA	Title I Allocation	Title II Allocation	Title III Allocation	Title III Imm Alloc	Title IV Allocation			Equita	ble Share by Title
							Title I	Title II	Title III Title III Imm Title IV
001 Acadia Parish	5,558,356	577,936		1,729	318,926	Notre Dame High School	0	17,309	9,059
						St. Michael Catholic	36,458	18,641	9,764
						St. Francis Catholic	40,000	7,319	5,203
						Redemptorist Catholic	0	0	0
						Rayne Catholic	61,827	12,245	8,800
						Our Mother of Peace Catholic	48,700	11,271	6,120
						Equit. Share Total by Pgm:	186,985	66,785	38,946



Year • 2020

Printed On: 1/16/2020 5:53 PM

LEA	Title I Allocation	Title II Allocation	Title III Allocation	Title III Imm Alloc	Title IV Allocation	Private School		Equita	ble Share by	Title	
							Title I	Title II	Title III Tit	e III Imm	Title IV
002 Allen Parish	1,084,589	241,137			84,710 Inc	lian Bible Academy	2,958	806	0	0	283
					Eq	uit. Share Total by Pgm:	2,958	806	0	0	283



### **Private Schools Allocation Report by District**

Year • 2020

Printed On: 1/16/2020 5:53 PM

LEA	Title I Allocation	Title II Allocation	Title III Allocation	Title III Imm Alloc	Title IV Allocation	Private School		Equital	ole Share by Title	
							Title I	Title II	Title III Title III Imm	Title IV
003 Ascension Parish	3,882,088	1,062,339	65,886	24,950	,	EA/EI Catholic Partnership School	10,268	30,277		8,779
						Ascension Diocesan Regional School	73,744	20,093		5,827
						Ascension Christian Elem/High		18,390		5,262
						The Church Academy		19,726		2,645
						Equit. Share Total by Pgm:	84,012	88,486		22,513



### **Private Schools Allocation Report by District**

Year • 2020

Printed On: 1/16/2020 5:53 PM

LEA	Title I Allocation	Title II Allocation	Title III Allocation	Title III Imm Alloc	Title IV Allocation	Private School		Equita	ble Share by Title	
							Title I	Title II	Title III Title III Imm	Title IV
004 Assumption Parish	1,159,259	190,802	6,058	0	,	. Elizabeth Catholic chool	29,114	8,784		4,117
					Ed	quit. Share Total by Pgm:	29,114	8,784		4,117



### **Private Schools Allocation Report by District**

Year • 2020

Printed On: 1/16/2020 5:53 PM

LEA	Title I Allocation	Title II Allocation	Title III Allocation	Title III Imm Alloc	Title IV Allocation			Equital	ble Share by Title		
							Title I	Title II	Title III Title III Im	۱m	Title IV
005 Avoyelles Parish	2,932,646	357,087			229,049	Sacred Heart Catholic School	65,930	16,275	0	0	10,796
						St. Anthony's Catholic School	26,785	7,906	0	0	5,245
						St. Joseph's Catholic School	47,388	11,625	0	0	7,712
						St Mary's Catholic School	65,930	10,695	0	0	7,095
						Equit. Share Total by Pgm:	206,033	46,501	0	0	30,848



### **Private Schools Allocation Report by District**

Year • 2020

Printed On: 1/16/2020 5:53 PM

LEA	Title I Allocation	Title II Allocation	Title III Allocation	Title III Imm Alloc	Title IV Allocation	Private School		Equital	ble Share by Titl	е	
							Title I	Title II	Title III Title I	ll Imm	Title IV
008 Bossier Parish	6,300,007	1,097,870	102,743	16,909		ovidenc Classical ademy	0	18,670	0	0	7,886
					Eq	uit. Share Total by Pgm:	0	18,670	0	0	7,886

Louisiana Department of Education

### **Private Schools Allocation Report by District**

Year • 2020

Printed On: 1/16/2020 5:53 PM

LEA	Title I Allocation	Title II Allocation	Title III Allocation	Title III Imm Alloc	Title IV Allocation			Equital	ble Share by Title	
							Title I	Title II	Title III Title III Imm	Title IV
009 Caddo Parish	21,742,819	2,301,347	63,236	6,764	1,637,485	Calvary Baptist School		31,566		23,103
						Evangel Christian Academy	291,075	25,835		18,909
						Loyola College Prep		20,396		14,928
						McKinney Byrd Academy	26,329	923		675
						St. John Berchmans Cathedral School	13,425	9,664		7,073
						St. Joseph School		12,869		9,419
						St. Mark's		11,849		8,673
						Southfield School		12,189		8,922
						Ascension Classical Academy		4,468		3,270
						Equit. Share Total by Pgm:	330,829	129,75 9		94,972

Louisiana Department of Education

### **Private Schools Allocation Report by District**

Year • 2020

Printed On: 1/16/2020 5:53 PM

LEA	Title I Allocation	Title II Allocation	Title III Allocation	Title III Imm Alloc	Title IV Allocation			Equital	ole Share	by Title	
							Title I	Title II	Title III	Title III Imm	Title IV
010 Calcasieu Parish	11,917,645	1,729,557	92,141	11,122	939,610	Bishop Nolan Episcopal Day School	5,249	10,895	559	489	6,125
						First Baptist Christian Academy	0	6,111	313	274	3,435
						Hamilton Christian Academy	0	7,638	392	343	4,294
						Immaculate Conception Cathedral School	4,267	14,071	722	631	7,910
						Our Lady Queen of Heaven School	8,720	24,845	1,275	1,115	13,968
						Our Lady's Catholic School	30,007	11,256	577	505	6,328
						St. Louis Catholic School	25,447	23,719	1,217	1,064	13,335
						St. Margaret Catholic School	12,810	9,729	499	437	5,470
						St. Theodore's Holy Family Cath. School	34,119	3,900	200	175	2,192
						Equit. Share Total by Pgm:	120,619	112,16 4	5,754	5,033	63,057



### **Private Schools Allocation Report by District**

Year • 2020

Printed On: 1/16/2020 5:53 PM

LEA	Title I Allocation	Title II Allocation	Title III Allocation	Title III Imm Alloc	Title IV Allocation	Private School		Equital	ble Share by Title	
							Title I	Title II	Title III Title III Imm	Title IV
011 Caldwell Parish	622,727	97,700			,	Dld Bethel Christian Academy		3,169		204
					E	Equit. Share Total by Pgm:		3,169		204

Louisiana Department of Education

### **Private Schools Allocation Report by District**

Year • 2020

Printed On: 1/16/2020 5:53 PM

LEA	Title I Allocation	Title II Allocation	Title III Allocation	Title III Imm Alloc	Title IV Allocation			Equital	ble Share by Title	
							Title I	Title II	Title III Title III Imm	Title IV
017 East Baton Rouge Parish	21,278,002	2,582,955	376,389	60,421	1,655,325	Angles Academy East Baton Rouge	8,673	943		676
						Trinity Lutheran School (changed name)	42,029	10,194		2,293
						Bethany Christian School South Campus		2,233		1,703
						Brighter Horizon School of Baton Rouge	24,971	4,184	2,900	2,976
						Brighton School		7,541		3,999
						Catholic High School East		72,341		35,745
						Cristo Rey	153,072	10,301		8,064
						Diocese of Baton Rouge Spec Ed Prog		3,020		4,092
						Gardere Community Christian School	52,078	3,769	2,300	2,524
						Greater Baton Rouge Hope Academy		4,549		3,188
						Hosanna Christian Academy	220,747	25,986		13,664
						Jehovah Jireh Christian Academy	30,445	5,989		4,256
						La Printaniere Montessori		2,057		703
						Louisiana New School Academy	7,373	789		859
						Martin Luther King Jr. Christian Academy	39,582	3,658		2,555
						Montessori School of Baton Rouge		336		237

Louisiana Department of Education

### **Private Schools Allocation Report by District**

Year • 2020

Printed On: 1/16/2020 5:53 PM

LEA		Title I Allocation	Title II Allocation	Title III Allocation	Title III Imm Alloc	Title IV Allocation			Equitat	ble Share by Title	
		/	/	,		,		Title I	Title II	Title III Title III Imm	Title IV
017	East Baton Rouge Parish	21,278,002	2,582,955	376,389	60,421	1,655,325	Most Blessed Sacrament School		31,532		16,933
							Our Lady of Mercy School		54,136		27,572
							Parkview Baptist School		59,198		33,529
							Redemptorist Elementary School	153,072	13,725		9,658
							Runnels School		25,795		15,627
							Sacred Heart of Jesus School	153,073	15,487		9,252
							St. Aloysius School		68,209		33,919
							St. Francis Xavier School	153,073	10,576		7,513
							St. George School		67,388		33,050
							St. James Episcopal Day School		27,663		11,956
							St. Jean Vianney School		28,571		15,571
							St. Joseph's Academy		69,126		34,731
							St. Jude School		33,931		18,150
							St. Lillian Academy		1,820		1,275
							St. Luke's Episcopal School		27,045		10,777
							St. Michael the Archangel		37,522		19,165
							St. Thomas More School		38,909	2,300	20,354
							The Church Academy		0		
							The Dunham School		39,080		20,438



Year • 2020

Printed On: 1/16/2020 5:53 PM

LEA	Title I Allocation	Title II Allocation	Title III Allocation	Title III Imm Alloc	Title IV Allocation	Private School		Equita	ble Share by Title	
							Title I	Title II	Title III Title III Imm	Title IV
017 East Baton Rouge Parish	21,278,002	2,582,955	376,389	60,421	1,655,325	Trinity Episcopal Day School		8,648		2,646
						Equit. Share Total by Pgm:	1,038,18 8	816,25 1	7,500	429,65 0



Year • 2020

Printed On: 1/16/2020 5:53 PM

LEA	Title I Allocation	Title II Allocation	Title III Allocation	Title III Imm Alloc	Title IV Allocation	Private School		Equita	ble Share by T	ïtle
							Title I	Title II	Title III Title	e III Imm Title IV
018 East Carroll	1,268,199	72,936			99,051	Briarfield Academy	0	8,748	0	0 12,698
Parish						Equit. Share Total by Pgm:	0	8,748	0	0 12,698



Year • 2020

Printed On: 1/16/2020 5:53 PM

LEA	Title I Allocation	Title II Allocation	Title III Allocation	Title III Imm Alloc	Title IV Allocation	Private School		Equital	ble Share by T	ïtle	
							Title I	Title II	Title III Title	) III Imm	Title IV
019 East Feliciana	790,193	114,002			61,717 Sil	liman Institute	0	67,614	0	0	0
Parish					Eq	uit. Share Total by Pgm:	0	67,614	0	0	0



Year • 2020

Printed On: 1/16/2020 5:53 PM

LEA	Title I Allocation	Title II Allocation	Title III Allocation	Title III Imm Alloc	Title IV Allocation	Private School		Equita	ble Share by Title	е	
							Title I	Title II	Title III Title I	II Imm Title	ə IV
020 Evangeline	3,294,077	352,789			257,278 Sa	acred Heart School	61,058	15,935	0	0 20,8	835
Parish					Eq	uit. Share Total by Pgm:	61,058	15,935	0	0 20,8	835



### **Private Schools Allocation Report by District**

Year • 2020

Printed On: 1/16/2020 5:53 PM

LEA	Title I Allocation	Title II Allocation	Title III Allocation	Title III Imm Alloc	Title IV Allocation	Private School		Equita	ble Share by Title		
							Title I	Title II	Title III Title III	Imm	Title IV
021 Franklin Parish	2,241,235	207,643				mily Community nristian School	0	10,310	0	0	22,110
					Fr	anklin Academy	0	4,238	0	0	9,083
					Eq	uit. Share Total by Pgm:	0	14,548	0	0	31,193

Louisiana Department of Education

### **Private Schools Allocation Report by District**

Year • 2020

Printed On: 1/16/2020 5:53 PM

1.0/

LEA	Title I Allocation	Title II Allocation	Title III Allocation	Title III Imm Alloc	Title IV Allocation	Private School		Equital	ble Share by Title	
							Title I	Title II	Title III Title III Imm	Title IV
023 Iberia Parish	5,505,949	774,575	39,128		416,165 A	ssembly Christian	65,581	10,134		9,451
					C	Catholic High School	38,609	17,218	:	28,116
					E	piphany Day School	0	4,655		1,670
					F	lighland Baptist	0	8,794		11,154
					S	St. Edwards	32,834	5,589		6,530
					E	quit. Share Total by Pgm:	137,024	46,390	:	56,921



### **Private Schools Allocation Report by District**

Year • 2020

Printed On: 1/16/2020 5:53 PM

LEA	Title I Allocation	Title II Allocation	Title III Allocation	Title III Imm Alloc	Title IV Allocation			Equita	ble Share by Title	
							Title I	Title II	Title III Title III Imm Title IV	
024 Iberville Parish	1,787,512	288,279			139,611	St. John Elementary School	74,201	19,682	9,682	
						St. John Middle & High School	0	0	0	I
						Equit. Share Total by Pgm:	74,201	19,682	9,682	

Louisiana Department of Education

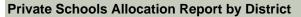
### **Private Schools Allocation Report by District**

Year • 2020

Printed On: 1/16/2020 5:53 PM

LEA	Title I Allocation	Title II Allocation	Title III Allocation	Title III Imm Alloc	Title IV Allocation			Equital	ole Share by Title	
							Title I	Title II	Title III Title III Imm	Title IV
026 Jefferson Parish	25,359,400	3,247,251	949,806	180,510	1,964,557	Academy of Our Lady	193,580	38,815		27,587
						Archbishop Chapelle High School	67,988	40,274		28,624
						Archbishop Rummel Jr./Sr. High School	43,497	48,008		34,120
						Archbishop Shaw High School	141,642	31,957		22,712
						Arden Cahill Academy	0	0		0
						Atonement Lutheran School	1,138	13,717		9,749
						Christ the King School	66,130	12,330		8,763
						Concordia Lutheran School	38,798	4,451		3,163
						Conquering Word Christian Academy	16,588	584		415
						Crescent City Christian School	40,869	26,339		18,719
						Ecole Classique	0	0		0
						Faith Lutheran School	20,578	5,764		4,096
						Immaculate Conception School	182,033	29,914		21,260
						Islamic School of Greater New Orleans	33,148	7,004	100	4,978
						Jewish Community Day School	0	0		0
						John Curtis Christian School	0	61,066		43,402
						Kehoe-France School	0	0		0

Louisiana Department of Education



Year • 2020

Printed On: 1/16/2020 5:53 PM

LEA	Title I Allocation	Title II Allocation	Title III Allocation	Title III Imm Alloc	Title IV Allocation			Fouital	ble Share by Title	
	, incoarton	, mooulon	, moodalon		, moouton		Title I	Title II	-	itle IV
026 Jefferson Parish	25,359,400	3,247,251	949,806	180,510	1,964,557	Lutheran High School	59,889	6,056	2	4,305
						Memorial Baptist School	0	0		0
						Metairie Park Country Day School	0	0		0
						Muslim Academy	150,523	20,210	14	4,364
						Our Lady of Divine Providence	77,505	0		0
						Our Lady of Perpetual Help	184,689	13,060	ç	9,282
						Our Lady of Prompt Succor	443,530	24,077	17	7,112
						Ridgewood Preparatory School	0	14,592	10	0,371
						St. Angela Merici School	29,902	19,699	14	4,001
						St. Ann School	53,886	44,871	31	1,890
						St. Anthony School	103,961	14,738	10	0,475
						St. Benilde School	27,882	14,300	10	0,163
						St. Catherine of Sienna School	5,628	51,946	36	6,920
						St. Christopher School	69,211	27,579	19	9,601
						St. Clement of Rome School	0	26,558	18	8,875
						St. Cletus School	89,184	21,158	15	5,038
						St. Edward the Confessor School	47,628	22,545	16	6,023

Louisiana Department of Education

### **Private Schools Allocation Report by District**

Year • 2020

Printed On: 1/16/2020 5:53 PM

LEA	Title I Allocation	Title II Allocation	Title III Allocation	Title III Imm Alloc	Title IV Allocation			Fouital	ble Share by Title	
	/ inocation	/ moouton	/ libballon		/ inocation		Title I	Title II	Title III Title III Imm	Title IV
026 Jefferson Parish	25,359,400	3,247,251	949,806	180,510	1,964,557	St. Elizabeth Ann Seton School	15,150	26,412	100	18,771
						St. Francis Xavier School	26,554	22,837		16,230
						St. Louis King of France School	0	10,287		7,311
						St. Martin's Episcopal School	0	35,094		24,942
						St. Mary Magdalen School	0	13,789		9,800
						St. Matthew the Apostle School	21,066	17,073		12,134
						St. Philip Neri School	35,698	32,030		22,764
						St. Rita School (Harahan)	42,170	21,888		15,556
						St. Rosalie School	113,675	22,253		15,816
						Stepping Stones Montessori School	0	0		0
						Torah Academy	22,166	2,335		1,659
						Victory Christian Academy	13,082	0		0
						Visitation of Our Lady School	124,487	29,768	100	21,157
						Weatherford School	16,498	0		0
						De La Salle Jr./Sr. High School	50,329	0		0
						Holy Rosary School	13,542	0		0
						McMillian's First Steps CCDC	26,908	0		0



### **Private Schools Allocation Report by District**

Year • 2020

Printed On: 1/16/2020 5:53 PM

LEA	Title I Allocation	Title II Allocation	Title III Allocation	Title III Imm Alloc	Title IV Allocation			Equitat	ble Share by Title	
							Title I	Title II	Title III Title III Imm	Title IV
026 Jefferson Parish	25,359,400	3,247,251	949,806	180,510	1,964,557	St. Alphonsus School	23,975	0		0
						St. Andrew the Apostle School	12,402	0		0
						St. Augustine Senior High School	62,287	0		0
						St. John Lutheran	0	0		0
						St. Katharine Drexel Preparatory School	32,805	0		0
						St. Mary's Academy	18,149	0		0
						St. Rita School	14,541	0		0
						St. Stephen School	12,557	0		0
						Boutte Christian Academy	23,022			0
						Sacred Heart of Jesus School	6,121			0
						St. Charles Borromeo School	0			0
						St. Therese Academy/Exceptional Learners		8,755		6,223
						Equit. Share Total by Pgm:	2,916,59 1	884,13 3	300	628,37 1



### **Private Schools Allocation Report by District**

Year • 2020

Printed On: 1/16/2020 5:53 PM

LEA	Title I Allocation	Title II Allocation	Title III Allocation	Title III Imm Alloc	Title IV Allocation	Private School		Equita	ble Share by Title	
							Title I	Title II	Title III Title III Imm	Title IV
027 Jefferson Davis	1,657,249	311,092			134,344 O	ur Lady Immaculate	13,868	10,196		4,344
Parish					B	ethel Christian School	6,660	18,796		3,091
					Ed	quit. Share Total by Pgm:	20,528	28,992		7,435

Louisiana Department of Education

### **Private Schools Allocation Report by District**

Year • 2020

Printed On: 1/16/2020 5:53 PM

LEA	Title I Allocation	Title II Allocation	Title III Allocation	Title III Imm Alloc	Title IV Allocation			Equital	ble Share by Title	
							Title I	Title II	Title III Title III Imm	Title IV
028 Lafayette Parish	12,142,217	1,703,690	202,079	30,962	886,307	Holy Family School	146,740	160,72 3		62,312
						St. Leo Seton	18,585	16,097		8,518
						Our Lady of Fatima		26,927		14,246
						St. Pius	7,434	21,267		11,252
						Cathedral Carmel		24,607		13,018
						Teurlings Catholic High	17,346	26,329		13,930
						St. Genevieve Elementary/Middle	9,912	17,787		9,410
						St. Cecilia Catholic School		15,537		8,220
						Carencro Catholic	15,487	7,628		4,036
						Sts. Peter and Paul	21,063	11,565		6,119
						John Paul the Great		11,037		5,840
						Lafayette Christian Academy		13,850		7,327
						Ascension Episcopal		25,099		13,279
						The Church Academy	19,824	1,301		688
						Gethsemane Christian Academy	7,434	1,512		800
						St. Thomas More		34,133		18,059
						Equit. Share Total by Pgm:	263,825	415,39 9		197,05 4

Louisiana Department of Education

### **Private Schools Allocation Report by District**

Year • 2020

Printed On: 1/16/2020 5:53 PM

LEA	Title I Allocation	Title II Allocation	Title III Allocation	Title III Imm Alloc	Title IV Allocation			Equita	ble Share by Title	)
							Title I	Title II	Title III Title II	I Imm Title IV
029 Lafourche Parish	4,522,975	835,559	43,041	7,064	352,569	St. Joseph Elementary School	18,207	35,718	0	0 18,345
						Holy Savior Catholic School	10,262	4,756	0	0 3,205
						Holy Rosary Catholic School	17,648	8,525	0	0 3,961
						St. Genevieve Catholic School	22,494	18,148	0	0 15,782
						St. Mary's Nativity Catholic School	25,479	6,917	0	0 3,725
						E D White Catholic High School	0	31,690	0	0 18,120
						eLearning Academy	0	0	0	0
						Equit. Share Total by Pgm:	94,090	105,75 4	0	0 63,138



### **Private Schools Allocation Report by District**

Year • 2020

Printed On: 1/16/2020 5:53 PM

LEA	Title I Allocation	Title II Allocation	Title III Allocation	Title III Imm Alloc	Title IV Allocation			Equita	ble Share by Title	
							Title I	Title II	Title III Title III Imm	Title IV
031 Lincoln Parish	2,720,133	321,919	21,079	5,110	212,451	Bethel Christian School	9,016	1,036		0
						New Living Word	9,401	474		0
						Montessori of Ruston (Wildflower)	0	1,053		0
						Equit. Share Total by Pgm:	18,417	2,563		0



### **Private Schools Allocation Report by District**

Year • 2020

Printed On: 1/16/2020 5:53 PM

LEA	Title I Allocation	Title II Allocation	Title III Allocation	Title III Imm Alloc	Title IV Allocation	Private School		Equita	ble Share by Title	
							Title I	Title II	Title III Title III Imm	Title IV
033 Madison Parish	1,870,325	97,577				adison STEAM cademy		0		0
					Та	allulah Academy	0	15,195		22,921
					E	quit. Share Total by Pgm:	0	15,195		22,921



Year • 2020

Printed On: 1/16/2020 5:53 PM

LEA	Title I Allocation	Title II Allocation	Title III Allocation	Title III Imm Alloc	Title IV Allocation	Private School		Equita	ble Share by Title	
							Title I	Title II	Title III Title III Imm	Title IV
034 Morehouse	3,231,721	259,241		0	264,856 Pr	airie View Academy		2,724		2,896
Parish					Ec	uit. Share Total by Pgm:		2,724		2,896




Year • 2020

Printed On: 1/16/2020 5:53 PM

LEA	Title I Allocation	Title II Allocation	Title III Allocation	Title III Imm Alloc	Title IV Allocation	Private School		Equita	ble Share by Title	
							Title I	Title II	Title III Title III Imm	Title IV
035 Natchitoches	3,499,027	362,519		1,578	273,285 St	. Mary's Catholic School	23,103	783		118
Parish					Ec	uit. Share Total by Pgm:	23,103	783		118

Louisiana Department of Education




Year • 2020

Printed On: 1/16/2020 5:53 PM

LEA	Title I Allocation	Title II Allocation	Title III Allocation	Title III Imm Alloc	Title IV Allocation	Private School		Fauital	ole Share by Title		
	, moodalon	, moodhorr	, moodion		, mooudon		Title I	Title II	Title III Title III Im	m	Title IV
036 Orleans Parish	9,267,052	280,129	18,554	3,682	439,637	Academy of the Sacred Heart	0	21,011	0	0	21,028
						Bishop McManus	198,209	4,226	0	0	3,366
						Brother Martin Junior High	0	21,700	0	0	17,282
						Brother Martin Senior High	0	31,719	0	0	25,261
						Cabrini High School	91,310	18,661	0	0	14,862
						Calvary Baptist School	0	3,419	0	0	2,723
						Cathedral Montessori	0	475	0	0	378
						Christian Brothers	40,087	36,989	0	0	29,459
						DeLaSalle Junior High	73,493	10,256	0	0	8,168
						DeLaSalle Senior High	0	17,331	0	0	13,803
						Ecole Bilingue la Nouvelle	13,362	8,405	0	0	6,693
						Good Shepherd	314,017	12,488	0	0	9,946
						Holy Cross	0	45,726	0	0	36,417
						Holy Name of Jesus	0	20,893	0	0	16,639
						Holy Rosary Academy	0	0	0	0	0
						Holy Rosary High School	0	0	0	0	0
						Hype Academy	17,817	380	0	0	303
						Jesuit Junior High	40,087	26,828	0	0	21,366
						Jesuit Senior High	53,450	38,366	0	0	30,555
						Life of Christ Christian Academy	40,087	950	0	0	756

Louisiana Department of Education



Year • 2020

Printed On: 1/16/2020 5:53 PM

LEA	Title I Allocation	Title II Allocation	Title III Allocation	Title III Imm Alloc	Title IV Allocation			Fauital	ble Share by Title		
	/ moodilon	/ inocation	/ modulon		/ liooutori		Title I	Title II	Title III Title III	lmm	Title IV
036 Orleans Parish	9,267,052	280,129	18,554	3,682	439,637	Light City Christian Academy	71,266	1,519	0	0	1,210
						McMillians First Steps Academy	236,070	6,220	0	0	4,954
						Mount Carmel Academy	48,996	58,404	0	0	46,514
						New Orleans Adventist Academy	53,450	1,472	0	0	1,172
						Raphael Academy	0	712	0	0	567
						Resurrection of Our Lord	483,275	18,566	0	0	14,786
						St. Alphonsus	305,109	9,687	0	0	7,714
						St. Andrew the Apostle	57,904	16,049	0	0	12,782
						St. Andrew Episcopal School	0	6,078	0	0	4,840
						St. Augustine High School	665,895	25,403	0	0	20,232
						St. Benedict the Moor	104,672	2,707	0	0	2,156
						St. Dominic	48,996	28,063	0	0	22,349
						St. George's Episcopal	0	11,681	0	0	9,303
						St. Joan of Arc	216,026	7,882	0	0	6,277
						St. John Lutheran	167,030	6,268	0	0	4,992
						St. Katharine Drexel Preparatory School	227,161	7,455	0	0	5,937
						St. Leo the Great	369,694	10,304	0	0	8,206
						St. Mary's Academy	570,131	23,124	0	0	18,416
						St. Mary's Dominican High	0	42,165	0	0	33,581

Louisiana Department of Education

### **Private Schools Allocation Report by District**

Year • 2020

Printed On: 1/16/2020 5:53 PM

LEA	Title I Allocation	Title II Allocation	Title III Allocation	Title III Imm Alloc	Title IV Allocation			Equital	ole Share by T	itle	
							Title I	Title II	Title III Title		Title IV
036 Orleans Parish	9,267,052	280,129	18,554	3,682	439,637	′ St. Michael Special School	0	6,885	0	0	5,484
						St. Paul's Episcopal	0	9,876	0	0	7,866
						St. Pius X School	24,498	20,085	0	0	15,996
						St. Rita School	171,485	8,120	0	0	6,467
						St. Stephen School	198,209	7,645	0	0	6,088
						Stuart Hall School for Boys	0	13,438	0	0	10,702
						The Louise McGehee School	0	19,943	0	0	15,883
						Trinity Episcopal School	0	14,340	0	0	11,420
						Ursuline Academy	2,227	15,100	0	0	12,026
						Ursuline Elementary Academy	2,227	11,823	0	0	9,416
						Waldorf School of New Orleans	26,725	5,650	0	0	4,500
						Academy of Our Lady	20,044		0	0	
						Archbishop Shaw	22,271		0	0	
						Christ the King	17,817		0	0	
						Crescent City Christian School	13,362		0	0	
						Immaculate Conception School	13,362		0	0	
						St. Angela Merici	28,952		0	0	
						St. Ann School	2,227		0	0	



### **Private Schools Allocation Report by District**

Year • 2020

Printed On: 1/16/2020 5:53 PM

LEA	Title I Allocation	Title II Allocation	Title III Allocation	Title III Imm Alloc	Title IV Allocation			Equita	ble Share by Tit	le
							Title I	Title II	Title III Title	III Imm Title IV
036 Orleans Parish	9,267,052	280,129	18,554	3,682	439,637	St. Anthony School	89,083		0	0
						St. Christopher School	2,227		0	0
						St. Francis Xavier	11,135		0	0
						Torah Academy	24,499		0	0
						Equit. Share Total by Pgm:	5,177,94 4	736,48 7	0	0 590,84 1

Louisiana Department of Education

### **Private Schools Allocation Report by District**

Year • 2020

Printed On: 1/16/2020 5:53 PM

LEA	Title I Allocation	Title II Allocation	Title III Allocation	Title III Imm Alloc	Title IV Allocation	Private School		Equita	ble Share by Title	
							Title I	Title II	Title III Title III Imm	Title IV
037 Ouachita Parish	6,678,161	1,085,929	32,565		519,091	Our Lady of Fatima	56,939			
						Ouachita Christian		19,965		14,373
						Claiborne Christian		8,389		4,669
						Northeast Baptist		12,200		5,544
						River Oaks		16,491		4,669
						Prevailing Faith Academy	22,006			
						St. Frederick High School	3,885			
						Ques Tech Learning	6,474			
						Equit. Share Total by Pgm:	89,304	57,045		29,255



### **Private Schools Allocation Report by District**

Year • 2020

Printed On: 1/16/2020 5:53 PM

LEA	Title I Allocation	Title II Allocation	Title III Allocation	Title III Imm Alloc	Title IV Allocation	Private School		Equita	ble Share by Title	
							Title I	Title II	Title III Title III Imm	Title IV
038 Plaquemines Parish	824,906	236,507	17,292	4,734	64,428 Ou He	ır Lady of Perpetual Ip	2,006	7,751		260
					Eq	uit. Share Total by Pgm:	2,006	7,751		260



### **Private Schools Allocation Report by District**

Year • 2020

Printed On: 1/16/2020 5:53 PM

LEA	Title I Allocation	Title II Allocation	Title III Allocation	Title III Imm Alloc	Title IV Allocation			Equita	ble Share by Title	
							Title I	Title II	Title III Title III Imm	Title IV
039 Pointe Coupee Parish	1,145,804	171,053			89,491	Catholic of Pointe Coupee 76%	86,592	79,893		20,515
						False River Academy- 24%	72,744	27,042		5,076
						Equit. Share Total by Pgm:	159,336	106,93 5		25,591

Louisiana Department of Education

## **Private Schools Allocation Report by District**

Year • 2020

Printed On: 1/16/2020 5:53 PM

LEA	Title I Allocation	Title II Allocation	Title III Allocation	Title III Imm Alloc	Title IV Allocation			Equital	ole Share by Title	
							Title I	Title II	•	Title IV
040 Rapides Parish	8,541,639	1,398,509	63,867	4,058	675,242	Alexandria Country Day School	0	27,511		
						Grace Christian School	0	0		
						Holy Savior Menard High School	32,393	36,093		16,670
						Montessori Educational Center	0	4,981		4,471
						Our Lady of Prompt Succor	33,268	15,610		12,998
						St. Frances Cabrini School	112,063	11,583		8,041
						Trinity High School	0	0		
						University Academy of Central LA	0	7,317		6,932
						Equit. Share Total by Pgm:	177,724	103,09 5		49,112



Year • 2020

LEA	Title I Allocation	Title II Allocation	Title III Allocation	Title III Imm Alloc	Title IV Allocation	Private School		Equita	ble Share by Tit	le	
							Title I	Title II	Title III Title I	ll Imm	Title IV
041 Red River Parish	868,249	99,479			72,004 Riv	verdale Academy	0	11,393	0	0	9,280
					Eq	uit. Share Total by Pgm:	0	11,393	0	0	9,280



Year • 2020

LEA	Title I Allocation	Title II Allocation	Title III Allocation	Title III Imm Alloc	Title IV Allocation	Private School		Equita	ble Share by Title	
							Title I	Title II	Title III Title III Imm	Title IV
042 Richland Parish	1,961,815	186,778			131,816 Riv	verfield Academy		21,205		0
					Eq	uit. Share Total by Pgm:		21,205		0



## **Private Schools Allocation Report by District**

Year • 2020

Printed On: 1/16/2020 5:53 PM

LEA	Title I Allocation	Title II Allocation	Title III Allocation	Title III Imm Alloc	Title IV Allocation	Private School		Equita	ble Share by Title	
							Title I	Title II	Title III Title III	Imm Title IV
044 St. Bernard Parish	2,997,513	498,720	53,139	10,596		Ir Lady of Prompt	53,141	15,250	0	0 14,315
					Eq	uit. Share Total by Pgm:	53,141	15,250	0	0 14,315



## **Private Schools Allocation Report by District**

Year • 2020

Printed On: 1/16/2020 5:53 PM

LEA	Title I Allocation	Title II Allocation	Title III Allocation	Title III Imm Alloc	Title IV Allocation	Private School		Equita	ble Share by Title		
							Title I	Title II	Title III Title III Imn	n Title l'	V
045 St. Charles	1,686,373	496,090	17,040	3,231	131,711	Boutte Christian Academy	49,850	10,284	0 0	) 4,34	-5
Parish						St. Charles Borromeo School	13,684	23,669	0 0	) 1,19	3
						Equit. Share Total by Pgm:	63,534	33,953	0 (	) 5.53	8



## **Private Schools Allocation Report by District**

Year • 2020

Printed On: 1/16/2020 5:53 PM

LEA	Title I Allocation	Title II Allocation	Title III Allocation	Title III Imm Alloc	Title IV Allocation	Private School		Equita	ble Share by Title	
							Title I	Title II	Title III Title III Imm Title	IV
047 St. James Parish	1,006,705	186,666	1,515		79,434 St	. Peter Chanel	10,629	10,466	3,93	)38
					Eq	uit. Share Total by Pgm:	10,629	10,466	3,9	)38

Louisiana Department of Education

## **Private Schools Allocation Report by District**

Year • 2020

Printed On: 1/16/2020 5:53 PM

1.0/

LEA	Title I Allocation	Title II Allocation	Title III Allocation	Title III Imm Alloc	Title IV Allocation	Private School		Equital	ble Share by Title	
							Title I	Title II	Title III Title III Imm	Title IV
048 St. John the	2,474,132	382,359	19,312	6,012	202,900	Ascension of Our Lord	19,538	4,391		4,450
Baptist Parish						Riverside Academy	35,627	11,544		11,700
						St. Joan of Arc	31,797	5,568		5,644
						St. Peter School	25,667	2,399		2,432
						St. Charles Catholic	36,010	9,371		9,498
						Boutte Christian Academy	1,532	0		0
						St. Charles Borromeo	1,532	0		0
						Equit. Share Total by Pgm:	151,703	33,273		33,724

Louisiana Department of Education

## **Private Schools Allocation Report by District**

Year • 2020

Printed On: 1/16/2020 5:53 PM

LEA	Title I Allocation	Title II Allocation	Title III Allocation	Title III Imm Alloc	Title IV Allocation			Equital	ble Share by Title	
							Title I	Title II	Title III Title III Imm	Title IV
049 St. Landry Parish	7,843,106	849,013	20,069	1,578	612,572	Family Worship Christian Academy	120,933	9,020	0	6,522
						Opelousas Catholic School	61,626	50,887	400	28,269
						St. Ignatius Catholic School	29,191	16,660	400	21,052
						St. Edmund Catholic School	20,110	28,032		13,234
						Academy of the Sacred Heart		10,976		9,169
						Westminster Christian Academy		43,806		32,287
						Family Word Ministries		1,266		983
						Berchmans Academy of the Sacred Heart		5,695		4,423
						Equit. Share Total by Pgm:	231,860	166,34 2	800	115,93 9



## **Private Schools Allocation Report by District**

Year • 2020

Printed On: 1/16/2020 5:53 PM

LEA	Title I Allocation	Title II Allocation	Title III Allocation	Title III Imm Alloc	Title IV Allocation			Equita	ble Share by Title	
							Title I	Title II	Title III Title III Imm	Title IV
050 St. Martin Parish	3,084,639	466,438	14,768	3,532	228,837	St. Bernard Elementary	47,631	30,628	0	12,904
						Episcopal School of Acadiana		47,120	0	19,853
						Evangel Christian House		784	0	331
						Equit. Share Total by Pgm:	47,631	78,532	0	33,088



## **Private Schools Allocation Report by District**

Year • 2020

Printed On: 1/16/2020 5:53 PM

LEA	Title I Allocation	Title II Allocation	Title III Allocation	Title III Imm Alloc	Title IV Allocation	Private School		Equita	ble Share by Title	
							Title I	Title II	Title III Title III Imm	Title IV
051 St. Mary Parish	3,573,292	554,028	62,227	10,972	279,086 (	Central Catholic School	40,088	22,085		10,603
					ŀ	anson Memorial School	21,476	8,462		4,062
						St. John Elementary School	16,465	5,588		2,682
					E	Equit. Share Total by Pgm:	78,029	36,135		17,347

Louisiana Department of Education

## **Private Schools Allocation Report by District**

Year • 2020

Printed On: 1/16/2020 5:53 PM

LEA	Title I Allocation	Title II Allocation	Title III Allocation	Title III Imm Alloc	Title IV Allocation			Equital	ble Share by Title	
							Title I	Title II	Title III Title III Imm	Title IV
052 St. Tammany Parish	7,932,470	1,831,935	114,608	25,626	619,552	Archbishop Hannan High School	0	25,283	1,704	740
						Children's College	0	402	0	
						Christ Episcopal School	21,904	42,088	0	2,319
						First Baptist Christian	9,735	9,626	0	
						Lakeside Christian	13,386	2,962	0	
						Mary Queen of Peace	1,217	18,645	0	181
						Northlake Christian	0	44,774	0	1,197
						Our Lady of Lourdes	23,121	10,691	5,112	490
						Our Lady of the Lake	6,085	24,345	3,408	359
						Pope John Paul II	7,301	19,321	0	
						St. Margaret Mary	37,724	15,360	6,817	26
						St. Paul's High School	0	49,056	0	701
						St. Peter School	18,254	27,440	0	1,025
						St. Scholastica Academy	0	19,187		
						Equit. Share Total by Pgm:	138,727	309,18 0	17,041	7,038

Louisiana Department of Education

## **Private Schools Allocation Report by District**

Year • 2020

Printed On: 1/16/2020 5:53 PM

LEA	Title I Allocation	Title II Allocation	Title III Allocation	Title III Imm Alloc	Title IV Allocation			Equital	ble Share by Title	
							Title I	Title II	-	Title IV
053 Tangipahoa Parish	9,068,477	1,192,752	57,430	11,573	712,347	Emmanuel Seventh Day Adventist School	11,828	1,396		515
						Holy Ghost	32,791	27,832		17,301
						Mater Dolorosa	42,469	8,275		5,279
						Oak Forest	47,133	60,871	:	20,896
						Oaks Montessori	946	4,657		1,686
						St Joseph	21,556	23,872		14,866
						St Thomas Aquinas Regional High School	4,713	15,568		9,761
						Trafton Academy	0	14,750		6,675
						Courtney Christian	0	0		8,518
						Equit. Share Total by Pgm:	161,436	157,22 1		85,497



Year • 2020

LEA	Title I Allocation	Title II Allocation	Title III Allocation	Title III Imm Alloc	Title IV Allocation	Private School		Equita	ble Share by Title	
							Title I	Title II	Title III Title III Imm	Title IV
054 Tensas Parish	667,061	33,596			51,800 Te	ensas Academy	61,846	7,162		11,133
					Ed	quit. Share Total by Pgm:	61,846	7,162		11,133

Louisiana Department of Education

## **Private Schools Allocation Report by District**

Year • 2020

Printed On: 1/16/2020 5:53 PM

LEA	Title I Allocation	Title II Allocation	Title III Allocation	Title III Imm Alloc	Title IV Allocation			Equita	ble Share b	oy Title	
							Title I	Title II	Title III 7	Title III Imm	Title IV
055 Terrebonne	7,689,518	1,056,507	80,024	2,179	602,527	Covenant Christian	0	31,207	2,350	0	11,542
Parish						Houma Christian	0	45,528	3,428	0	16,935
						Maria Immacolata Elementary Catholic	48,417	9,476	713	0	4,931
						Messiah Montesorri	0	5,914	445	0	3,747
						St. Bernadette Elementary Catholic	12,845	25,792	1,942	0	9,945
						St. Francis Elementary Catholic	22,727	41,039	3,090	0	15,311
						St. Gregory Elementary Catholic	29,643	7,338	553	0	2,992
						St. Matthew's Episcopal	0	11,186	842	0	4,137
						Vandebilt Catholic High School	13,834	57,711	0	0	25,768
						Equit. Share Total by Pgm:	127,466	235,19 1	13,363	0	95,308



Year • 2020

LEA	Title I Allocation	Title II Allocation	Title III Allocation	Title III Imm Alloc	Title IV Allocation	Private School		Equita	ble Share by Tit	le	
							Title I	Title II	Title III Title I	ll Imm	Title IV
056 Union Parish	1,404,737	134,689	15,904	1,653	118,776 Ur	nion Christian Academy	0	10,711	0	0	1,404
					Eq	uit. Share Total by Pgm:	0	10,711	0	0	1,404

Louisiana Department of Education

## **Private Schools Allocation Report by District**

Year • 2020

Printed On: 1/16/2020 5:53 PM

LEA	Title I Allocation	Title II Allocation	Title III Allocation	Title III Imm Alloc	Title IV Allocation	Private School		Equital	ble Share by Title	
							Title I	Title II	Title III Title III Imm	Title IV
057 Vermilion Parish	3,099,485	504,671	19,943		242,080 M	. Carmel Elementary	14,801	13,886		3,866
					M	altrait Elementary	6,728	4,183		3,866
					Ve	ermilion Catholic High	12,783	10,436		3,866
					Lig	ghthouse Christian High	51,805	3,579		3,866
					Ec	uit. Share Total by Pgm:	86,117	32,084		15,464



Year • 2020

LEA	Title I Allocation	Title II Allocation	Title III Allocation	Title III Imm Alloc	Title IV Allocation	Private School		Equita	ble Share by Title	е	
							Title I	Title II	Title III Title II	il Imm	Title IV
060 Webster Parish	2,756,573	359,128			234,842 Gle	enbrook School	0	24,504	0	0	10,607
					Eq	uit. Share Total by Pgm:	0	24,504	0	0	10,607



## **Private Schools Allocation Report by District**

Year • 2020

Printed On: 1/16/2020 5:53 PM

LEA	Title I Allocation	Title II Allocation	Title III Allocation	Title III Imm Alloc	Title IV Allocation	Private School		Equita	ble Share by Tit	e	
							Title I	Title II	Title III Title I	ll Imm	Title IV
061 West Baton	1,048,548	216,654	15,273	4,359	88,811 H	oly Family School	28,212	12,919	0	0	6,915
Rouge Parish					Ed	quit. Share Total by Pgm:	28,212	12,919	0	0	6,915

Louisiana Department of Education

## **Private Schools Allocation Report by District**

Year • 2020

Printed On: 1/16/2020 5:53 PM

LEA	Title I Allocation		Title III Allocation	Title III Imm Alloc	Title IV Allocation	Private School		Equita	ble Share by Title	
							Title I	Title II	Title III Title III Imm	Title IV
065 City of Monroe	6,629,833	550,026		0	519,556	Our Lady of Fatima	76,940	21,604		
School District						Jesus Good Shepherd	11,954	25,531		
						Grace Episcopal	941	37,458		
						Prevailing Faith	40,493	1,327		
						Quest TECH Learning	6,462	3,911		
						St. Frederick High	6,396	39,267		
						Equit. Share Total by Pgm:	143,186	129,09 8		



## **Private Schools Allocation Report by District**

Year • 2020

Printed On: 1/16/2020 5:53 PM

LEA	Title I Allocation					Private School	Equitable Share by Title				
							Title I	Title II	Title III Title III Imm	Title IV	
066 City of Bogalusa School District	1,780,696	155,346			126,252	Annunciation Catholic School	29,735	4,167		10,305	
						Bens Ford Christian School	61,653	11,911		16,376	
						Equit. Share Total by Pgm:	91,388	16,078		26,681	



Year • 2020

LEA	Title I Allocation	Title II Allocation	Title III Allocation	Title III Imm Alloc	Title IV Allocation	Private School		Equita	ble Share by T	itle	
							Title I	Title II	Title III Title	III Imm	Title IV
067 Zachary Community School District	879,788	257,979			,	inity Christian Academy uit. Share Total by Pgm:	0 0	1,498 1,498	0 0	0 0	399 399



## **Private Schools Allocation Report by District**

Year • 2020

Printed On: 1/16/2020 5:53 PM

LEA	Title I Allocation	Title II Allocation	Title III Allocation	Title III Imm Alloc	Title IV Allocation	Private School		Equita	ble Share by Title	
							Title I T	Title II	Title III Title III Imm T	Title IV
068 City of Baker	1,118,407	94,074			87,351	St. Francis Xavier	6,683			
School District						Redemptorist Elementary	6,683			
						Cristo Rey	6,685			
						Equit. Share Total by Pgm:	20,051			



## **Private Schools Allocation Report by District**

Year • 2020

Printed On: 1/16/2020 5:53 PM

LEA	Title I Allocation	Title II Allocation	Title III Allocation	Title III Imm Alloc	Title IV Allocation	Private School		Equita	ble Share by Title	9	
							Title I	Title II	Title III Title II	I Imm Title I	V
069 Central	612,091	210,048	18,176	2,555	47,806 0	Central Private School	0	39,341	0	0 7,45	0
Community School District						St. Alphonsus Catholic School	18,175	23,871	0	0 3,192	2
					E	Equit. Share Total by Pgm:	18,175	63,212	0	0 10,642	-2