# Louisiana Believes

## CIS Training for LEA Administrators



### **This Video Includes:**

- Differences between LEA and Site Level Personnel in CIS
- CIS Access points for LEA and Site Level Personnel
- Who can see all the records at a site
- Who can modify personnel records
- Who can evaluate personnel records
- How to add a new person to CIS
- How to move a person between sites of the same LEA
- How to transfer a person from one LEA to another LEA
- How to delete a person from CIS
- Introduction to the *Report Function* to help complete evaluations

#### **LEA vs Site Level Access**

School Session:	2018-2019 🗸	
LEA:		V
School:	LEA-level	~
Last Name Filter:	Go	

#### The Employee Tab in CIS shows four fields:

- School Session (2018-2019)
- LEA (3 digit Sponsor Code and Name)
- School (LEA Level or Site Level)
- Last name filter (only searchable field)

LEA Level employees - Can see data from all sites in the same sponsor code

Site Level employees – Can see only data/evaluate personnel from their specific site

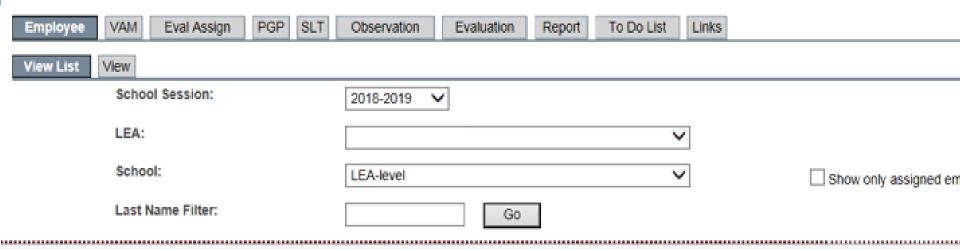
### **LEA Level Employee Roles in CIS**

There are two roles of the LEA level employee in the CIS system:

- 1. LEA Administrator LEA administrators have the ability to *add/edit/move/delete* all user accounts for that LEA and serve as data manager/security coordinator.
- 2. Supervisor Supervisors *have view only* access to all user accounts at that LEA. This role is for administrative positions that would like to see the data for district/school level planning and/or evaluate leaders at the site level.

These two positions should be listed under the *Job Title* of <u>*Other*</u> as they are not positions that are traditionally evaluated by Compass.





Employee Name	Job Title	Eval. Type	Evaluator	PGP	Obs.	SLT	VAM	Eval Submitted	Final Eval
	Other			Does not Exist	0	0			
	Other			Does not Exist	0	0			
	Other			Does not Exist	0	0			
	Other			Does not Exist	0	0			
	Other			Does not Exist	0	0			
	Other			Does not Exist	0	0			
	Other			Does not Exist	0	0			
	Other			Does not Exist	0	0			

### **Site Level Employees in CIS**

There are three roles of the Site Level Employee:

- 1. Supervisor Supervisors have view only access to all user accounts at that site.
- Evaluator Evaluators are entered as the <u>04 Principal/AP job type</u> and serve as evaluators for personnel at that site. The evaluator can see all personnel at this site.
- 3. Employee Employees consist of the <u>01 Teacher, 02 Librarian, or 03 Counselor</u> and require an evaluator to be assigned to them from this site. Employees can only see his/her own record.



a

le Compass

Close |

Employee	VAM	Eval Assign	PGP	SLT	Observation	Evaluation	Report	To Do List	Links	
View List	View									
	Schoo	ol Session:			2018-2019	<b>~</b>				
	LEA:							~	·	
	Schoo	ol:						~	·	Show only assigned employees
	Last N	ame Filter:				Go				

Employee Name	Job Title	Eval. Type	Evaluator	PGP	Obs.	SLT	VAM	Eval Submitted	Final Eval	Inc. Eval.	
	Teacher			Does not Exist	0	0					^
	Teacher			Does not Exist	0	0					
	Teacher			Does not Exist	0	0					
	Teacher			Does not Exist	0	0					
	Teacher			Does not Exist	0	0					
	Principal/AP			Does not Exist	0	0					
	Teacher			Does not Exist	0	0					
	Teacher			Does not Exist	0	0					
	Teacher			Does not Exist	0	0					
	Teacher			Does not Exist	0	0					
	Teacher			Does not Exist	0	0					
	Teacher			Does not Exist	0	0					
	Librarian			Does not Exist	0	0					
	Counselor			Does not Exist	0	0					
	Teacher			Does not Exist	0	0					

#### **Setting the Levels**

If you are the LEA Administrator, then you have the *ability to add/edit/move/delete* records in you LEA. (See Video 2)

#### To select a record:

- 1. Go to the *Employee* tab at the top
- 2. Using *View List* select the site you would like to view
- 3. Click on the *User* you want to edit (the line turns yellow)
- 4. Click on *Maintain* (allows for update, add, or delete of selected user)

\* User must be selected to update and not selected to add

View List	View Maintain Rollover	View Grievance		
	School Session:	2018 - 2019		
	Social Security Number:			
	LEA:		✓ *	
	Transfer to LEA	Select One To Indicate Transfer	$\sim$	
	Name:	*		*
		(First) (Middle)	(Last)	(Suffix)
	Job Title	99 - Other 💙 *		
	District Employee Hire Date:			
	Certified Evaluator?	⊖Yes  ●No *		
	Homebase School:	Lea-level	✓ *	
	User Group:	LEA Administrator	✓ *	
	Reason for Incomplete Evaluat	ion: Select one if applicable	~	
		Last Updated: 9/11/2018 12:00 AM		
		By: ROLLOVER		
•		Update Add	Delete	Cancel

### Who can Modify Records in CIS?

The only User Group that can modify records in the CIS system is the LEA Administrator.

**LEA Administrator** – LEA administrators are found at the LEA Level and have the ability to *add/edit/move/delete* all user accounts for that LEA and serve as data manager/security coordinator. This position should be held by personnel that is not evaluated by Compass. Each LEA may have more than one LEA Administrator if desired.

\* If you are a single site sponsor, this role should not be given to the a principal or teacher if possible as one account cannot serve multiple roles.

#### User Groups in CIS and how they work

There are three user groups beyond the LEA Administrator:

- Supervisor Can be at the LEA level or Site level, should be listed as <u>99 Other</u>, and if they are *Certified Evaluators* they can be the evaluator of the Leaders. Supervisors can see all personnel at this site.
- Evaluator found at the Site Level, should be listed as the <u>04 Principal/AP job type</u> and serve as evaluators for employees at that site. The evaluator can see all personnel at this site.
- 3. Employee Employees consist of the <u>01 Teacher, 02 Librarian, or 03 Counselor</u> and require an evaluator to be assigned to them from this site. Employees can only see his/her own record.

For assistance, contact: <u>SecurityDOE@la.gov</u> 11



a

le Compass

Close |

Employee	VAM	Eval Assign	PGP	SLT	Observation	Evaluation	Report	To Do List	Links	
View List	View									
	Schoo	ol Session:			2018-2019	<b>~</b>				
	LEA:							~	·	
	Schoo	ol:						~	·	Show only assigned employees
	Last N	ame Filter:				Go				

Employee Name	Job Title	Eval. Type	Evaluator	PGP	Obs.	SLT	VAM	Eval Submitted	Final Eval	Inc. Eval.	
	Teacher			Does not Exist	0	0					^
	Teacher			Does not Exist	0	0					
	Teacher			Does not Exist	0	0					
	Teacher			Does not Exist	0	0					
	Teacher			Does not Exist	0	0					
	Principal/AP			Does not Exist	0	0					
	Teacher			Does not Exist	0	0					
	Teacher			Does not Exist	0	0					
	Teacher			Does not Exist	0	0					
	Teacher			Does not Exist	0	0					
	Teacher			Does not Exist	0	0					
	Teacher			Does not Exist	0	0					
	Librarian			Does not Exist	0	0					
	Counselor			Does not Exist	0	0					
	Teacher			Does not Exist	0	0					

Security	Employ	ee	VAM	Eval Assign	PGP	SLT Observation Evaluation F		Report	To Do List	Links		
View List	View	Mai	ntain	Request Sc	ore Inva	lidation	Report	Grievance				
	Scho	ool Se	ession:		20	18-201	• 🗸					
	LEA	:			1					~		
	Scho	ool:								~		Show only assigned em
			e Filter:					òo				

Employee Name	Job Title	Eval. Type	Evaluator	PGP	Obs.	SLT	VAM	Eval Submitted	Final Eval
	Teacher	[]		Does not Exist	0	0			
	Principal/AP			Does not Exist	0	0			
	Teacher			Does not Exist	0	0			
	Teacher			Does not Exist	0	0			
	Teacher			Does not Exist	0	0			
	Teacher			Does not Exist	0	0			
	Teacher			Does not Exist	0	0			
	Teacher			Does not Exist	0	0			
	Teacher			Does not Exist	0	0			

#### Louisiana Believes

Compass

-12-

#### **Setting the Levels**

If you are the LEA Administrator, then you have the *ability to add/edit/move/delete* records in you LEA.

#### To select a record:

- 1. Go to the *Employee* tab at the top
- 2. Using *View List* select the site you would like to view
- 3. Click on the *User* you want to edit (the line turns yellow)
- 4. Click on *Maintain* (allows for update, add, or delete of selected user)

\* User must be selected to update and not selected to add

View List	View Maintain Rollover	View Grievance		
	School Session:	2018 - 2019		
	Social Security Number:			
	LEA:		✓ *	
	Transfer to LEA	Select One To Indicate Transfer	$\sim$	
	Name:	*		*
		(First) (Middle)	(Last)	(Suffix)
	Job Title	99 - Other 💙 *		
	District Employee Hire Date:			
	Certified Evaluator?	⊖Yes  ●No *		
	Homebase School:	Lea-level	✓ *	
	User Group:	LEA Administrator	✓ *	
	Reason for Incomplete Evaluat	ion: Select one if applicable	~	
		Last Updated: 9/11/2018 12:00 AM		
		By: ROLLOVER		
•		Update Add	Delete	Cancel

### **Adding New Personnel**

Securit

View L

?

Without selecting anyone on View List click on the *Maintain* tab:

- 1. Enter the SSN
- 2. Click Add at the bottom
- 3. Enter the First and Last Name
- 4. Enter the Job Title
- 5. Enter if the person is a Certified Evaluator
- 6. Enter the Homebase School
- 7. Enter the User Group
- 8. Click Add

y	Employee VAM Eval Assign P	GP SLT Observation	Evaluation Report	To Do List Links			
ist	View Maintain Request Score	Invalidation Report	Grievance				
	School Session:	2018 - 2019					
	Social Security Number:	*					
	LEA:	003 - Ascension Parish	✓ *				
	Transfer From LEA	Select One To Indicate Trans	sfer	~			
	Name:	*					
		(First)	(Middle)	(Last)			
	Job Title	*					
	District Employee Hire Date:						
	Certified Evaluator?	Yes No *					
	Homebase School:	Select One		× *			
	User Group:	Select One		*			
	Reason for Incomplete Evaluation:			$\checkmark$			
		Last Updated:					
		By:					
		Update	Add	Delete			

### **Modifying Personnel**

0

- Select the person on *View List* and click on the *Maintain* tab. The details of that person will appear.
- Things you can modify:
- 1. Transfer to LEA (out of LEA)
- 2. Name
- 3. Job Title
- 4. Certified Evaluator
- 5. Home base (in house transfer)
- 6. User Group
- 7. Reason for Incomplete Evaluation
- 8. Delete

ity	Employee V	AM Eva	Assign	PGP	.T Ob	servation	Evaluation	Report	To Do List	Links		
List	/iew Maintai	in F	Request Sco	ore Invalida	tion	Repor	t Grievance					
	School Sess	ion:		2018 -	2019							
	Social Secur	ity Number:				*						
	LEA:			003 - /	Ascension	n Parish			✓ *			
	Transfer to L	.EA		Select	One To I	ndicate Trai	nsfer		$\checkmark$			
	Name:			1		*			a .			*
				(First)			(Middle)		(Last)			
	Job Title			01 - T	eacher	✓ *						
	District Emp	loyee Hire E	ate:	8/6/20	15	]						
	Certified Eva	luator?		OYes		*						
	Homebase S	chool:		00300	5 - East A	Ascension H	igh School		✓ *			
	User Group:			Emplo	yee				✓ *			
	Reason for I	ncomplete E	Evaluation:	Select	t one if ap	plicable			~			
				Last	Updated:	9/1	1/2018 12:00 AM	1				
				By:		RO	LLOVER					
				Upda	ate		Add		Delete		[	С

### **Introduction to Report**

The *Report* tab has several options to generate output data for the LEA you have permission to see. Most options allow you to generate downloadable excel files. Another option is a dashboard style that displays completion rates including assigned evaluators, SLTs, observations, and evaluations completed.

Reminder:

If you are LEA Level as either LEA Admin or Supervisor, you will have access to all sites in your LEA.

If you are Site Level as either Evaluator or Supervisor, you will have access to only your site.



Employee VAM	Professional Growth Plan	Student Learning Target	Observation	Evaluation	Report	To Do List	Links	
Conorate								


Report Name	Description
Completion of Evaluation	Dashboard-style report that shows evaluation completion percentages.
Certified Evaluators	Downloadable file in Excel format of certified Evaluators. Includes Email address.
Employee Roster	Downloadable file in Excel format of employee data.
Evaluation Data	Downloadable file in Excel format of all evaluation data and subcomponents.
Grievances	Downloadable file in Excel format of reported grievance data.
Leader Aggregated Results - LDE Only	State, District, School aggregated Leader data used by LDE to produce public-facing Compass report.
Observation Data	Downloadable file in Excel format of the raw Observation data including the Ratings.
Observation Summary	Observation Summary by employee
Student Learning Target Data	Downloadable file in Excel format of raw SLT data.
Value-Added Student Growth Data - Student Results	Downloadable file in Excel format of the Transitional Student Growth/Value-Added Student Growth Data for students used in teacher evaluations.
Value-Added Student Growth Data - Teacher Results	Downloadable file in Excel format of Transitional Student Growth/Value-Added Student Growth Data for teachers.

### Site Level/s Screen

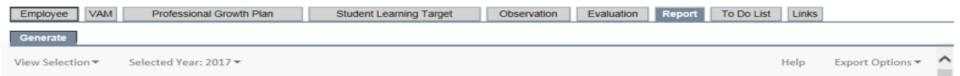
Once you click the *Completion of Evaluations* link in the *Report* tab, you will be taken to the site level screen. The sites displayed include all the sites you have permission to see which is based on your security level. The data is displayed in raw number, percent, and will turn green at 100%

The information found here includes:

- Number of evaluators
- Total number of employees
- Total number of employees that require evaluation
- Data points assigned evaluator, SLTs, observations, accepted/rated SLTS
- The last column shows the level of complete evaluations at the site



~



#### LEA:

Last time updated: 9/10/2018 8:46 PM								
Site	Evaluators	Total Employees	Required Evaluation	Assigned Evaluator	2 Observations Completed	2 SLTs Accepted	2 SLTs Rated	Evaluation Completed
	0	46	9	5 (55.6%)	0 (0.0%)	0 (0.0%)	0 (0.0%)	0 (0.0%)
	з	13	13	11	0 (0.0%)	12 (92.3%)	0 (0.0%)	0 (0.0%)
	2	19	19	1.1	0 (0.0%)	17 (89.5%)	0 (0.0%)	0 (0.0%)
	з	38	38		1 (2.6%)	36 (94.7%)	0 (0.0%)	0 (0.0%)
	4	89	89	1.1	37 (41.6%)	87 (97.8%)	0 (0.0%)	0 (0.0%)
	8	75	75	- <b>1</b>	6 (8.0%)	71 (94.7%)	0 (0.0%)	0 (0.0%)
	з	31	31	30 (96.8%)	1 (3.2%)	28 (90.3%)	0 (0.0%)	0 (0.0%)
	2	33	33	31 (93.9%)	0 (0.0%)	30 (90.9%)	0 (0.0%)	0 (0.0%)
	з	41	41	1.1	9 (22.0%)	36 (87.8%)	0 (0.0%)	0 (0.0%)

#### **Employee Level Screen**

Once you click on the hyperlinked site from the site screen, it will take you to the employee level screen. This will give you more detailed information evaluators and employees.

At the top of the screen are the evaluators for that site. It will show how many employees have been assigned to that evaluator along with completion rates.

At the bottom of the screen are the employees for that site. This will show the job tile, the assigned evaluator/s along with completion rates.



Close | Res

Employee VAM	Professional Growth Plan	Student Learning Target	Observation	Evaluation	Report	To Do List	Links	
Generate								
View Selection 🔻	Selected Year: 2017 🕶						Help	Export Options *

#### Site Evaluators.

Compass

Real time data.						
Evaluator Name	Role	Assigned Employees	Employees	Employees	Employees	Evaluations
Evaluator Name	Noie	Assigned Employees	2 Observations Completed	2 SLTs Accepted	2 SLTs Rated	Completed
	SUPERVISOR	18	0	16	0	0
	SUPERVISOR	1 (out of 17)	0	1 B. 1	0	0

#### Employee Evaluation Progress.

Employee Name	Evaluation Type Job Title Cd	Evaluator(s)	Completed Observations	Accepted SLTs	Rated SLTs	Evaluation Completed
	T-01		1 of 2		0 of 2	No
	T-01		1 of 2		0 of 2	No
	T-01		1 of 2		0 of 2	No
	T-01		1 of 2		0 of 2	No
	T-01		1 of 2		0 of 2	No
	T-01		1 of 2		0 of 2	No
	T-01		0 of 2	0 of 2	0 of 2	No
	T-01		1 of 2		0 of 2	No
	T-01		1 of 2		0 of 2	No
	T-01		1 of 2		0 of 2	No

### How will this help?

From the district to the site level, this can help you identify that:

- All personnel are at the correct site
- All personnel are given the correct job title
- All personnel that are required to be evaluated are assigned an evaluator
- All SLTs have been entered before the deadline
- Some teachers may still have incomplete evaluations

All data from these reports can be exported in excel format if needed.



If you need assistance with Compass, please email us at <u>Compass@la.gov</u>

If you need help with accounts, please speak with your local LEA Administrator first.

If you are the LEA Administrator please include the following in your email:

- Name
- Sponsor/Site Code
- As much information to describe the problem as possible, so that we may best support you.
- Thank you! The Compass Team