Farrar Hall, 4205 Ryan St, Lake Charles, LA 70609

# 2021-2022 Performance Profile

The Teacher Preparation Quality Rating System is designed to provide aspiring educators with information regarding the quality of teacher preparation providers, as well as to provide teacher preparation providers with meaningful information for improvement. Each provider receives a performance profile that includes information regarding the quality of the preparation experience

performance profile that includes information regarding the quality of the preparation experience, the extent to which they are meeting Louisiana's workforce needs, and the impact of their program completers on student learning.

## FOR PREPARATION PROVIDERS AND PUBLIC RELEASE

Due to the waivers of test scores during the pandemic, VAM effectiveness data is only available for the 2021-2022 academic year.

## **Overall Quality Rating and Score**

The overall quality rating and score is comprised of three domains: Preparation Program Experience, Meeting Educator Workforce Needs, and Teacher Quality. The overall score and domain scores are each on a four point scale, according to the following ranges Level 1: Ineffective - less than 1.5, Level 2: Needs Improvement - between 1.5 and 2.4, Level 3: Effective - between 2.5 and 3.4, Level 4: Highly Effective - greater than or equal to 3.5

**Quality Rating** 

## Level 3: Effective

Louisiana Post-Baccalaureate Pathways: Level 3: Effective

What does this mean? The quality rating represents the overall performance of a program based on the quality score. How was this calculated?

The quality rating corresponds to the score range detailed above.

### **Quality Score**

## 3.0 out of 4.0

Louisiana Post-Baccalaureate Pathways: 2.8 out of 4.0

What does this mean? The quality score is the overall score generated by combining the three domains.

### How was this calculated?

The quality score is calculated by combining the following three domains: Preparation Program Experience weighted at 50%, Meeting Educator Workforce Needs weighted at 25%, Teacher Quality weighted at 25% (if a Teacher Quality score is unable to be generated, then Meeting Educator Workforce Needs is weighted at 50%).

### **Total Number of Program Completers**

## 43

### What does this mean?

This shows the number of teacher candidates who completed the program pathway during academic years 2019-2020, 2020-2021, and 2021-2022. Add-on certification program completers are excluded.

### How was this calculated?

Programs provide candidate completion data which is validated using certification data to confirm program completion status.

### **Domain Ratings and Scores**

Preparation Program Experience

Level 3: Effective (3.0 out of 4.0) Domain Weighted at 50%



<u>Meeting Educator Workforce Needs</u> Level 3: Effective (3.0 out of 4.0) Domain Weighted at 50%



N/A Domain Weighted at 0%

**Teacher Quality** 

2 (337) 475-5423 S Website



Farrar Hall, 4205 Ryan St, Lake Charles, LA 70609

### **Preparation Program Experience\***

This domain measures the quality of the teacher preparation program via a dynamic on-site review. The on-site review measures quality across four areas: recruitment and selection, content knowledge and teaching methods, feedback and candidate performance, and continuous improvement process. The on-site review framework can be found <u>here</u>.

\*Some on-site reviews were modified due to the onset of COVID-19. Programs with modified on-site reviews are noted in the On-Site Review Conducted During section.

### **Domain Rating and Score**

# Level 3: Effective (3.0 out of 4.0)

Louisiana Post-Baccalaureate Pathways: Level 3: Effective 2.5 out of 4.0

How was this calculated?

### What does this mean?

This domain rating represents the quality of the teacher preparation program experience based on an on-site review.

The four on-site review subdomain scores are averaged to generate the Preparation Program Experience score.

### **On-Site Review Conducted During:** Spring 2022

**Quality of Recruitment and Selection** 

## 3.0 out of 4.0

Louisiana Post-Baccalaureate Pathways: 2.7 out of 4.0

What does this mean?

This on-site review subdomain addresses the teacher preparation provider's responsibility to recruit and select candidates who show potential for the teaching profession and current regional educational context.

#### **Quality of Content Knowledge and Teaching Methods**

## 4.0 out of 4.0

Louisiana Post-Baccalaureate Pathways: 2.5 out of 4.0

### What does this mean?

This on-site review subdomain focuses on how effectively the program ensures teacher candidates acquire content knowledge and the key teaching methods and skills needed to grow students by one academic year or meet Individualized Education Program goals.

**Quality of Feedback and Candidate Performance** 

## 2.0 out of 4.0

Louisiana Post-Baccalaureate Pathways: 2.3 out of 4.0

#### What does this mean?

This on-site review subdomain focuses on how effectively the program provides feedback to candidates within their residency placements. It also assesses how well program supervisors use observation and feedback data to inform individual goal tracking and interventions for candidates.

**Quality of Continuous Improvement Process** 

## 3.0 out of 4.0

Louisiana Post-Baccalaureate Pathways: 2.4 out of 4.0

#### What does this mean?

This on-site review subdomain examines how the program collects and utilizes data, and works with school system partners, to continually improve the quality of the teacher preparation program.

### How was this calculated?

How was this calculated?

How was this calculated?

This subdomain is calculated during the on-site review process using the <u>on-site review framework</u>.

### How was this calculated? This subdomain is calculated during the on-site review process using the <u>on-site review framework</u>.

This subdomain is calculated during the on-site review

This subdomain is calculated during the on-site review

process using the on-site review framework.

process using the on-site review framework.

J (337) 475-5423 S Website

Farrar Hall, 4205 Ryan St, Lake Charles, LA 70609

## **Meeting Educator Workforce Needs**

This domain measures the extent to which the program is meeting Louisiana's educator workforce needs by placing teacher candidates in high-need schools or preparing candidates in high-need certification areas.

### **Domain Rating and Score**

# Level 3: Effective (3.0 out of 4.0)

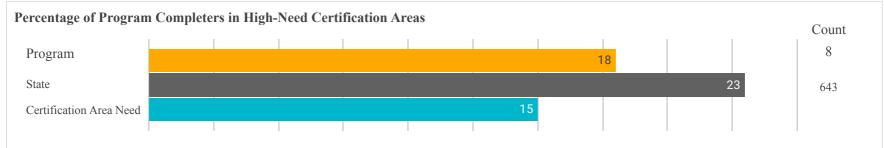
Louisiana Post-Baccalaureate Pathways: Level 3: Effective (3.0 out of 4.0)

### What does this mean?

This domain rating represents the extent to which the program is meeting Louisiana's educator workforce needs. The cohorts of program completers used to calculate this domain include 2019-2020, 2020-2021, and 2021-2022.

### How was this calculated?

The domain score is calculated by comparing the need for teachers in high-need certification areas and high-need schools with the extent to which each program is meeting these needs.

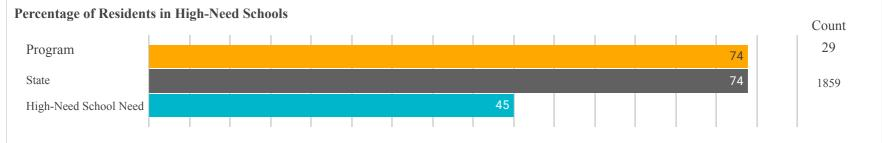


### What does this mean?

This graph displays the percentage of program completers in high-need certification areas compared to the overall need for teachers in high-need certification areas.

### How was this calculated?

High-need certification areas are determined every four years, and are the areas with the highest percentage of classes being taught by out-of-field or uncertified teachers. For the period from 2021-2022 through 2025-2026 high-need certification areas for the state of Louisiana are middle and secondary mathematics, middle and secondary science, and special education. District-based providers define high-need certification areas at the local level.



### What does this mean?

This graph displays the percentage of teacher candidates completing residencies in high-need schools compared to the overall need for teachers in high-need schools.

### How was this calculated?

High-need schools are determined every four years and are defined as schools with a high percentage of minority or economically disadvantaged students and schools that are less geographically proximate to teacher preparation providers or schools underserved by current teacher preparation providers. For the period from 2021-2022 through 2025-2026, high-need schools for the state of Louisiana can be found <u>here</u>. District-based providers define high-need certification areas at the local level.

2 (337) 475-5423 S Website

Farrar Hall, 4205 Ryan St, Lake Charles, LA 70609

## **Teacher Quality\***

This domain measures the effectiveness of teachers prepared by this program, based upon the value-added results of program completers during their first year of employment. Value-added results are limited to grades and subjects with state-administered assessments. On average, twenty-five percent of public school teachers in Louisiana receive value-added results each school year. Providers must have at least 10 VAM completers in order to earn a Teacher Quality score.

\*Due to the suspension of standardized testing in the 2019-2020 school year due to COVID-19, value-added data is not available for 2018-2019 or 2019-2020 program completers. Please refer to the <u>value-added frequently asked questions</u> document for more information detailing the next value-added release.

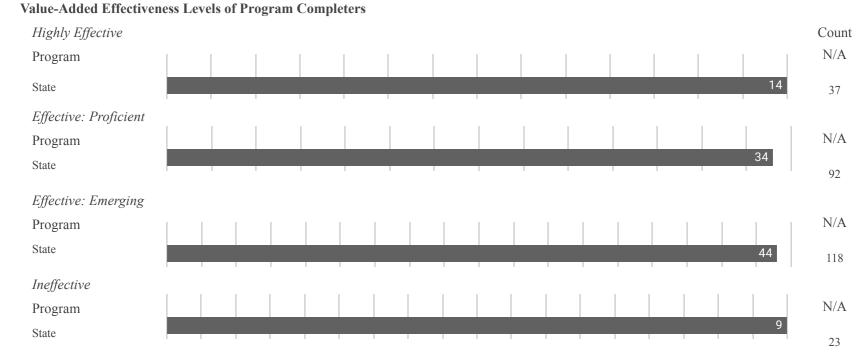
Domain Rating and Score												
N/A												
Louisiana Post-Baccalaureate Pathways: Level 3: Effective (3.0 out of 4.0)												
What does this mean?How was this calculated?This domain rating represents the effectiveness of teachers prepared by this program during their first year of employment. The cohorts of program completers used to calculate this domain include 2021-2022.How was this calculated?									) point scale.			
Percentage of Program Completers with Value-Added Data (VAM) Count												
Program State										10		N/A 270

### What does this mean?

This graph displays the percentage of program completers who received a valueadded score during their first year of employment.

### How was this calculated?

Value-added data is calculated for teachers in the following content areas and grades: Grades 4-8 ELA, Grades 4-8 Math, Grades 4-8 Science, Grades 4-8 Social Studies, Algebra I, Geometry, English I, and English II



### What does this mean?

This graph displays the percentage of program completers who received a valueadded score during their first year of employment.

### How was this calculated?

Value-added data is calculated for teachers in the following content areas and grades: Grades 4-8 ELA, Grades 4-8 Math, Grades 4-8 Science, Grades 4-8 Social Studies, Algebra I, Geometry, English I, and English II

J (337) 475-5423 S Website