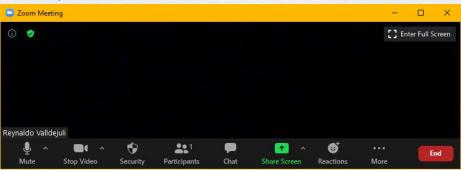
## LOUISIANA DEPARTMENT OF EDUCATION



Principal Webinar September 25, 2023 1:00 p.m.

## **Zoom Meeting Preparation**


- Please make sure your phone or computer is muted to minimize background noise.
  - o To do this, hover over the bottom left-hand side of your screen and click "Mute."
- Please make sure you have turned off your camera to save bandwidth and prevent any connectivity issues.
  - To do this, hover over the bottom left-hand side of your screen and click "Stop Video."
- Please submit questions during the presentation in the "Chat" function located on the bottom of your screen.



NOTICE: In accordance with the Americans with Disabilities Act, if you need special assistance at this meeting please contact <a href="mailto:ldoecommunications@la.gov">ldoecommunications@la.gov</a>.







# **Practicing Principal Webinars and Newsletters**

 October Practicing Principal Webinar will provide information on interests and opportunities and led by the department's accountability division.

Webinar Date and Time: October 23 at 1 p.m.

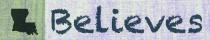
Webinar Link: https://ldoe.zoom.us/j/97054177103

Webinar Phone Number: 346-248-7799

**Meeting ID#:** 970 5417 7103

Passcode: 310386

- Use <u>this link</u> to subscribe to the principal monthly newsletter.
- Email <u>louisianaleaders@la.gov</u> with any questions.



# **Compass Information System (CIS) Updates**

VAM will be released into the Compass Information System (CIS) on October 6.

- All non-VAM evaluations should be finalized now.
- VAM teacher evaluations must be finalized following VAM release.

The final deadline to enter or edit 2022-2023 evaluation data is October 27. The system will open for 2023-2024 on November 3.

Note: Leader evaluations for 2022-2023 can be finalized following the release of School Performance Scores (SPS) in late fall.

Please contact <a href="mailto:compass@la.gov">compass@la.gov</a> with questions.



# **Evaluation Updates**


Per Bulletin 130, all evaluators must renew certification annually. The <u>2023-2024 Rater</u> Reliability Evaluator Training and <u>companion</u> are available in the <u>Compass Library</u>.

• The <u>2023-2024 Evaluation Guide for Teachers</u> is also available in the Compass Library.

Systems are encouraged to begin setting <u>Student Learning Targets (SLTs)</u> and conducting observations.

- Per Bulletin 130, evaluators and evaluatees must meet to discuss all SLTs.
- Per Bulletin 130, all educators will require two observations for the 2023-2024 school year.

Please contact <a href="mailto:compass@la.gov">compass@la.gov</a> with questions.



# **New Teacher Survey**

The Department is currently conducting a survey of new teachers to solicit input on their experiences and supports needed. The survey covers topics such as:

- Preparation experience
- Recruitment and retention
- Teacher well-being
- Support

LDOE will share the New Teacher survey results with LSASPA leadership once complete.

Please ask all second year teachers to complete this <u>survey</u> no later than **September 30, 2023.** 

Please contact <a href="mailto:laurie.carlton@la.gov">laurie.carlton@la.gov</a> with questions.



# **New Teacher Experience Support Call**

The Department will host a series of support calls for <u>The New Teacher Experience</u> during the 2023-2024 school year. The New Teacher Experience is a comprehensive induction program that offers multiple services designed to increase teacher effectiveness, enhance skills, and reduce attrition among beginning teachers.

Webinar Date/Time: September 28 at 1 p.m. Webinar Link: <a href="https://tinyurl.com/4c74bthm">https://tinyurl.com/4c74bthm</a>

Passcode: 235470

Phone: 470-381-2552

Please contact <a href="mailto:laurie.carlton@la.gov">laurie.carlton@la.gov</a> with questions.




# **New Teacher Experience Registration**

Registration for both the NTE Professional Learning Modules and Affinity groups is almost full. Don't let your beginning teachers miss out on these opportunities for support.

Professional Learning Modules are provided at no cost to systems; however, any travel costs should be covered by the school system. Registration will close once full.

There is no cost to join Affinity Groups, but seats are limited. These are held virtually once per month. Registration will close once full.

Please contact <a href="mailto:laurie.carlton@la.gov">laurie.carlton@la.gov</a> with any questions.





# **School Improvement Best Practices Trainings**

Foundational training in ILT and Teacher Collaboration delivered by NIET:

- Appropriate for new school leaders, ILT members, and teacher leaders who facilitate Teacher Collaboration sessions.
- Any school may participate at no cost.
- Remaining sessions available:
  - October 5-6: TC level 1 Virtual
  - October 5-6: TC Level 2 Virtual
  - October 10-11: TC Level 1 Onsite Shreveport
  - October 10-11: TC Level 2 Onsite Baton Rouge

Please visit the <u>NIET Best Practices Training</u> site to register. Please contact <u>schoolimprovementdivision@la.gov</u> with questions.





## Agenda and Logistics

- I. Social Studies Vision and Goals
- II. New Standards and Implementation Timelines
- III. Bayou Bridges Curriculum
- IV. Professional learning and support

If you are experiencing audio difficulties, please make sure that your speakers are on and that your volume is at a suitable level.

Please type questions into the chat box as we go along.

**Dial in by phone:** 470 250 9358

Meeting ID#: 967 9198 8170



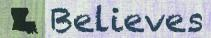




## **Social Studies Vision**

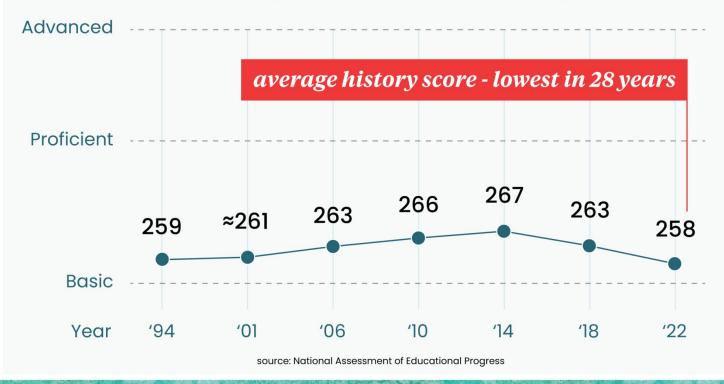
Our goal is to graduate students who

- have broad and deep knowledge about the world;
- are able to express reasoned and nuanced arguments; and
- are prepared to participate in civic life.



## **Eighth-grade History Scores**

Trend in eighth-grade NAEP U.S. history average scores





## **Social Studies Vision**



# SET THE CONTEXT

Introduce key terms, make connections with previous learning, provide necessary context



# **EXPLORE SOURCES**

Read and examine sources to build content knowledge and skills



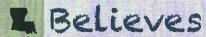
# **CLAIMS**

Evaluate evidence, make connections, compare and contrast sources



# EXPRESS CLAIMS

Through speaking and/or writing, express informed claims supported with evidence



# Social Studies Standards Implementation and Assessment Timeline

2022-2023

LDOE provides resources and educator professional development (starting at the 2022 Teacher Leader Summit)

Spring 2023

Final administration of LEAP 2025 Social Studies assessment for grades **3-8** 

2023-2024

2022 Social Studies Standards implementation

\*NEW\* LEAP Social Studies assessments field tested for grades 3-8 & HS Civics

2024-2025

\*NEW\* LEAP Social Studies operational assessments



## **Social Studies Course Frameworks**

## New social studies course frameworks

for grades K-8, high school Civics, and high school U.S. History. The course frameworks support teachers in implementing the new standards by:

- scoping and sequencing out content for the year,
- suggesting rigorous primary and secondary sources, and
- offering framing and supporting questions to guide instruction.

Unit 6: The Post-War Era

Topic 1: Post-World War II United States and the Early Cold War (1945–1960s)

#### Overview

As one war came to an end, new tensions were already brewing among the allies. World War II cooperation gave way to division, suspicion, and competition between the United States/Western Europe and the Soviet Union/Eastern Europe in the post-war era. The development and use of the atomic bomb by the United States led the Soviet Union to develop its own weapons in order to counter this perceived threat. Each side sought more powerful weapons and attempted to maintain parity of numbers so that neither side ever gained an overwhelming advantage. The development of missile technology capable of carrying warheads for the arms race relied upon the rockety research that would also be used to propel satellities and humans into space.

Inis competition was fueled by the philosophical debate between communism and capitalism. As countries like China fell to communism, the United States with to contain its spread, which formed the basis of decision-making throughout the Cold War period. This fear meant seeking out communism from without thin. Reputations of individual Americans were ruined by misguided investigations to uncover espionage, while others Americans made preparations to lef if the worst happened. At the same time, attempts by the United States and the Soviet Union to secure their owns created third-party flashpoints like Be Ini, Korea, and Cuba. Any of these situations could have erupted into full-scale nuclear war, and even though deterrence always prevailed, the potential for immate destruction always lingered in the background.

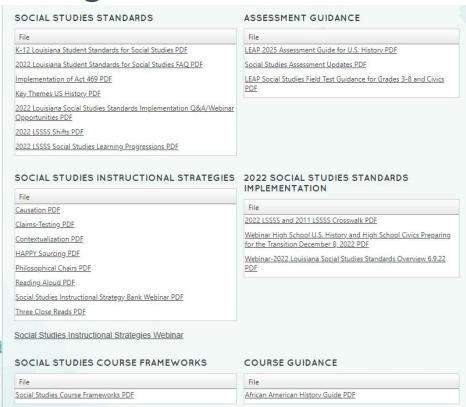
For further reading, please review: Post-World War II United States and the Early Cold War knowledge-building resources

#### Standards

- 8.1 Explain Ideas, events, and developments in the history of the United States of America from 1877 to 2008 and how they progressed, changed, or remained the same over time.
- 8.2 Analyze connections between events and developments in U.S. history within their global context from 1877 to 2008.
- . 8.3 Compare and contrast events and developments in U.S. history from 1877 to 2008.
- 8.4 Use geographic representations and historical data to analyze events and developments in U.S. history from 1877 to 2008, including environmental, cultural, economic, and political characteristics and changes.
- 8.5 Use maps to identify absolute location (latitude, and longitude) and describe geographical characteristics of places in Louisiana, North America, and the world.
- . 8.6 Use a variety of primary and secondary sources to:
  - a. Analyze social studies content.
  - b. Evaluate claims, counterclaims, and evidence.
  - c. Compare and contrast multiple sources and accounts.
  - d. Explain how the availability of sources affects historical interpretations.

## **Social Studies Instructional Strategies**

Guidance and protocols for whole-group instruction. These strategies can assist teachers in implementing best practices in social studies classrooms.





# **Example 1-Pager**



### **Social Studies Whole-Class Instructional Strategy:**

HAPPY SOURCING

#### The Basics

What? A protocol to help students analyze sources by thinking carefully about their origins, audience, purpose, point-of-view, and significance.

When? When students are doing an in-depth examination or exploration of a primary or secondary source (or a set of sources).

Why? It requires students to think about the ways in which the past has been interpreted and to consider how historical context may have influenced a source's creation.

#### How to Implement

- 1. Choose a document or set of documents for students to analyze.
- Introduce students to each letter of the HAPPY sourcing protocol. Explain that sometimes, for a variety of reasons, not all of the elements can be completed. See "Resources for Additional Information" for a sample.
- 3. Either as a class, in small groups, or individually, have students complete a <u>graphic organizer</u> that asks the following questions about the source or set of sources:

#### Historical Context

- Can you place the source into a historical narrative or timeline?
- Is there anything you already know that might help you understand this source?
- What was happening at the time that might have influenced the document's creation?

#### Audience

 Who was this created for (that is, was this published for anyone to read or was it published privately, for one specific person or group)?

#### Purpose

What was the reason for production of the source at the time?

#### POV (Point of View)

- Can you identify anything about the author that might explain why they wrote this?
   Why (Significance)
  - . What main idea is the source trying to convey?
  - Why is this source important in history (that is, how does this document impact, shape/or reflect arguments about this particular subject)?

#### Resources and Additional Information

- HAPPY Graphic Organizer
- Research supporting sourcing
- Video Model of this strategy
- Examples of how to use in this strategy: Grades 3-5, Grades 6-8, Grades 9-12



## **Social Studies Curriculum Development**

<u>Bayou Bridges: A K-8 Louisiana Social Studies Curriculum</u> contains:

- unit plans and daily lessons,
- student and teacher-facing materials,
- engaging primary sources,
- formative and summative assessments, and
- 100% alignment to the 2022 K-8 Louisiana Student Stanc well as the criteria on the 2022-2023 IMR Rubric.





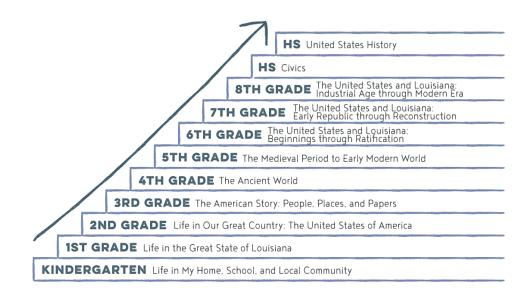
# Why Bayou Bridges?

- There is a connection between literacy and knowledge.
- Engaging in Social Studies learning by building knowledge in a logical and chronological way is in partnership and alignment with literacy.
- The curriculum is written specifically for the Louisiana Student Social Studies Standards.




## Importance of Building Knowledge


- Dedicated time for social studies in elementary school will support, not detract from the development of literacy.
- Reading historical texts
   (especially primary sources)
   helps students build a
   foundation of knowledge
   about their world that sets
   the condition for reading
   comprehension.





## **Student Readers and Teacher Guides**







# Framing Questions and Chapter Text

# Chapter 1 The Ghana Empire

## **Traders of Past African Empires**

"I hope we're near the oasis," Yusef the trader sighed. Sweat dripped into his eyes. The sun stood at its highest point, and the air shimmered with heat. Yusef's throat was dry

# The Framing Question

What characterized the African empire of Ghana?

with thirst. Like the other traders in this caravan, Yusef was transporting salt mined from the salt regions in the middle of the Sahara.



## **Core Vocabulary**

## **Teacher Guide**

## Student Reader

## **Early Migration**

While there is ongoing debate about the first migration from Africa, it is possible, or even likely that modern humans began to

migrate from Africa between 60,000 and 90,000 years ago. It is likely that migration began because of changes in nature. Most scientists believe that around 60,000 to 70,000 years ago northern Africa had a very

migration, n. movement of a group of people to live in a new place Scaffold understanding as follows:

"Early Migration," pages 6-9

Invite students to read the first two paragraphs of the section on pages 6–7 with a partner.

**CORE VOCABULARY**—Point out the vocabulary term *migration*, and explain its meanings.

SUPPORT—The second paragraph of the section mentions the Northern Hemisphere. Use a globe to point out the hemispheres (northern, southern, eastern, and western). Ask students which hemisphere they live in. (western) (4.6)

Read aloud the rest of the section on pages 7-9.

**SUPPORT**—Point out the phrase "waves of migration" in the third paragraph of the section. Explain that the word waves has more than one meaning. Students are likely familiar with the waves as moving swells of



# **Primary Sources**

## PRIMARY SOURCE: DUTIES OF THE COLONI

The term coloni refers to people who were legally free but still completely dependent on a lord for their livelihood. Here, the duties of the coloni are described by Louis the Pious, who succeeded his father, Charlemagne, as emperor of the Holy Roman Empire:

As to the coloni, they serve either as serfs or as tenant farmers who make a fixed payment. This is the agrarian tax. The landlord's representative sees to it that each tenant gives according to what he has. Out of thirty bushels, the tenant gives three bushels.

Each pays fees for using the pastures according to local customs. He is to plow, sow [plant], enclose [fence], harvest, and put away the crops from the lord's fields. He is to enclose, reap, gather, and put away one field of his own. Every tenant ought to collect and put away seed for next year's crop. He is to plant, enclose, dig up, extend, prune, and collect the harvest of the orchards. He is to pay ten bundles of flax. He must also pay four hens.

He is to provide horses to do carriage service up to 150 miles. He has a reasonable amount of land for earning the tax. When necessary, he pays it in a lump sum.



## **Detail Lesson Plans**

Have students read the first paragraph of the section on pages 39–40 independently.

**CORE VOCABULARY**—Point out the vocabulary term *legitimate*, and explain its meaning.

Read aloud the second paragraph of the section on pages 40-41.

**CORE VOCABULARY**—Point out the vocabulary terms *longbow* and *morale*, and explain their meanings.

**SUPPORT**—Call attention to the word *Agincourt*, the name of a French town. Explain that this word is pronounced (/a\*zhuhng\*kaw/). Say the name aloud and have students repeat it after you. (5.9)

**SUPPORT**—Call attention to the image of a medieval battle on page 40 and the image of the longbow on page 41 to show students what it looked like. Encourage students to describe the various technologies they see in the image (*cannon*, *longbow*, *crossbow*).

Have students read the third and fourth paragraphs of the section on pages 42–43 with a partner.

**CORE VOCABULARY**—Point out the vocabulary term *dauphin*, and explain its meaning. Explain that this word is pronounced (/doh\*fahn/). Say the word aloud and have students repeat it after you. (5.9)

**SUPPORT**—Call attention to the word *Orléans*, the name of a French town. Explain that this word is pronounced (/ohr\*lay\*ahn/). Say the word aloud and have students repeat it after you. (5.9)



# What Teachers Need to Know

# About Early Humans and the Paleolithic World

#### **EARLY HUMANS IN AFRICA**

The term prehistory refers to the period before written records existed. Archaeologists, anthropologists, and other scientists study physical evidence such as fossils, rock carvings, artifacts, and other clues to try to understand life in the prehistoric era. The Paleolithic Period, or the Old (or Early) Stone Age, began around two and a half million years ago, when humans first (as far as we know) created stone tools and the first creatures we call Homo appeared.

Without written records, it is hard to piece together a timeline of the prehistoric era. The 1997 discovery of three fossilized human skulls in Ethiopia was a major breakthrough. Scientists were able to date the fossils at about 160,000 years old, at the time making them the oldest known fossils of *Homo sapiens*. Note, however, that Herto Man, as these fossils are known, came quite late in the Paleolithic Period. Their scientific name is *Homo sapiens idòltu* ("elder") to differentiate them from modern humans, *Homo sapiens sapiens* ("being wise"). The discovery and genealogy of Herto Man added to the strong evidence that modern humans first appeared in Africa and later migrated into Eurasia. More recently, *Homo sapiens* fossils dated between 200,000 and 300,000 years old have been found in areas surrounding the Mediterranean, helping researchers to fill in the genealogical chain connecting contemporary humans and the first hominids.

#### **HUNTER-GATHERERS**

The research team studying Herto Man also found more than six hundred stone tools in the area of the find. Nearby hippopotamus bones had cut marks from stone axes and other stone tools, indicating that Herto Man were able to hunt and butcher large animals.

Herto's animal bones and stone tools confirm that the earliest humans were hunter-gatherers—nomads who followed game and, along the way, gathered edible vegetation including grains, nuts, leaves, grasses, and berries. They tended to travel in small bands that did not deplete the food supply in an area too rapidly. Since they were constantly on the move, they rarely constructed homes, instead taking shelter in caves and other protected areas. They did, however, invent their own tools and technology. Over time they developed a variety of useful items, from the earliest simple sharpened stones to fishhooks, needles, and other tools made from stone. They used fire—which they discovered long before they learned to control it—for warmth, for cooking, to repel wild predators, and as a hub for communal gatherings. The use of fire became controlled and regular around 400,000 years ago.



## **Pacing Guides**

#### Week 1

Day 1 Day 2 Day 3 Day 4 Day 5

### Prehistory and the Agricultural Revolution

"Making an Argument" "Early Humans and "Primary Source: "The Human Odyssey" "Virtual Field Trip: (TG, Chapter 1 Additional the Paleolithic World\* Paleolithic Cave Painting" (TG, Chapter 1 Additional Lascaux" Activities, AP 1.4) Core Lesson (TG & SR, Chapter 1) Activities) (TG, Chapter 1 Additional (TG & SR, Chapter 1) Activities)

#### Week 2

Day 6 Day 7 Day 8 Day 9 Day 10

#### Prehistory and the Agricultural Revolution

| "Nomadic Life"            |
|---------------------------|---------------------------|---------------------------|---------------------------|---------------------------|
| (TG, Chapter 1 Additional |
| Activities)               | Activities)               | Activities)               | Activities)               | Activities)               |

#### Week 3

Day 11 Day 12 Day 13 Day 14 Day 15

### Prehistory and the Agricultural Revolution

| Chapter 1 Assessmen | "The Agricultural       | "Primary Source:       | "How Farming Planted      | "Domestication             |
|---------------------|-------------------------|------------------------|---------------------------|----------------------------|
|                     | Revolution" Core Lesson | Neolithic Artifact"    | Seeds for the Internet"   | of Animals"                |
|                     | (TG & SR, Chapter 2)    | (TG & SR, Chapter 2)   | (TG, Chapter 2 Additional | (TG, Chapter 2 Additional  |
|                     | (10 d 31, Chapter 2)    | (To de sit, Chapter 2) | Activities, AP 1.4)       | Activities, NFE 1, AP 1.4) |



# **Student Activity Pages**

| Na  | me  | Date |                  |
|-----|---|------|------------------|
| Ac  | tivity Page 1.2                                       | Us   | e with Chapter 2 |
|     | Artifact Study  |      |                  |
| Des | scribe the artifact.                                  |      |                  |
| 1.  | What type of object is it?                            |      |                  |
| 2.  | Where is it from?                                     |      |                  |
| 3.  | When was it made?                                     |      |                  |
| 4.  | What color is it?                                     |      | -55              |
| 5.  | What shape is it?                                     |      | 29               |
| 6.  | What size is it?                                      |      |                  |
| 7.  | What is it made of?                                   |      |                  |
| Thi | nk about the artifact.                                |      |                  |
| 8.  | What knowledge or experience was needed to create it? |      |                  |
|     | g   |      |                  |





### **Additional Activities**



PRIMARY SOURCE ACTIVITY: The Danse Macabre (5.2, 5.2.a, 5.9.g)

**30 MIN** 

**Activity Page** 



Materials Needed: Internet access; capability to display Internet in the classroom; sufficient copies of Primary Source Analysis (AP 1.3)

Background for Teachers: The Danse Macabre, or Dance of Death, was painted in the late fifteenth century by northern European artist Bernt Notke. Only about twenty-five feet of the original hundred-foot painting exists today. Currently displayed in the St. Nicholas Church, in Tallinn, Estonia, the surviving panel depicts a preacher giving a sermon while a band comprised of medieval leaders (including the pope) are led by skeletons in the Dance of Death. The theme that death was an inevitable part of life—a "dance" between life and its inevitable conclusion—was popular in medieval art, especially as the bubonic plague ravaged Europe.

Review with students what they have learned about the Black Death, including how it caused tens of millions of deaths, how lack of understanding about transmission contributed to widespread fear, and how the devastation of the plague changed the social, political, and economic landscape of Europe. Tell students that in this activity, they will be analyzing a painting called the *Danse Macabre*, or Dance of Death.

Display the image of the <u>Danse Macabre</u>. Share with students the original size of the painting (100 feet, or 30 meters) and its current size (25 feet, or about 8 meters). Give students a few moments to study the painting. Encourage them to consider the following:

- Who or what is shown in the painting?
- What clues does the painting give you about the individuals shown?
  - What symbols does the artist use to convey different meanings?



# **Chapter Assessments**

# Includes a variety of sources Question types:

- Multiple choice
- Multiple select
- Two Part Questions





- A. On your own paper, write the letter that provides the best answer.
- 1. Use the map to answer the question.

#### Monasteries, 962-1154 CE



Which event most likely led to the creation of monasteries shown in the center of the map? (5.3, 5.7, 5.9, 5.9.b)

- a) the fall of the Roman Empire
- b) the start of the feudal system
- c) Charlemagne's spread of Christianity
- d) Pope Leo III's founding of the Holy Roman Empire



## **Unit Performance Tasks**

- Sample claim
- Reason
- Evidence
- Potential Counter-Claims



**CLAIMS** 



EXPRESS CLAIMS

# T

### Performance Task: The Medieval World

Teacher Directions: The Middle Ages marked a transitional period in Europe following the collapse of the Western Roman Empire. Historians in the past have referred to this time as "the Dark Ages." However, recent analysis favors a more positive interpretation of this time.

(a) Ask students to write an essay in response to the following prompt. Encourage students to use information from their Student Reader and Additional Activities in their responses. Have students use the Claims and Evidence Worksheet (AP 1.4) to organize their thoughts and plan their essays.

#### Prompt:

Historians used to refer to the Middle Ages as "the Dark Ages." Today, some historians suggest that we refer to the Middle Ages as "the Bright Ages" instead. Which nickname is more accurate? Write an essay that supports your claim with details and evidence from the unit reading and activities. (5.5, 5.5.a, 5.5.b, 5.5.c, 5.5.d, 5.9)

A sample table, completed with possible notes, is provided below to serve as a reference for teachers, should some prompting or scaffolding be needed to help students get started.

| Sample Claim: | "The Dark Ages" is a more accurate nickname for the Middle Ages in Europe.  |
|---------------|---|
| Reason:       | This period of time was characterized by instability, conflict, death and fear.   |
| Evidence:     | The fall of the Roman Empire meant that the Church was the only significant institution left in Europe. This gave rise to the system of feudalism that created a strict hierarchy in Europe.                                |
|               | The Crusades resulted in fighting for roughly two hundred years and the deaths of countless European Christians, Muslims, and Jews. It also contributed to increased tensions between peoples in Europe and Southwest Asia. |
|               | A famine followed by the Black Death devastated the population of Europe. People lacked general understanding of how the plague spread, resulting in widespread fear and prejudice toward Jewish people.                    |
|               | The Hundred Years' War, which coincided with the Black Death, caused thousands of deaths, disrupted trade, and increased taxes for the poorest people in medieval society.  |

## **Timeline Cards**

## CHAPTER 2: Expansion of Empires, War, and Reform



After Muhammad's death in 632 CE, Islam spread to the borders of India and China in the east, through northern Africa, and into Spain.

## The Framing Question:

What were the hallmarks of early Islamic civilization?



## **Activity Page 1.1**

### **Use with Chapter 1**

## Letter to Family

During the next few weeks, as part of our study of the Bayou Bridges Louisiana Social Studies prograyour child will be learning about the medieval wo They will learn about the events that shaped the Middle Ages in Europe and the Middle East.

In this unit, students will study the geography of Europe and the Middle East; explore historical evisuch as the rule of Charlemagne, the development of feudalism, the Crusades, the Black Death, and thundred Years' War; analyze primary sources, and evaluate claims and evidence.

As part of their exploration, students will also lea about the role of the Catholic Church and the orie and spread of Islam. This information is presented in a factual, age-appropriate way rather than in a manner that suggests the value or correctness of any particular faith, culture, or group. The goal is foster understanding and respect for people and communities that may be different from those wi which students are familiar.


Sometimes students have questions regarding how the information they are learning relates to themselves and their own experiences. In such

instances, we will encourage each student to discuss such topics with you. We recognize that the best place to find answers to those types of questions is with your family and the adults at home.

Please let us know if you have any questions.



**Letters to Family** 

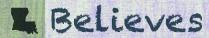


# Data Snapshot of Schools Using Bayou Bridges Grades 4-5

| Number of School<br>Systems | Teachers in Pilot | Students in Pilot |
|-----------------------------|-------------------|-------------------|
| 68                          | 750               | 18,114            |

# **Ordering Process for Bayou Bridges**

- You can now navigate to the Core Knowledge Ordering Portal to preorder
  materials for grades 4 and grade 5. The password to access the ordering page is:
  LABB.
- You can access material online for free from the <u>LDOE</u> website or the <u>Core Knowledge Website</u>.



## **Bayou Bridges Office Hours**

Office Hours will be held throughout the fall to answer questions, take feedback, and generally support Bayou Bridge teachers.

- ask questions and provide feedback about particular lessons or strategies;
- get help locating materials; and
- ask questions about timelines.



### **Bayou Bridges Implementation Pilot Office Hours**

Join the Department on Wednesdays during the pilot to get additional support with the units. Use the office hours to:

- Ask questions about particular lessons or strategies
- · Get help locating materials
- Ask questions about timelines or feedback opportunities

To participate in the office hours,

- Use the QR Code or Zoom Link during the times listed below,
- once in the Zoom, type your name and school system in the chat, and then
- enter your question or feedback in the chat or unmute and submit verbally.



| Date               | School System Staff Office Hours | Teacher Office Hours |
|--------------------|----------------------------------|----------------------|
| September 20, 2023 | 11 a.m 12 p.m.                   | 3:30 - 4 p.m.        |
| September 27, 2023 |                                  | 3:30 - 4 p.m.        |
| October 4, 2023    | 11 a.m 12 p.m.                   | 3:30 - 4 p.m.        |
| October 11, 2023   |                                  | 3:30 - 4 p.m.        |
| October 18, 2023   | 11 a.m 12 p.m.                   | 3:30 - 4 p.m.        |
| October 25, 2023   | 8                                | 3:30 - 4 p.m.        |
| November 1, 2023   | 11 a.m 12 p.m.                   | 3:30 - 4 p.m.        |
| November 8, 2023   |                                  | 3:30 - 4 p.m.        |



## **Bayou Bridges On-Demand Modules**

On-demand training <u>modules</u> are now available for Bayou Bridges grades 4-5. In these modules, teachers are introduced to Bayou Bridges components and design, as well as a unit study tool designed to help them get started.

It is recommended that administrators follow up with teachers to ensure that they have completed the modules. A certificate is provided to teachers upon completion of the course.



## **Social Studies Instructional Materials Review**

- Bayou Bridges (grades 4 5 units available now)
  - Release Schedule
- OER Project OER Project World History 1200 (©2022) PDF



# **To Stay Informed**

- Sign up for the Department's <u>newsletters</u>.
- Reference the <u>monthly calls</u>.
- Implement the tools found on the <u>K-12 Social Studies Resource</u> <u>Page</u> and <u>Bayou Bridges Page</u>.
- Join us for our next office hours Call For questions, reach out to
  - Classroomsupporttoolbox@la.gov

